NCSX Peer Review Cable Conductor Material Properties

May 6, 2004

Prepared by: Tom Kozub, Steve Jurczynski, and J. H. Chrzanowski

Material Property Test Program

>Purpose:

To evaluate and determine by testing the mechanical properties of the modular coil copper rope conductor.

Test data will be be used to develop the Design Criteria for the modular coil conductor

Specimen Fabrication Part I

Jim Chrzanowski

Specimen Preparation

Specimens were prepared and vacuum impregnated at PPPL.

Four types of test specimens were fabricated

- Single bare conductor (Flexural and compression)
- > 2 x 5 bare bundle (Transverse compression)
- > 4-turn insulated coil (Tensile and Fatigue)
- Full insulated bundle- 40 turn (Bending/ flexural)

Specimen Preparation-Conductor Properties

Conductor

- Compacted copper rope (oxygen-free copper)
- Bare dimensions (0.310 in. x 0.351in. +/- 0.010 in.)
- > 2640 strands of 34 gauge wire- (nom. Dia. 0.0063 in.)

Construction:

- ≻ (44) @ 2.5 in. RHL/ (5) @ 3.5 in. RHL/ (9) @ 5.5 in. LHL
- > (44) @ 2.5 in. LHL/ (5) @ 3.5 in. LHL/ (3) @ 5.5 in. RHL

Cable Manufacturing Preparation:

- Clean: No oil type lubricates used in any of the drawing or forming operations
- Regular (unclean): Normal fabrication process used lubricate during initial processing

Specimen Preparation-Conductor Properties

Properties of Wire:

- Tensile Strength (typical) Soft 35,000 psi
- Yield Strength (typical, 1% offset)- Soft 10,000 psi
- Elongation (Typical,% in 10")- Soft 10-25%
- Percent Copper (Minimum, including silver)- 99.95%
- Electrical Conductivity (IACS-Minimum)- 100%
- Resitivity (Maximum, ohms-circ mil/ft)- 10.371
- ≻ Area (Nom. CMA)- 39.7
- > DC Resistance- 269.8 Ohms/ 1000 ft.
- > Nom. Weight- 0.1201 lbs./1000 ft.

Specimen Preparation

Epoxy System:

- CTD-101K (Well characterized for ITER)
- Product of Composite Technology Dev. Inc.
- 3- Component epoxy system
- Excellent performance at cryogenic temperatures with a long pot life and low viscosity

Cure Cycle

- ➤ 5 hours @ 110 ° C (Cure)
- 16 hours @ 125 ° C (Post cure)

Specimen Preparation

- Single Conductor- Transverse bend, longitudinal compression & shear
 - Conductors were bare with no insulation
 - VPI'd using CTD-101K in straight 40 inch lengths
- 4-Turn Coils- Longitudinal tensile and fatigue
 - Conductors were insulated with (1) ½ lapped layer of 0.004 inch thick S-2 glass
 - Conductor was wound into (2) different length racetrack coils
 - Coils were VPI'd using CTD-101K

Specimen Preparation-Tensile/Fatigue Tests







Specimen Preparation

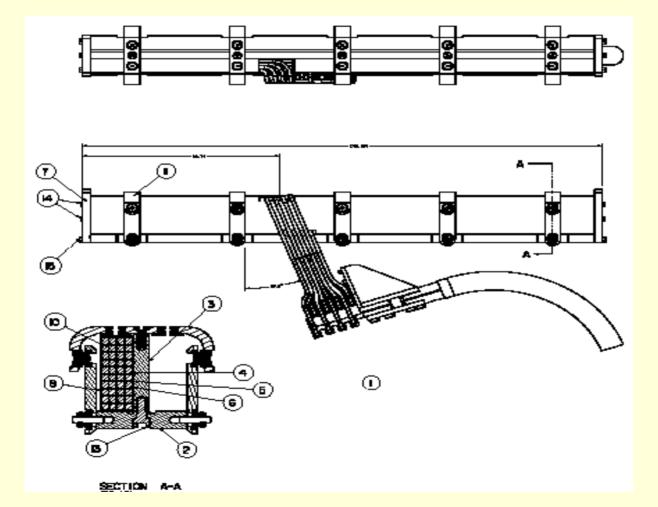
2 x 5 Bundle- Transverse Compression

- Conductors will be bare with no insulation
- Conductors will be VPI'd as a 2 x 5 bundle using CTD-101K (Mold near completion)

Full Bundle- 40 turn (Bending/flexural)

Using Tee mold- construct a full 40-turn bundle with turn and ground wrap insulation as being proposed for modular coils.

Full Bundle Specimen



Material Testing Part II

Tom Kozub

Specimen Load Orientation

Transverse Bending/Shear
Transverse Compression
Longitudinal (Axial) Compression
Longitudinal Tensile
Longitudinal Shear

Material Properties Measured

Modulus
Yield Strength
Ultimate Strength
Fatigue Strength

Material Conditions

> Temperature

➢Room temperature

Liquid nitrogen temperature (77 degrees K)

Conductor

➤Clean copper wire

Lubricated copper wire

General Test Notes

Not all combinations of specimen orientation, properties, configuration, and conditions were performed.

> Only certain specific measurements performed.

Additional measurements need to be performed in future testing.


3- Point Flexural Tests

3-Point Flexure Tests Beyond Yield

Test Description:

- Bare epoxy impregnated conductor specimens were cycled four times below or just to yield.
- Specimens were then cycled to nearly an inch beyond yield.
- > Specimens were tested at room temp.
- Specimens were tested at LN2 temp.

3- Point Flexural Test Fixture with Liquid Nitrogen



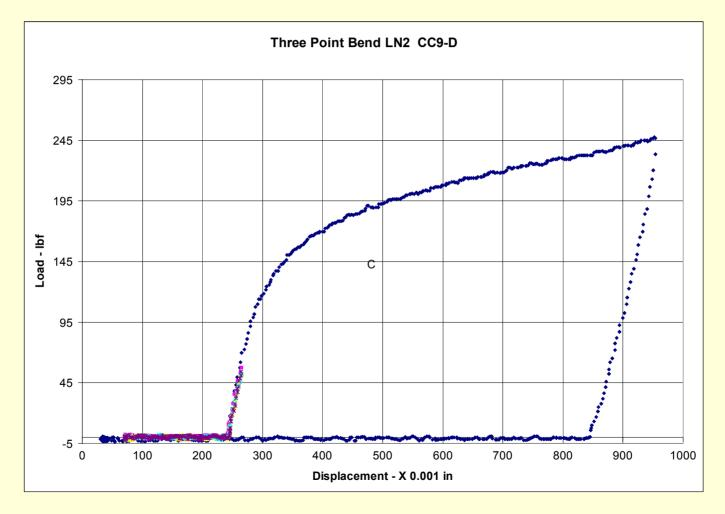
3- Point Flexural Test Specimens



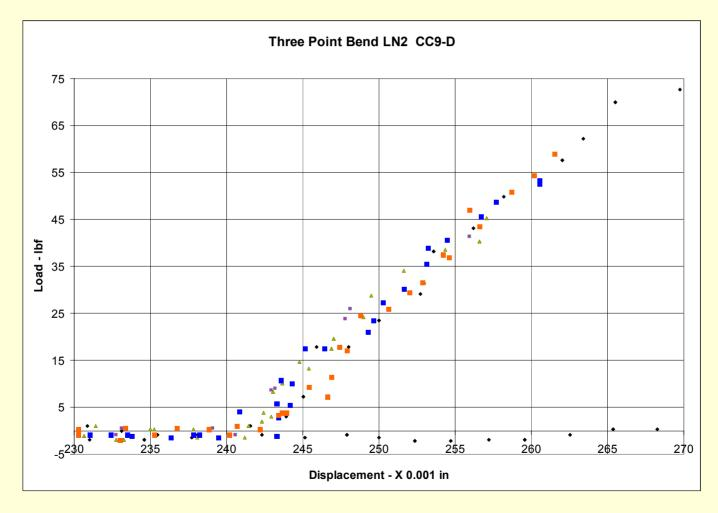
Room Temperature Specimens



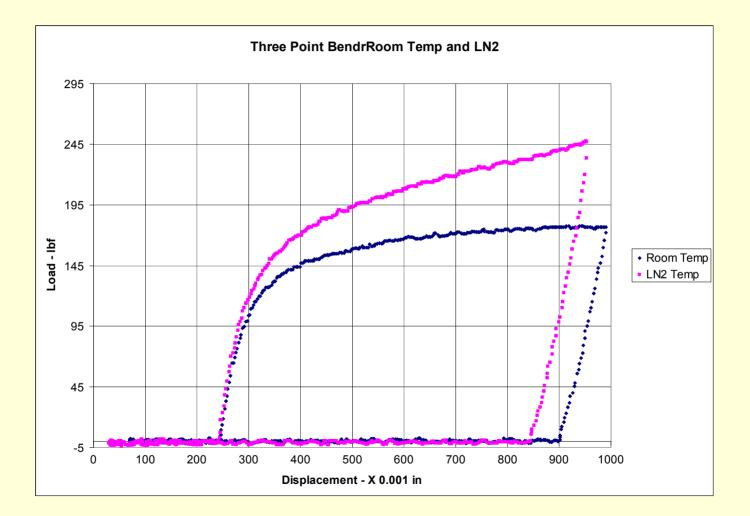
3- Point Flexural Test LN2 Sample Data- 5 Cycles



3- Point Flexural Test Detail of Elastic Region



3- Point Flexural Test Comparison of RT and LN2



Tangent Modulus of Elasticity (ASTM D-790)


Specimen Material	Area Used For Modulus	Specimen Temperature	Modulus Average	Modulus Std Dev
		Deg. C	10E6 psi	10E6 psi
Bare Cu	Full	25.5	9.7	0.81
Bare CU	Full	-196	11.3	0.69
Glass Wrap	Full	25.5	6.3	0.26
Glass Wrap	Full	-196	7.4	0.42
Glass Wrap	Cu Only	25.5	10.6	0.09
Glass Wrap	Cu Only	-196	11.7	0.14

Three Point Bend Flexural Offset Yield Strength (at 1% offset) [See ASTM D790]

Sample Temperature	Number of Samples	Average Flexural Offset Yield Strength	Standard deviation
Deg. C		Ksi	Ksi
25.5	6	36.2	1.2
-196	3	45.2	1.1

Longitudinal Shear Strength Tests

- > Test performed only at room temperature.
- ➤ Tested several length samples: 0.5", 0.25", 0.15"
- > Tested several diameter punches: 0.187",0.125"
- Various aspect ratios tested:
 - If the specimen length is to long with respect to the punch diameter – the material crushes before it shears and ultimately the specimen bursts.



Plug Longitudinal Shear Specimens

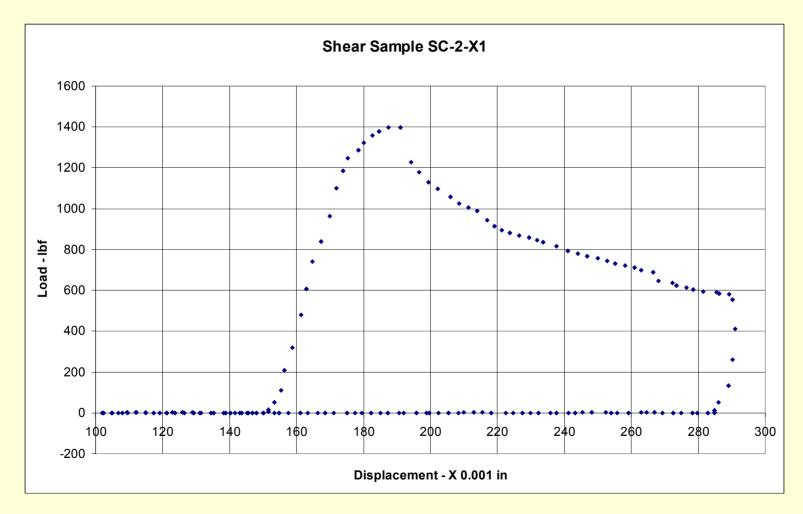
Aspect Ratio Too Large



Correct Aspect Ratio



Longitudinal Shear Load – Displacement Curve



Longitudinal Shear Yield and Ultimate Strength All tested at Room Temperature

Sample	Yield Strength	Ultimate	
	psi	psi	
SC-2-X1	4169	4863	
SC-2-X2	3584	4730	
SC-1-X1	3510	4282	
SC-3-X1	3467	4507	
SC-4-X1	3806	4671	
SC-5-X1	3510	4843	
Average	3674	4649	
Standard Deviation	271	222	

Longitudinal Compressive Tests

Longitudinal Compressive Test Description

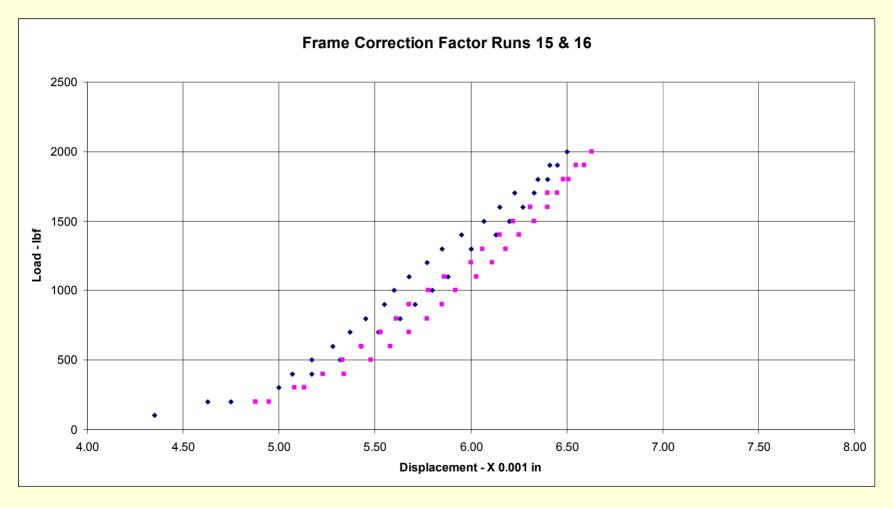
Test Specimen:

- Resin impregnated bare conductor
- Specimen length approximately 1.34"
- Ends ground smooth and parallel

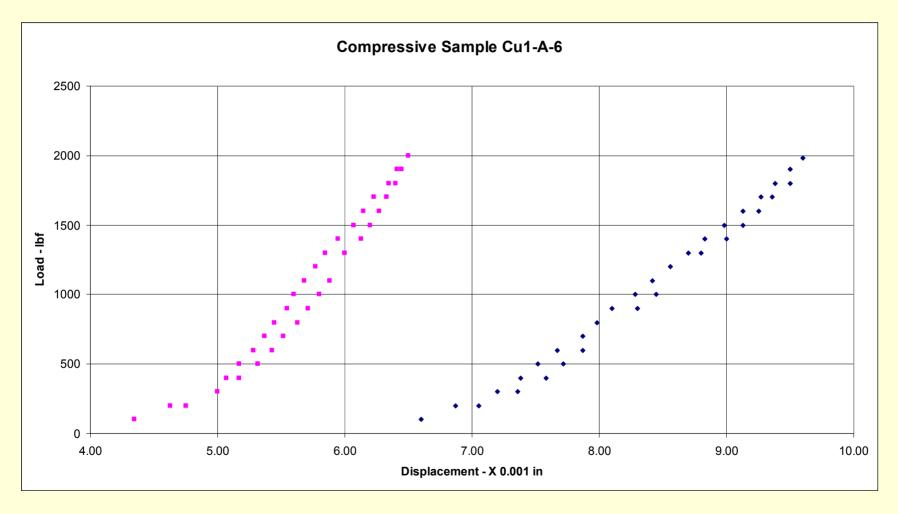
Test Resolution:

- ➤ Load: 1 lbf
- Displacement: <0.0001"</p>
- > Tests were performed at **room temperature**

Longitudinal Compressive Test Frame Deflection Corrections



Longitudinal Compressive Test Copper Specimen Calibration



Longitudinal Compressive Test

Calibration:

- Removing the frame compression from Copper Specimen Data provides a modulus of: 17.9 Msi
- These results are close to the expected copper modulus of about 17.0 Msi.

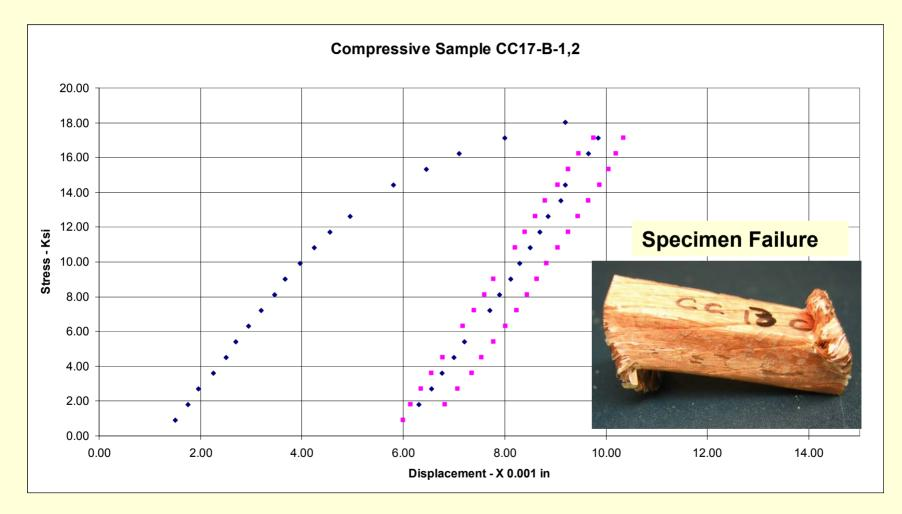
Test Loads

- Specimens were found to yield between 1500 and 2000 lbf load
- ➤ Test cycles were run between near 0 and 2000 lbf.
- Several specimens failed near zero to 2000 lbf, so load range was reduced to 1800 lbf peak.
- Load rate was 7.5 lbf/sec

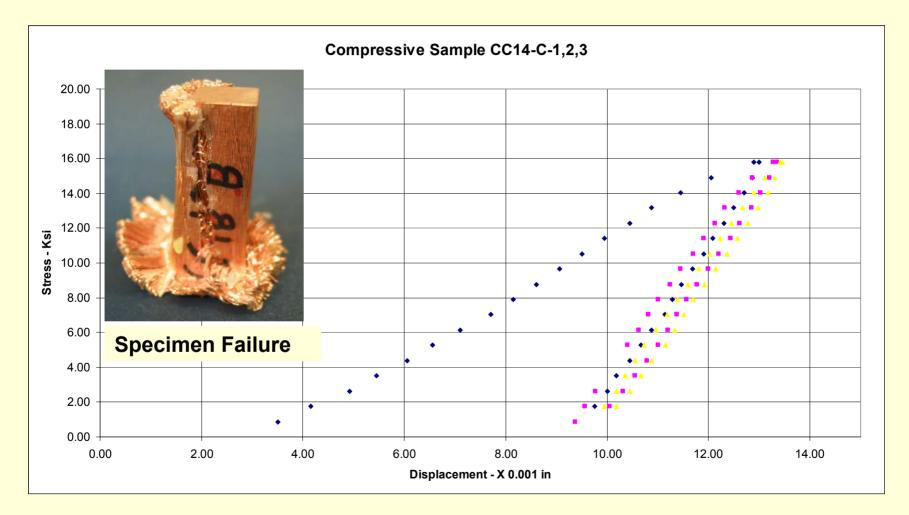
Test Data Results

- Specimens were usually cycled several times, unless failure occurred
- Some specimens had failures.
- Initial curves were of two types
 - >Expected straight then yield
 - >Very soft with out definite yield point

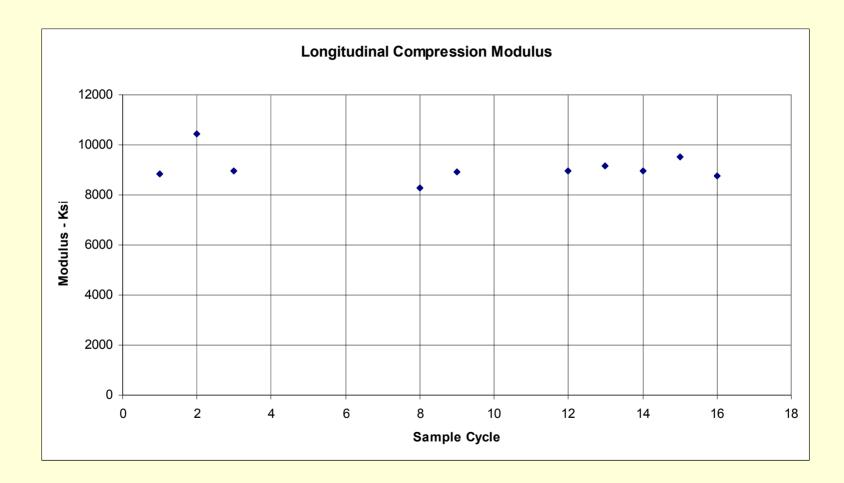
Longitudinal Compressive Test Type 1 Curve



Longitudinal Compressive Test Type 2 Curve



Modulus Data



Transverse Compressive Tests

Transverse Compressive Test Description

Test Specimens

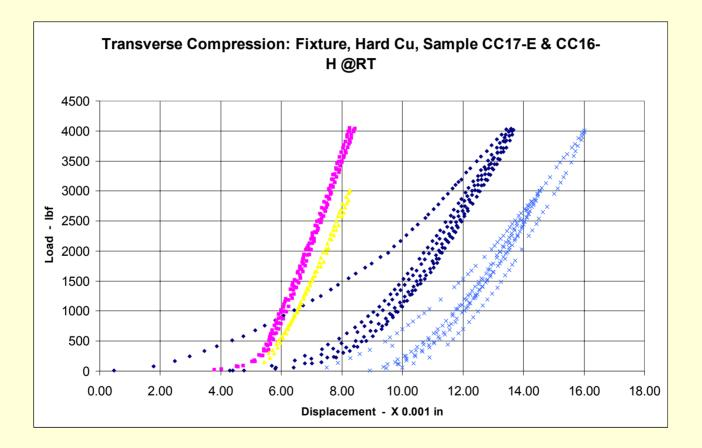
- Resin impregnated bare conductor
- ➢ Specimen area 0.406 to 0.426 sq in
- ➢ Specimen depth about 0.350 in
- Test Resolution:
 - ➤ Load: 1 lbf
 - Displacement: 0.0001 in
 - Tests performed at Room and LN2 temperature
- Ran fixture and hard Copper calibrations at both room and LN2 temperature
- Initial load range from 0 to 3000 lbf, increased to 4000 lbf, still only 10 Ksi max.
- > No specimens were loaded to failure.

Transverse Compression Test Fixture

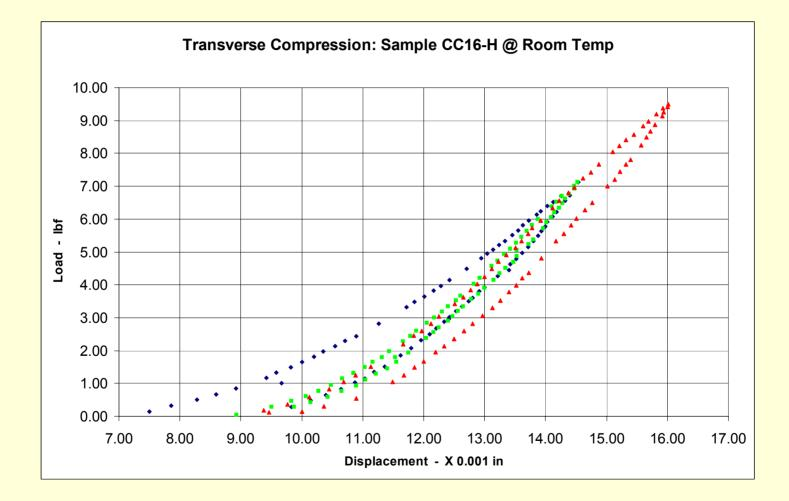




Transverse Compressive Curves



Transverse Compressive Curves

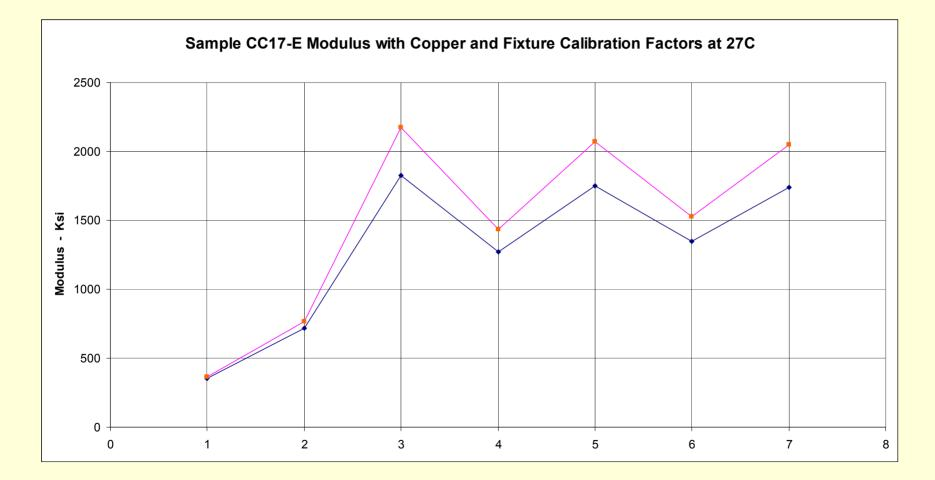


Analysis of Transverse Compressive

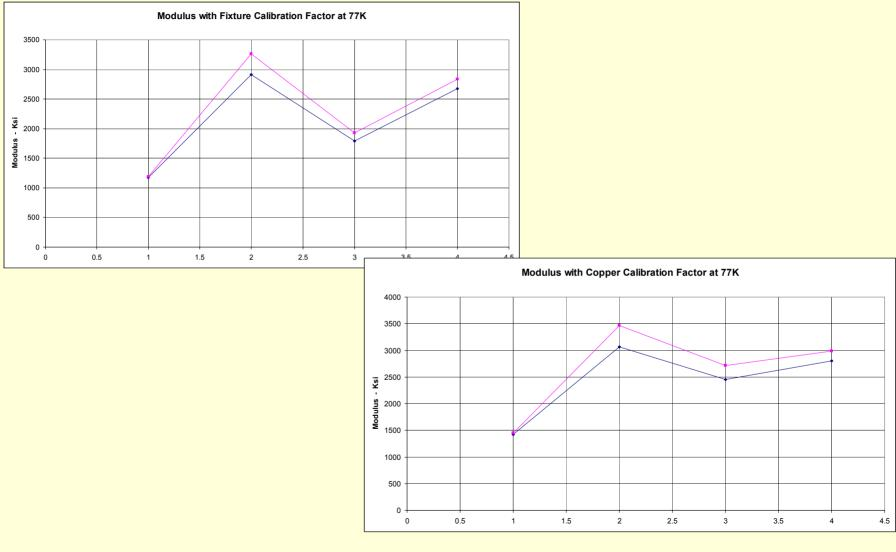
Using fixture correction factor with Copper gives an incorrect modulus of:

- ≻ 6419 and 6289 Ksi at 27 C
- ➤ 4323 and 12650 Ksi at 77 K
- Possible reasons for large error:
 - Copper deflection is less than the test fixture with this geometry
 - Limited load range

Transverse Compressive-Results at Room Temperature



Transverse Compressive-Results at 77 K



Tensile Test of Long Race Track Coil at Room Temp

Tensile Test Parameters

- ➤ 100 Kip MTS System
- Specimen LRT1
- Extensometers:
 - One on each leg
 - ➤ Measurement range: 0 to 1.000 in
 - Measurement resolution: 0.001 in
 - ➤ Gauge length: 12.00 in
- Section area: estimated at 0.444 sq in for each leg

Tensile Test Configuration

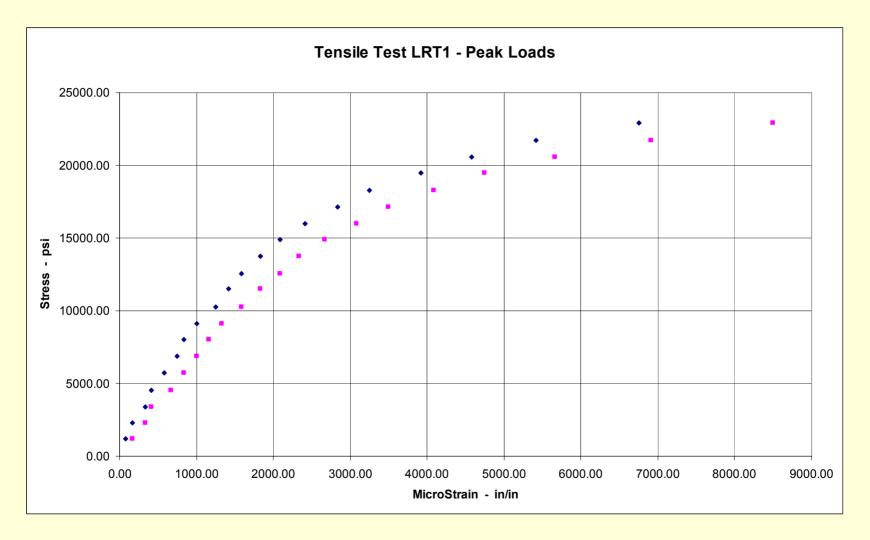




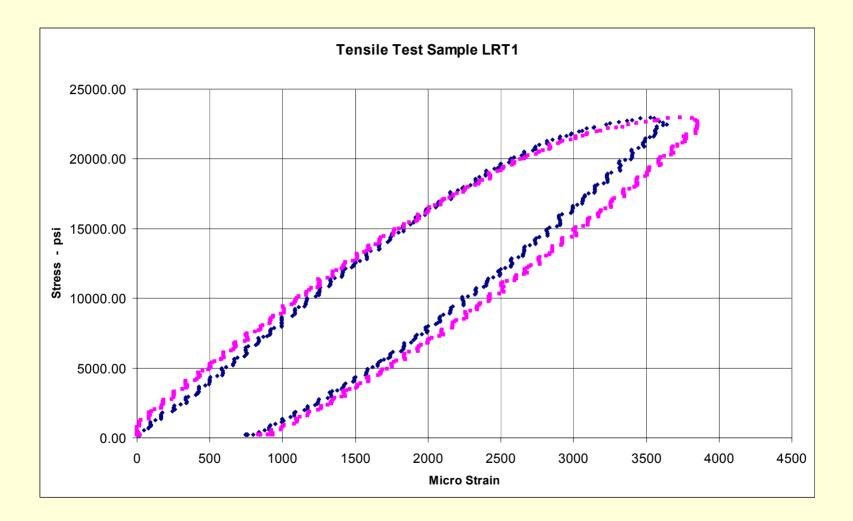
Tensile Test Procedure

- Operated under load control
- Maintained minimum load of about 100 lb
- Ramped load from minimum to peak and back starting with 1000 lb
- Incremented peak load by 1000 lb up to 20000 lb

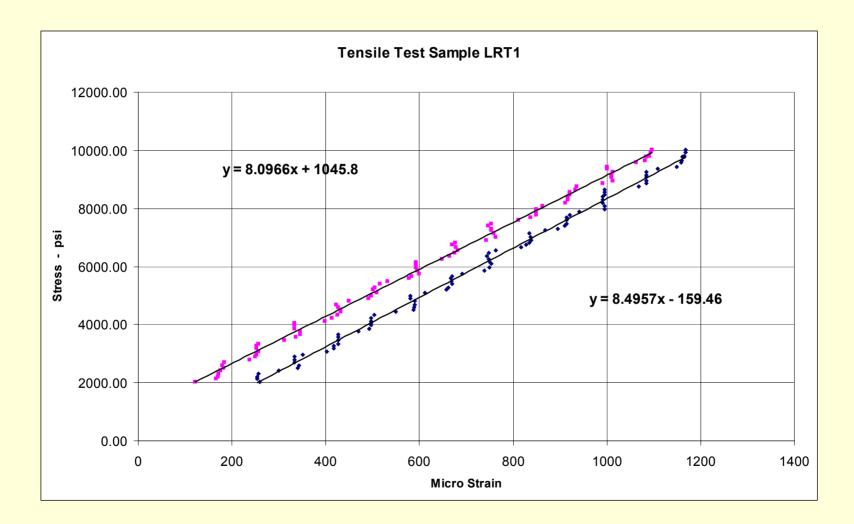
Plot of Peak Values



Stress-Strain Curve for 20000 lb Cycle



Modulus




Test Notes


- Modulus depends on the section area selected for the composite structure.
- After 19000 lb cycle, resistance changed from 0.00344 to 0.00345 ohms

Test Procedure-Cycle Tested Specimen LRT1

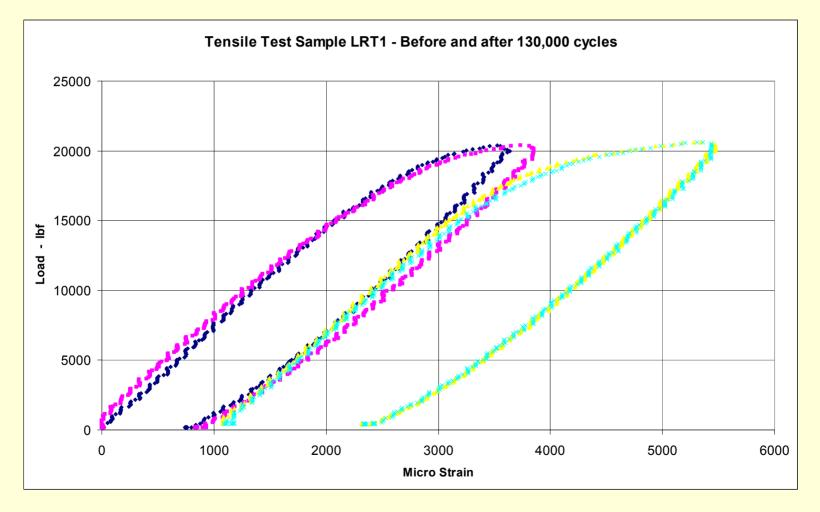
- ➤ Load: 400 to 14000 lbf
- ➢ Rate: 1 Hz
- Starting values:
 - ≻ Leg 1 = 0.056 in
 - ≻ Leg 2 = 0.079 in
 - Resistance = 0.00347 ohm

Resin Rich Area Cracks are Observed on Coil Surface

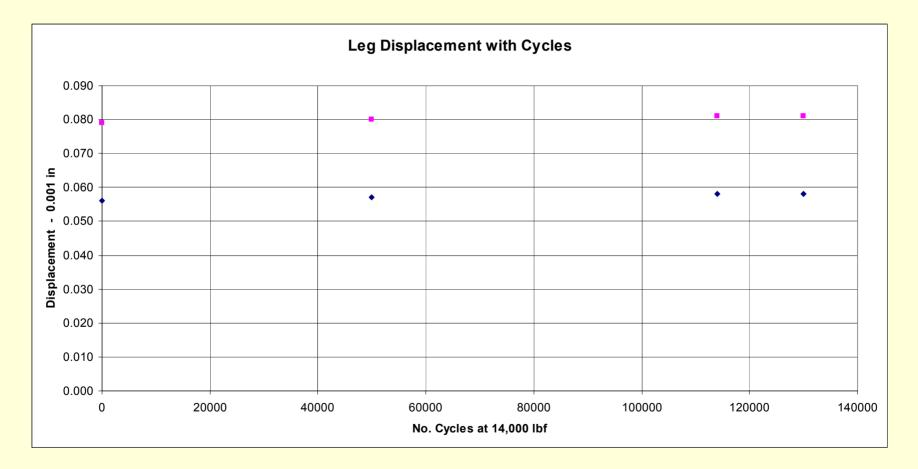




20,000 lb Tensile Cycle – Before and After 130,000 14,000 lb cycles



Minimum Load Displacement of Legs with 14,000 lbf Cycles



Test Results Summary

Test Performed	Result - Ksi
Flexural modulus, bare conductor, at room temp	9700
Flexural modulus, bare conductor, at LN2 temp	11300
Flexural offset yield strength (at 1% offset) at room temp	36
Flexural offset yield strength (at 1% offset) at LN2 temp	45
Longitudinal shear yield strength at room temp	3.7
Longitudinal shear ultimate strength at room temp	4.6
Longitudinal compressive modulus at room temp	9100
Transverse compressive modulus (rough estimate)	TBD
Longitudinal tensile modulus at room temp	8300

Remaining Testing Activities

- Cyclic fatigue testing and Modulus of race-track coil at liquid N2 temperature.
- Transverse compression using a 2X5 bare sample to improve the modulus resolution.
- > Short 3-point bend tests to determine shear properties.
- Compression testing for yield and ultimate strength
- Single conductor tensile testing for modulus, yield and ultimate strength