Customer: ENERGY INDUSTRIES OF OHIO Contact: NANCY HORTON Telephone: 216-496-2314 Fax: 216-328-2001 E-Mail: NKHFlowen@aol.com Part: SE141-114 / MODULAR COIL WINDING FORM TYPE Customer P.O.: S005242-F/Ln:3 Drawing ID: SE141-114 Serial No./Qty: A3 Revision: 7 Reported By: MIKE GRIFFITH Telephone: 317-636-6433 E-Mail: mGriffith@MajorTool.com Fax: 317-634-9420 Problem: PART IS REJECTED PER REQUIREMENTS OF ASTM A903/A903M LEVEL 1. FIVE INDICATIONS WERE FOUND AT TIME OF INSPECTION.

Proposed Disposition:

PROPOSE TO ACCEPT INDICATIONS AS IS.

Number of additional pages: 5 page PT summary

Customer Disposition: [] Use As Is [] Rework [] Repair [] Scrap [] Repla	ce
--	----

Major Tool Implemented By:

Title:

Date:

n:\mtmapps\Mtnonc14.qrp

Major Tool and Machine, Inc. 1458 East 19th Street, Indianapolis, IN 46218-4289 Tel: 317-636-6433 Fax: 317-634-9420

PT Inspection Results of A3 – NC20166

1. .600" linear indication on OD of datum –E- flange located adjacent to E-flange hole 19.




Mike Griffith



2. Cluster of linear indications on E side of casting below VPI groove near T hole 86. The indications are on the inner casting wall and wrap around onto the surface of the 6" radial cutout. The longest indication is along the inner wall and is approximately 2".



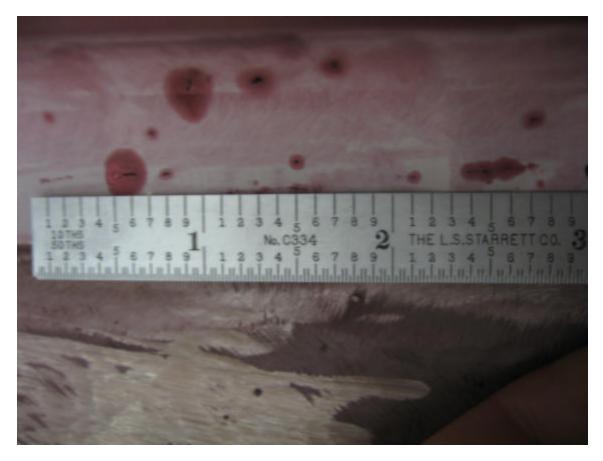


Mike Griffith



3. Cluster of linear indications on the datum –D- side beneath the VPI groove near T hole 80. The indication from 1.1" to 2.7" on the scale appears to be continuous for a total length of 1.6".




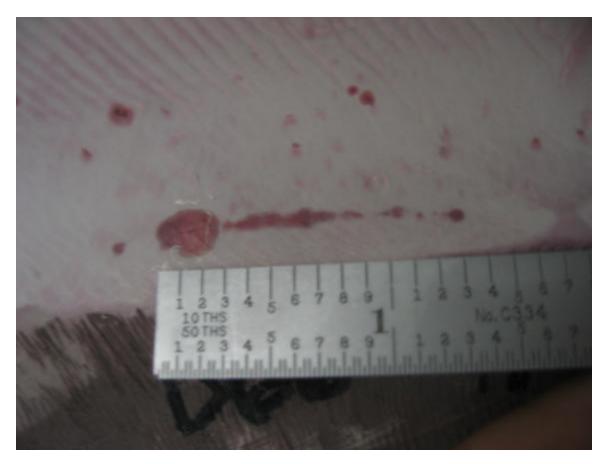


Mike Griffith



4. Linear indication approximately 1.3" located on datum D side of casting below the VPI groove near T hole 66.





Mike Griffith



5. Cluster of linear indications on and around the machined pad on the D side inner wall located near T hole 36. The longest indication appears to be continuous and is over 2".





Mike Griffith

