Major Tool & Machine, Inc. 1458 East 19th Street Indianapolis, IN 46218-4289 Page: 1
MTM N/C: 19455
Date: 03/23/06
User ID: GRIFFITH

Customer: ENERGY Contact: NANCY E-Mail: NKHFlov		OHIO			ne: 216-496-2314 ax: 216-328-2001	
<b>Part: SE141-1</b> 1 Drawing ID: SE141-11	16 / MODULAR CO	OIL WINDING Revision: 8	FORM TYPE	Customer P. Serial No./Q	O.: S005242-F/Ln:4 Oty: C4	
Reported By: MIKE GF E-Mail: mGriffith					ne: 317-636-6433 ax: 317-634-9420	
Problem: PART IS LOCATION		STM A903/A90	3M LEVEL 1.	SEE ATTACHE	D MAP FOR SIZES AND	
Proposed Disposition: PROPOS	E TO USE AS IS.					
Number of addition	nal pages: 15					
<b>Customer Disposition:</b>	X Use As Is	] Rework	[ ] Repair	[ ] Scrap	[ ] Replace	
	n this area were deter				near hole location number that the disposition to use as	

n:\mtmapps\\Mtnonc14.qrp /Open/\WO:65707-4

Major Tool Implemented By:

Title: \_\_\_\_\_ Date: \_\_\_\_\_




PT1 is located on the D side near hole 63. There are several linear indications scattered in this area ranging from .08" to .35" and approximately .002" to .008" wide. One indication is rounded and is approximately .08" in diameter.












PT2 is located on the D side near hole 64. There are two linear indications approx. .15" in length each and approx. .005" wide.







PT3 is located on the D side near hole 83. The indication is .06 - .08 rounded.







PT4 is located on the D side near hole 20. Indication is approximately .125 linear.







PT5 is located on the D side near hole 23. Indication is approx. .100 linear.







PT6 is located on the D side near hole 45. The indication is approx. .25" linear.








PT7 is located on the D side near hole 46. The indication is approx. .300" linear.








PT8 is located on the D side near hole 85. The indication is approx. .175" linear.







PT9 is located on the E side near hole 21. The indication is approx. .200" linear.









PT10 is located on the E side near hole 21. The indication is approx. .200" linear.







PT11 is located on the E side near hole 4. The indication is approx. .100" linear.







PT12 is located on the E side near hole 60. The indication is approx. .120" linear.







Indications on D Flange large wing. There are also several smaller indications scattered around the wing area.



Mike Griffith Page 13 of 15 3/23/2006






These pictures show a string of indications in an area in which we ground for clearance below the VPI groove. The photo on the bottom left is about 6" in length and the one on the right is about 3.5" in length. This appears to be area that was weld upgraded at the MTK.

Indications are located on the D side from hole 44 to 49.







The above indication is a 1.885 diameter hole located at zone C5 of sheet 4. This is the hole that is closest to the intersection point of the flange to leg. The largest indication is approximately .100" x .03".



