
Contact:	NANCY	RGY INDUSTRIES OF OHIO CY HORTON Flowen@aol.com				Telephone: 216-496-2314 Fax: 216-328-2001	
Part: SE141-114 / MODULAR COIL WINI Drawing ID: MCWF TYPE-A XRAY MA Revision				G FORM TYPE Customer P.O.: S005242-F/Ln:1 Serial No./Qty: A1			n:1
Reported By: MIKE GRIFFITH E-Mail: mGriffith@MajorTool.com					Telephone: 317-636-6433 Fax: 317-634-9420		
Problem:	1 linear 1 linear			eparate indicatior	ns:		
Proposed Dispo	RT REJI	ECTS ARE THE SA SE TO USE AS IS.	AME REJECTS A	AS REPORTED (ON THE PT REP	ORT, REJECTIO	ON #7.
Number of additional pages: RT attachment							
Customer Dispo	osition:	[x] Use As Is	[] Rework	[] Repair	[] Scrap	[] Replace	
Accepted By:	reported	efer to NC19891, si in that NCR based viewed and accepted	l on the die penetr	rant inspections.			
Tech. Rep.				RLM			
Major Tool Implemented By:				Ti	tle <u>:</u>		Date:

n:\mtmapps\Mtnonc14.qrp

Major Tool and Machine, Inc. 1458 East 19th Street, Indianapolis, IN 46218-4289 Tel: 317-636-6433 Fax: 317-634-9420



A. 959 Cheater Road Woodlawn, Ohlo 45215

Dete

Customer Representative Signature

Cooperheat-MQS Bignature

MTM Workorder Number:

MCWF Type A RT Map of High Stress Region

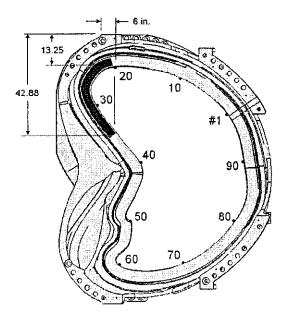
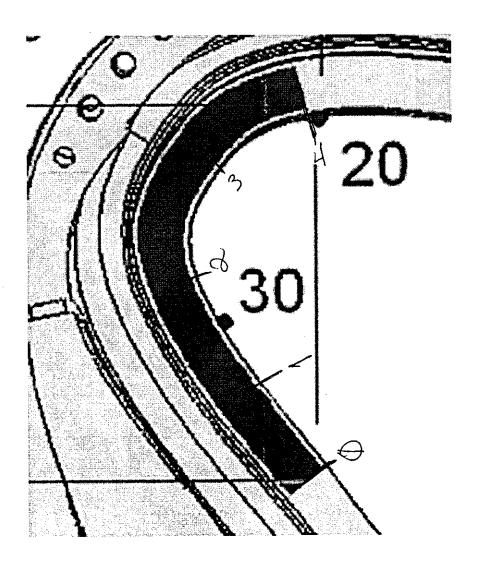


Figure 7-4- High Stress Region Identification for Type-A MCWF



65709/1.0/1/110/818 SE141-114 5/25/06 pese 2 of 2

SE141-114 TYPE A1 NC19916 RT ATTACHMENT

Photo of RT film 2-3



Photo of PT rejection #7 (reference NC19891 attachment)



Mike Griffith



5/26/2006