Major Tool & Machine, Inc.

1458 East 19th Street
MTM N/C: 20166
Indianapolis, IN 46218-4289

Page: 1
Date: 07/24/06
User ID: GRIFFITH

Customer: ENERGY INDUSTRIES OF OHIO

Contact: NANCY HORTON E-Mail: NKHFlowen@aol.com					Telephone: 216-496-2314 Fax: 216-328-2001			
Part: SE141-114 / MODULAR COIL WINDING FORM TYPE Drawing ID: SE141-114 Revision: 7					Customer P.O.: S005242-F/Ln:3 Serial No./Qty: A3			
Reported By: MIKE GRIFFITH E-Mail: mGriffith@MajorTool.com					Telephone: 317-636-6433 Fax: 317-634-9420			
Problem: PART IS REJECTED PER REQUIREMENTS OF ASTM A903/A903M LEVEL 1. FIVE INDICATIONS WERE FOUND AT TIME OF INSPECTION. Proposed Disposition: PROPOSE TO ACCEPT INDICATIONS AS IS.								
Customer Dispo	osition:	[] Use As Is	[] Rework	[] Repair	[] Scrap	[] Replace		

Major Tool Implemented By:

Title:

Date: _____

Project Disposition: Accept As Is				
Approva	ls:			
	Procurement Technical Representative			
	Responsible Line Manager:			

Nonconformance Report: NC20166 A-3 PT Indications

1. .600" linear indication on OD of datum –E- flange located adjacent to E-flange hole 19.








2. Cluster of linear indications on E side of casting below VPI groove near T hole 86. The indications are on the inner casting wall and wrap around onto the surface of the 6" radial cutout. The longest indication is along the inner wall and is approximately 2".





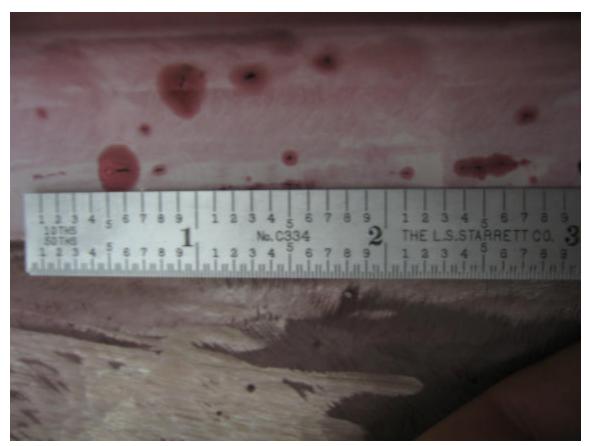


Tool & Machine, Inc.

3. Cluster of linear indications on the datum –D- side beneath the VPI groove near T hole 80. The indication from 1.1" to 2.7" on the scale appears to be continuous for a total length of 1.6".






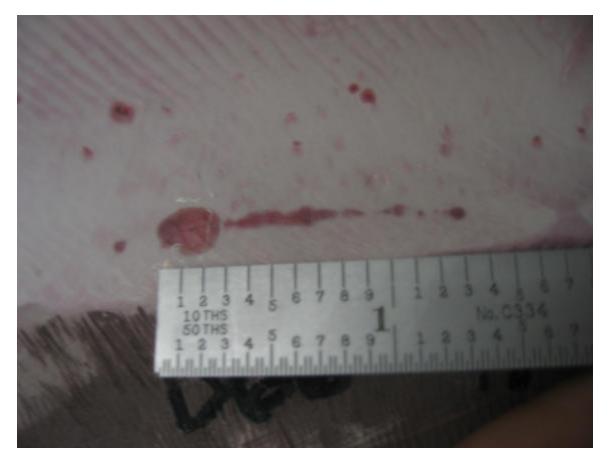


Tool & Machine, Inc.

4. Linear indication approximately 1.3" located on datum D side of casting below the VPI groove near T hole 66.







5. Cluster of linear indications on and around the machined pad on the D side inner wall located near T hole 36. The longest indication appears to be continuous and is over 2".





