

Purchase Order Number: S-04344-F

Part Number: SE121

Part Name:

NSCX Vacuum Vessel Prototype

MTM Work Order Number: 64880/1.0





# **Electronic Data Package Instructions**



Open the data package file using Adobe Reader

Adobe® Reader® 6.0 or higher is free software that lets you view and print Adobe Portable Document Format (PDF) files on a variety of hardware and operating system platforms

This format is used to deliver our customers the easiest way of searching through the data package.

With the data package file open select Window \_ Bookmarks (F5) This opens a box that will show the categories within the data package.

Click on a bookmark and that page will appear in the window.

# **BookMark Tittles**

**Cover Sheet** – Top page in the file

**Instruction Page** – The current page in the window

**Table of Contents** – Detailed listing of all the documents within the data package file. Sorted by part numbers.

**QAP Documents** – Quality Assurance Documentation fulfilling and the requirements of the order.

**Certificate of Conformance** – All C of Cs and Material Certs in the order they appear in the table of contents.

**IDCs** – The MTM Inspection Data Checklist – Documentation of all critical dimensions. **NDTs** – Non Destructive Test certification documentation

# **Browsing**

If you've selected a category like Certificate of Conformance the first C of C will pop up in the window then to browse through all the C of Cs just page down.

# Searching

Click the binoculars icon or go to Edit Find, enter what you're looking for and select find.

Example: To Find a specific Material Cert

Within the table of contents Material Certs and C of Cs will show a .TIF file which is the scanned documentation. Click the binoculars and enter the file name and select find. The search will first find the name in the table of contents, select find again and the document will appear in the window.

For IDCs enter

"ITEM:" a space, then the number your searching for (Item numbers are in the left column within the Table of Contents)

For NDTs enter

the number your searching for (do not enter the "#" sign)



# Table of Contents Quality Assurance Documents For Workorder: 64880/1.0

Page: 1 Date: 04/15/04 User ID: DURHAM

Customer: 8780 - PRINCETON PLASMA PHYSICS LAB Customer P.O.: S-04344-F

**Customer Part ID: SE121 - NSCX Vacuum Vessel Prototype** 

Item#				Document Description / Material Description / File Name / Heat Lot
1				CERTIFICATE OF CONFORMANCE
ASTM 1	B 705 I	MECI	I. TE	ST PIECE
Item#	Sub	Op	Pc	Document Description / Material Description / File Name / Heat Lot
2	33	40		Nondestructive Visual Test Certification #8517 - VISUAL
BASE F	PLATE	E - BA	SE P	LATE
Item#	Sub	Op	Pc	Document Description / Material Description / File Name / Heat Lot
3	59	10	10	Material Certification: TRACE ID: 77337 / 304L_8 - PLATE,SST .75" THK - MC088566.TIF / 896084
DATUN	A TAR	GET	- PVV	VS FIXED DATUM TARGET
Item#	Sub	Op	Pc	Document Description / Material Description / File Name / Heat Lot
4	38	10	10	Material Certification: / INCONEL 625_233 - BAR,ROUND,NICKEL ALLOY .438" DIA - MC095770.TIF / 885B
F10000	000NC	24 - FI	LANG	GE, CONFLAT, NON-ROTATE, 10.00"
Item#	Sub	Op		Document Description / Material Description / File Name / Heat Lot
5	20	10	10	Material Certification: /F10000000NC4 - FLANGE, CONFLAT, NON-ROTATE, 10.00" - mc094399.pdf / OV104&0V105
F10000	800NC	'4 - FI	LANG	GE, CONFLAT, NON-ROTATE, 10.00"
Item#	Sub	Op	Pc	Document Description / Material Description / File Name / Heat Lot
6	52	10	10	Material Certification: TRACE ID: 96751 / F10000800NC4 - FLANGE, CONFLAT, NON-ROTATE, 10.00" - MC096585.TIF / N / A FROM VENDOR
FB1000	C12S	- BOL	TAN	ND NUT KIT, 12 PT, SILVER PLATED
Item#	Sub	Op	Pc	Document Description / Material Description / File Name / Heat Lot
7	20	10	40	$Material\ Certification:\ TRACE\ ID:\ 93143\ /\ FB1000C12S\ -\ BOLT\ AND\ NUT\ KIT,\ 12\ PT,\ SILVER\ PLATED\ -\ MC094404.PDF\ /\ C\ OF\ C$
FG1000	CI - G	SASK	ет к	IT (10/PK), COPPER, FOR 10" CFF
Item#	Sub	Op	Pc	Document Description / Material Description / File Name / Heat Lot
8	20	10	20	Material Certification: TRACE ID: 93141 / FG1000CI - GASKET KIT (10/PK), COPPER, FOR 10" CFF - Same as Item #7 / C OF C
FG1000	VII - (	GASK	ET. Y	VITON, FOR 10" CFF
				Document Description / Material Description / File Name / Heat Lot
9	20	10	30	Material Certification: TRACE ID: 93142 / FG1000VU - GASKET, VITON, FOR 10" CFF - Same as Item #7 / C OF C
GC0275	5S - G	ASKE	T CL	IP KIT (10/PK), FOR 10" CFF
Item#	Sub	Op	Pc	Document Description / Material Description / File Name / Heat Lot
10	20	10	50	$Material\ Certification:\ TRACE\ ID:\ 93144\ /\ GC0275S\ -\ GASKET\ CLIP\ KIT\ (10/PK),\ FOR\ 10"\ CFF\ -\ Same\ as\ Item\ \#7\ /\ C\ OF\ C$
NAMEI	PLATI	Ξ		
Item#	Sub	Op	<u>Pc</u>	Document Description / Material Description / File Name / Heat Lot
11	31	10	10	Material Certification: TRACE ID: 92220 / INCONEL 625_660 - SHEET,NICKEL ALLOY .125" THK - MC093762.TIF / 2650 3 6874
DIVICA	TABATE	DI 47	110	

PVVS NAMEPLATE



# CERTIFICATE OF CONFORMANCE

Page: 1
Date: 04/15/04
User ID: DURHAM

TO: PRINCETON PLASMA PHYSICS LAB DATE: 04/15/2004

ATTENTION: Receiving Department	
Seller certifies that:	
Part Number: SE121	Purchase Order: S-04344-F
Part Name: NSCX Vacuum Vessel Prototype	Workorder: 64880/1.0
Part Serial Number:	Quantity: 1
These materials and/or parts were produced in conformal and/or Customer specifications referred in, or furnished.	¥ AA
2. The materials and/or parts furnished under the above Po	urchase Order were produced:
[ ] From materials furnished by Customer for the prod	uction of such parts.
[X] From materials for which the seller has available for or other evidence of conformance to applicable spec	
3. All processes required in the production of these part and by a facility or personnel approved or certified by the S certification is required by contract.	
MANUFACTURED PER CUSTOMER REQUIREMENT CLEANED PER SPECIFICATION # PP475	TS .
Signature: Title:	Date:

Original: QA Folder Copy: Customer Data Package



# **Nondestructive Test** Certification for Visual Inspection Quality Assurance Documentation for Part ID: ASTM B 705 MECH, TEST PIECE - Item002

1458 E. 19th Street, Indianapolis, In 46218 TEL:(317)636-6433 FAX:(317)634-9420

Date of Inspection:0	4/12/2004	Type of	Material:		NDT#:8517								
Stage of Inspection: [ ] Incoming Inspection [x] In-Process Inspection [ ] After Repair [ ] Final Inspection	[ ] Bar Stock [	s: ] Casting ] Plate ] Other	Surface Condit [ ] Machined [x] Rough [ ] Other	ion:	Test Being Run to:  [x] Router Instructions  [ ] Drawing  [ ] Test Plan  [ ] Technique Card	Heat Treated: [ ] Yes [x] No							
MTM Job Number; Resource ID:	Information: 64860/1.0 -Sub:33 -Op: 805-INPROCESS INSPI ASTM B 705 MECH. TE S-04344-F	ECTION -	Test Results: Quantity Inspected: 1 Quantity Accepted: 1 Quantity Rejected: 0  Run Hours: 0.0										
Customer Inspection Plan: Test Step: Revision: Material Test Number:			Inspection Criteria: Customer Specification: ASTM B705 MTM Spec Number: Acceptance Standard:										
Inspection Magnification Used: Light Source Used:	n Methods Used:												
Pre-Weld Inspection  Base Material Certs Filler Material Certs PQR/WPS WPC Joint Preparation Fit-up Pre-Weld Cleaning Equip Condition/Calibr	s: [] [] [x]  S: [] [] [x]  D: [] [] [x]  p: [] [] [x]  p: [] [] [x]	Prehea Proper Fill Shielding Welder Con	ess Inspection  tt/Interpass Temp: er Material/Flux: [] g Gas/Back Purge: nforming to WPS: Root Pass: Fill Pass: Cover Pass: [] terpass Cleaning: [] Distortion of Part:	Rej N/A  [] [x]	Post-Weld Inspection Welds Properly Completed: Weld Surfaces: Weld Dimensions: Weld Contours: Post-Weld Cleaning: Distortion of Part:	F1 F1 F-1							
			Inspection Requiremen	ts:									
100 % of all acces	sible surfaces [ ] Joi	nt Preps	[ ] Root Pass	[ ] Back Goug	ge []Cover Pass	[ ] Other							
Notes:													
This is to certify that the pieceshown.	es specified have been	inspected in	accordance with the sp	ecifications									
Inspector:			Date: 04/09/	/2004									
Reviewed By:	363-C.MANIFOLD		Date: 04/08	/2004									
Reviewed By Customer:	8780-PRINCETON	PLASMA	PHY Date:										

JS 0291 500



500 Green Street

Ship rite ( Mashington, PA 15301 TO 1866 MIST WILLDY LAMSING MI

CERTIFIED MATERIAL TEST REPORT

OUR ORDER NO. YOUR ORDER NO.

MERC-12990 3977907

21/200-00 MODE COST 03 57.12002

MEMO NO. DATE

1.93

SALESMAN NO.

48915

ALPO STOEL CORP ALBO STEEL DIV T 0 BOX 907

JACKSON MI

49204

AUTHORIZED SIGNATURE

THE ALRO GROUP THE ALRO GROUP ALC 304/304L SYAPRLESS HRAP ASTM 7/240-00 ASME S6-240-01 AMS 55116 (304L) AMS 55136 (304) () RTØ3589889 @RT03589888 CMAIVE CLM) Heat សារាជាជ្រ Lab No. Size Weacht 896914**6** 896914**6** .2500 x 96.0000 x 240.0000 70012 A 107830 1785 From slag 06200 71989 h 102149 -2500 x 96.0000 x 252.0000 1875 From slip 02155 8922010 THE ALRO GROUP 20615 A 107942 .2500 x 96.0000 x 252.0000 1975 From \$1ip 02128 1. -89720±**(ñ** 20625 A 107942 .2500 x 96.0000 x 252.0000 1875 From slip 07128 1 897201 107942 .2500 x 96.0000 > 250.0000 1860 From slip 07128 706**26 A** ł. 827202**6** 3609 From slip 05346 3 RT03589887 108030 .5000 x 96.0000 x 250.0000 20076 A 1. 897202**0** 200**77** A 108030 .5000 x 96.0000 x 256.0000 1. 3696 From slip 06346 20080 A 108030 .5000 x 94-0000 v 252,0000 3638 From slip 06346 3. 097476 (4) 20092 百 108123 1:0000 x 96:0000 : 242:0000 1, 6891 From slap 0816. Heat 100 0. MN 5  $_{\rm SJ}$ IMCB MO 00 $\{0\}$ N 895914 .019 1.80 .032 .0006 . 34 8.08 18.28 .50 ×17 . 40 × 008 897201 7.020 1.83 .0009 . 40 8,07 18,18 +43 .18 .34 ×097 , A) () 897202 .019 1.92° .03 .0006 .69 8:13 13:59 .62 .13 .073 MRTØ3589886 992426 .025 i.82 .032 .0005 +29 8:11 1C:15 \$ BB . 15 ,39 .085 in. .0

1.64. Nr.		Yield	Tensile	9	Red. ∪?				Grain	
1.03.	Nr. 107830	Gauge ,2590	Strength 42.6 RSI	Strength 82:0 KSI	Elong 60×0	Λοθα 26. <b>0</b>	Hardness 895	Pend OK	Orrosion OK	Sind
	147149	.2500	45.0 KSI	92.0 851	57.0	75.0	<b>B</b> 05	ÚE	Ж	
	3 ( 794)	.2500	Hatta KSI	89.0 KCT	58.0	<b>6</b> 6.0	6335	эк	OF.	
	108030	.5000	46.0 KS)	90 5 KC i	57.0	71.0	BIN162	0K	<b>0</b> K	
	109523	6000,1 4000	45.8 KSI 1 CONTINUE UN	8 <b>6.</b> 5 ESI FAGE 7	49.0	80.0	BUNIA		эк	

Read Grallez





Allegheny Ludium

An Allegheny Technologies Company

500 Green Street
Washington, PA 15301
To 1800 WEST DILLOW
LANSING htt

40915

ALCO STEEL CORP ALKO TRUEL BIV P O BOX 927 JACKYON MI

49203

CERTIFIED MATERIAL TEST REPORT

SALESMAN NO.

M. O'Gannor

AUTHORIZED SIGNATURE

MATERIAL WAS NOT WELD REPAIRED

PAGE 2 FINAL PAGE

JS 0291 500

0

Allegheny Ludlum 7 An Allegheny Technologies Company

CERTIFIED MATERIAL **TEST REPORT** 

OUR ORDER NO. YOUR ORDER NO.

LF1640831 3879627

214449-00 DUAL CERT

12/13/2001

DATE SALESMAN NO.

MEMO NO.

582

Washington, PA 15301 Ship ALRO LANSING 2 To 1800 WEST WILLOW LANSING MI

500 Green Street

ALRO STEEL CORP ALRO STEEL DIV P 0 BOX 927 JACKSON MI

49204

AUTHORIZED SIGNATURE

ALC 304/304L STAINLESS HRAP ASME SA-240-01 ASTM A240-00 AMS 5511G (304L) AMS 5513G (304) (WAIVE CLM)

48915

Heat 896479 896479 896479 896479 896856 896856	Slip 50100 / 50100 / 50100 l 50103 / 50103 l	ትሉ ሳB BA BB ሳ	.ot No 106072 106072 106072 106072 106029	.3750 × .3750 × .3750 × .3750 × .6250 ×	96.0 96.0 96.0 96.0	0000 × 0000 × 0000 × 0000 ×	242.000 260.000 242.000 260.000 276.000 266.000	0 1 0 1 0 1 0 1	Weight 2660 2858 2660 2858 4935 4756		Rech 67911 MB05/03/02
Heat 896479 896856	0 .022 .022	MN 1.90 1.84		\$ .0011 .0007 Yield		NI 8.12 8.09	CR 18.36 18.26	MO .56 .41 ed. of	CO .14 .22	ĊU •40 •33	N .097 .091

Lot No 106072	Gauge .3750	Yield Strength 47.7 KSI	Tensile Strength 87.5 KSI	Elong 58.0	Red. of Area 77.0	Hardness BHN170	Bend OK	Corrosion OK	Grain Size
106029	.6250	45.9 KSI	91.5 KSI	56.0	79.0	BHN159	<b>ОК</b>	OK	

MATERIAL WAS NOT WELD REPAIRED



RTØ3526751



0



Washington, PA 15301

Ship ALRO LANSING 2 TO 1800 WEST WILLOW LANSING MI

CERTIFIED MATERIAL TEST REPORT

ALRO STEEL CORP ALRO STEEL DIV P 0 80X 927 JACKSON MI

4920<u>4</u>

OUR ORDER NOMITE 649 400

YOUR ORDER NO. 3949569

216420-00 DUAL CERT MEMO NO. 02/08/2002

DATE

582 SALEBMAN NO.

AUTHORIZED SIGNATURE

AMS 55116 (3041) AMS 55136 (304) ASTM A240-00 ASME SA-240-01 ALC 304/304L STAINLESS (WAIVE CLM)

48915

(WAIVE CL) Heat 895757	Slip 70580 A	Lot No 10392 10530			260.0000 254.0000	Fcs 1 1	Weight 5566 Fr 5438 Fr	rom sli rom sli		Reelalo Parl
896084 Heat 895757	70912 A C .027 .017	<del>-</del>	P	SI NI .47 8.11 .33 8.04	CR 18.22	₩8 ,54 ,49	.15 .11	CU .48 .35	N .077 .088	Peed balor MBOS balor Grain
896084	****	## * * * * * * * * * * * * * * * * * *	Yield	7ensile	Red Elong	d. of Area	Hardness	Bend	Corrosion	

Strength Elong DК Strength BHR159 79.0 Gauge 59.0 88.0 KSI Lot No 48.1 KSI .7500 103926 OK. BHN163 . 82.0 0.00 86.0 KSI 38.9 KSI .7500 105302

MATERIAL WAS NOT WELD REPAIRED





PAGE 1 FINAL PAGE

# Producers of Standar Steel. Priodel Olloys and Titanium THORNDALE, PA. 19972

DATE: 10-JAN-2002

THORNDALE PA. 19372 TEST CERTIFICATE GOC: 30005

****	<b>ς</b> Ω	יים רו.ד	n:	***	*				***	* SHIP TO	): ****	
***	30	- C	٠.						VARI	AN VACUUM HARTWELL	PRODUC	rs
WART	AN '	VACII	ILIM	PRO	DUCT	s			121	GE DOOR	N REAR	YARD
121 LEXI	HAR	TWEL	L,	avei	NUE				LEXI	NGTON MA	02173	
									CUST	OMER MARI	<b>\</b> #	
CUST	OME	R OR	DE	R #						TOTAL COMMON		
KANB	AN	STOC	K			. + + + + + * * *	*****	****	*****	*****	*****	*****
***** 304L	***	***	**	RR.	нот	ROLLED,	ANNEALI	ED, DESC	CALED		መፈ አለዩበ	agh.
304L 100	s s	3040	3:	PL	ATE,	ASTM A24	10-00,	GENERAL	REQUIRE	MENTS AS	*******	*****
****	***	***	**	***	****	******	****	*****	*****	*****		******
									7197 <b>4</b> 2/Z1	000601	PORT	19792
ITEM 16		1.1	125	DE X	SCRII 10.	02 DIAME	ETER	0,2012			PA 216	19942 10601 10gen 102
											6	osear
	Qty	He	eat	:-S1	ab	Test	Yi	eld2%	Tensile	Elong-	2in /	7
						Dir	P	SI	PSI	8	1/16	102
320	32	NV10	14-	-4F		TT	38	683	82478	61.60	1//9/	,
320	18	0V10	05-	-6A		TT	40	758	82504	01.00	·	
						Rock						
				4.5		B 86						
				-4F -6A		85						
		OAT	75	Ų.								
							. TAÜT	P ANAT.V	STS ***	*****	*****	**************************************
****	***	***	**:	***	***	******** MN	ם א היאה			CR	NI	N
HEAT:				C	n	1.83	.028	.001		18.13	9.08	.061 .060
0V104 0V105				.02		1.93	.028	.001	.58	18.04	9.03	.000
OATOS					. –							
						i ·			•			
						•			•			
			1	m)	ı		90T 1.5	. 2003		п	f sklde	-
			- \				901 1	3.1 02		Leave.	d' parent	.,
				برادا	103					Sugar	ıs. Halde	พอน
			,	: - 14	,	•	2054	(8)	•	Qual:	ty Assist	ant
							0.00			Susar Qual: G. O.	Carlson,	Inc.
							1	V ~ 1				
I H THI	ERE S C	BY C	ER RA	TIFY TIOI	Y THE	ABOVE F	GURES	ARE COR	RECT AS	CONTAINE	, TH VEC	v
						משם חשם	P RM HR	THIS	DAY	OF		·
SWO	RN	TO A	MD	201	דאטכני	DEC DEC						PAGE # 1

}

\*\*
VARIAN

Date: 02/24/2004

# CERTIFICATE OF CONFORMANCE

I hereby certify that the products provided to MAJOR TOOL MACHI

on Purchase Order P04-00866

Varian Sales Order 318942246

have been manufactured in accordance with all applicable Varian drawings and Varian specifications.

 ITEM
 QTY
 PART NO.
 DESCRIPTION

 001
 1
 F10000800NC4
 FLANGE,CF,10.00" X

 8.00",NR,30
 1
 F10000800NC4
 FLANGE,CF,10.00" X

Varian Vacuum Technologies

Michael R. Blanchette

Quality Assurance Engineer

FON 2.4 2X4

83267 Line 1, B.J.

COC28TD.DOC = 07/G1/2002

3-1-04 Kkn on



Varian Vacuum Technologies 121 Hartwell Avenue Lexington, MA 02421-3133 USA

Phone: 781.861.7200 Fax: 781.860.5437

http://www.varianinc.com

10 October 2003

# **CERTIFICATE OF CONFORMANCE**

I hereby certify that the products provided to Major Tool & Machine Inc. on PO# P03-02043 and Varian SO# 318664333 have been manufactured in accordance with all applicable Varian drawings and Varian specifications.

<u>ITEM</u>	<u>OTY</u>	PART NO.	DESCRIPTION
001		F10000000NC4	Flange, Conflat, 10.00" x 0.00", Non-rotatable, 304 SST Raw Material# Z1000601 Report# 30005 Heat# 0V104 & 0V105
002	1	FG1000CI	Gasket, Oxygen Free Copper, for 10.0" CFF, 10/pk
003	1	FG1000VU	Gasket, Dupont Viton, for 10.0", 1/Pk
004	1	FB1000C12S	Bolt Set, 12Pt, 304 SST, Silver plated, for 10"
005	1	GC0275S	Gasket Clip, Spring Steeel, Nickel Plated, 10/Pk

Varian Vacuum Technologies

Tim Clough

Quality Assurance Engineer

80548 CINLS 2- S

	CE	ERTIFICA	TION OF	TESTS • I	RAPPOR	T D'ESSAIS	CERTII	IE • WERI	SZEUGI	(IS					F	LE COPY	7					
Invoice No No. De Facture Rechnongs Mr 391282001-0	Date : Date De ( Beste	Reteret Commande Hentum 14/03		Customer R Reference Kundenbest P03-03	teference : Client td Maten		Ra Ra Za	port No. ppert No again Nr 10822079		Pages of Page de Anzahl de	Pages r Selton	1 '	<u>HAYNES</u>				Haynes International 1020 West Park Avenue					
				105-05	302				İ	1 O	14	4 International PO Box 9013 Kokomo, Indiana, 46902										
eld Te + Citent + E			· OTTO	E DIG		Ship To Desi		· · · · · · · · · · · · · · · · · · ·						Freduct De	scription » Des	cription Produ	ii - Material Beshre	bung				
MAJOR T		MAD M	AUMIN	E INC				L AND MACHINE INC   0.125 (0.12/0.13) x 36 x 120														
458 E 19						1458 E																
NDIANA						INDIA					HAYNES(R) 625 ALLOY SHEET -											
N 46218	USA	<b>.</b>	,			IN 462	18 (	JSA				NADCAP CERTIFICATE NUMBER 0089 S400E,S1000E, EN 10204 3.1.B										
AMS 5599 Rev F ASTM-B-443 Rev 99 N06625 1  Heat Number								Qu	usority Orde antie Comma Bertellemeng	nie	Quantity Shipped Quantitie Expedite Listermenge 1 PC											
Heat Number									<del>.</del>	_												
Numero Do Canlee Chargo Nr	Al	В	С	Co+Ta	Co	Cr	Cu	Chemical Fe	Analysis •	Analyse Chi:	mique + Chem Ni	<u>ilsehe A</u> n: D	llyse S	Si	Tí							
	0.16	<del>                                     </del>	0.030	3.63	0.23	21.79	<del> </del>	4.71	0.28	8.86		0.008	0.002	0.11	0,26	<del>                                     </del>	<del> </del>		—			
2650 3 6874 ertified By • 0	3.580	Ta <0.050	Zr Zr	Bi	Sc	La	Conclus	Pb	Mg	Y	Ag	N	Ca	Al+Ti	Ni+Co							
Paul	upervisor/	Technician	Yu	مر					08.12753				The property of the control of the c	뷠	○ □ AUG 2	[\V] 7 2003		. 2				
28.0	_		THE DATA COM	TAINED BEREIN WEI	LEOSTAINED FF	THE BANGLES CONSIDE	RED TO BE REPR	BBENTA TIVE OF THE I	PRODUCTS (N THE	Kurecti enimatado	AND ARE BELIEVES	ro der sed ivos			/ '	7 //	II HE (	\$	، اير			
	DIR Усисиродию	OTEN AXIABBI BA	LES RENSEICX RSIEREN AUF PRO	EMENTS DONNES (1 HEN DIE AJS REPRES	DESSUS ONT ET	EASTENNIS A PARTIE T EN FUSIK DIS PRODUKT	PENCHANTILLOS E DIE TRESER LIE	NE REMERSENTATIVES FERUNCI ZUGRUNDE I	DES PRODUITS IN	OFFICE BY SONT DO	C FIABLES, NOUS REC	USCHS TOUTE	PERSONAL METHODS IN	REVITE GOYNUL VIII. A l'EGYT TIVERNIL	FFAOM CASE OF THOS TUTTLESATION DECT	CERTIFICATE. CERTIFICAT.		-	•			



# Table of Contents Quality Assurance Documents For Workorder: 64880/1.0

Page: 2 Date: 04/15/04 User ID: DURHAM

Customer: 8780 - PRINCETON PLASMA PHYSICS LAB Customer P.O.: S-04344-F

**Customer Part ID: SE121 - NSCX Vacuum Vessel Prototype** 

				Customer Part ID: SE121 - NSCX Vacuum Vessel Prototype
Item#	Sub	Op	Pc	Document Description / Material Description / File Name / Heat Lot
12	31	15	10	Material Certification: / INCONEL 625_660 - SHEET,NICKEL ALLOY .125" THK - Same as Item #11 / 2650 3 6874
SE121-	001P 1	1-3		
Item#	Sub	Ор	Pc	Document Description / Material Description / File Name / Heat Lot
13	43	10		Inspection Data Checklist: 8 steps
14	43	20		Map(s): SE121-001P-1MTM - MC096186.TIF
15	43	20		Map(s): SE121-001P-1MTM - MC096185.TIF
16	43	20		Inspection Data Checklist: 2 steps
17	43	30		Inspection Data Checklist: 5 steps
18	43	30		Nondestructive Visual Test Certification #7938 - MTM WELD INSPECTION FORM
19	43	40		Inspection Data Checklist: 2 steps
20	43	50		Inspection Data Checklist: 5 steps
21	43	50		Nondestructive Visual Test Certification #7939 - MTM WELD INSPECTION FORM
22	43	60		Inspection Data Checklist: 2 steps
23	43	70		Inspection Data Checklist: 5 steps
24	43	70		Nondestructive Visual Test Certification #7940 - MTM WELD INSPECTION FORM
25	43	80		Inspection Data Checklist: 2 steps
26	43	90		Inspection Data Checklist: 5 steps
27	43	90		Nondestructive Visual Test Certification #7943 - MTM WELD INSPECTION FORM
28	43	100		Inspection Data Checklist: 2 steps
29	43	110		Inspection Data Checklist: 5 steps
30	43	110		Nondestructive Visual Test Certification #7952 - MTM WELD INSPECTION FORM
31	43	120		Inspection Data Checklist: 2 steps
32	43	130		Inspection Data Checklist: 5 steps
33	43	130		Nondestructive Visual Test Certification #7959 - MTM WELD INSPECTION FORM
34	43	140		Inspection Data Checklist: 2 steps
35	43	160		Map(s): SE121-001P-1MTM - MC096171.TIF
36	43	160		Map(s): SE121-001P-1MTM - MC096172.TIF
37	43	160		Inspection Data Checklist: 2 steps
38	43	180		Map(s): SE121-001P-1MTM - MC096214.TIF
39	43	180		Test Certification: RADIOGRAPHIC CERTIFICATE - Same as Item #38
SE121-	001P 2	2-5		
Item#	Sub	Op	Pc	Document Description / Material Description / File Name / Heat Lot
40	45	10		Inspection Data Checklist: 8 steps
41	45	20		Map(s): SE121-001P-1MTM - MC096197.TIF
42	45	20		Map(s): SE121-001P-1MTM - MC096198.TIF
43	45	20		Inspection Data Checklist: 2 steps
44	45	30		Inspection Data Checklist: 5 steps
45	45	30		Nondestructive Visual Test Certification #7982 - MTM WELD INSPECTION FORM
46	45	40		Inspection Data Checklist: 2 steps

45

50

Inspection Data Checklist: 5 steps

47



Page: 1 Date: 04/15/04 User ID: DURHAM

Quality Assurance Documentation for Part ID: SE121-001P 1-3 - Item: 13

Workorder: 64880/1-0 Sub:43 Op:10

	D	Prawing ID: SE121-001P Rev: 0	INSPECTION INS	TRUC	TIONS	]	RESULTS	INS	SPECTED	BY	
SHEET	ZONE	CHARACTERISTIC	GAGE/EQUIP	BY	SAMPL	SER#	DATA/REMARKS	INSP	VERFD	AUDIT	
*		Verify Panel Joint Alignment Weld Seam # 1-3		MFG			INSPECTED ALIGNME OF WELD JOINT (ACC EPTED)	791	712		<b>A</b>
(10)	!!	(.02" Max)		CWI	j j			02-06-0	02-06-0		ĺ
*		Verify Panel / Rest Stop Position		MFG			.090 OR LESS	791			A
(20)		Panel #1 (009" Gap)						02-06-0			
* (30)		Verify Panel / Rest Stop Position Panel #3 (009" Gap)		MFG			.090 OR LESS	791     02-06-0			A
*		CWI / TEAM LEADER VERIFY SHIELDING GAS AND PURGE GAS COMPLIANCE PRIOR TO OPERATION START		QA			PURGE @20CFH WELD @40CFH				<b>A</b>
(40)		AND THROUGH COMPLETION			j			02-06-0			İ
*		CWI / TEAM LEADER VERIFY WELD FILLER MATERIAL COMP PRIOR TO OPERATION START		QA			.062 INCO 625 HT AV 8128 .093 INCO 625 HT CB7996	791			<b>A</b>
(50)		AND THROUGH COMPLETION						02-06-0			
*		CWI / TEAM LEADER VERIFY PURGE DAM MATERIAL COMPL PRIOR TO OPERATION START		QA			300 SERIES S.S. / S.S.WOOL INSERT	791			<b>A</b>   
*		AND THROUGH COMPLETION  CWI / TEAM LEADER  VERIFY WELDER QUALIFICATIONS CO		QA			QUALIFIED TO WPS390 PPPL REV0 MTM QUAL FICATION SYSTEM	!			   <b>A</b> 



Page: 2 Date: 04/15/04 User ID: DURHAM

(7	70)	PRIOR TO OPERATION START AND THROUGH COMPLETION			02-06-0		_
	*	CWI / TEAM LEADER VERIFY PARAMETER COMPLIANCE PRIOR TO OPERATION START AND THROUGH COMPLETION	QA	.062 75 - 175 AMPS .093 100-210 AMPS ALL PER WPS 390PP PL REV0	791 02-06-0		A
(c	3U)	AND THROUGH COMPLETION			02-00-0		

64880 PF	PL NCS	PVVS INS	PECTION REC	ORD		Inspection	n Drawing	Number:	SE121-001	P-1MTM	Rev: 0B
			Interpass (a	MAKK)	After struct	ural welding	After w	elding Port	Final Ins	pection	
Part # / P	anel#: S	E121-001P	PANEL #3	Gage/St	d S/N(s): 44	70 / J-1165	/ J-1009-N	DT	Date of Ins	pection: 0	2/06/04
Point	Profile	Material	Magnetic	Surface	Inspector	Point	Profile	Material	Magnetic	Surface	Inspector
Number	Deviation	Thickness	Permeability	Finish	Initials	Number	Deviation	Thickness	Permeabili	tFi <b>nis</b> h	Initials
1	0.034	0.379	LESS THAN 1.01	N/A	400	44	-0.014	0.382	LESS THAN 1.01	N/A	
2	0.033	0.378	LESS THAN 1.01	N/A	Qs;"	45	-0.011	0.381	LESS THAN 1.01	N/A	(26,74)
3	0.033	0.380	LESS THAN 1.01	N/A		46	-0.007	0.380	LESS THAN 1.01	N/A	
4	0.034	0.380	LESS THAN 1.01	N/A	,	47	-0.004	0.380	LESS THAN 1.01	N/A	
5	0.034	0.381	LESS THAN 1.01	N/A	7	48	-0.004	0.382	LESS THAN 1.01	N/A	
6	0.032	0.380	LESS THAN 1.01	N/A		49	-0.005	0.385	LESS THAN 1.01	N/A	]
7	0.029	0.381	LESS THAN 1.01	N/A		50	-0.005	0.383	LESS THAN 1.01	N/A	
8	0.026	0.380	LESS THAN 1.01	N/A		51	E		LESS THAN 1.01	N/A	
9	0.023	0.379	LESS THAN 1.01	N/A	<u> </u>	52	E		LESS THAN 1.01	N/A	<u> </u>
10	0.019	0.379	LESS THAN 1.01	N/A		53	Е		LESS THAN 1.01	N/A	
11	0.016	0.378	LESS THAN 1.01	N/A		54	Ē	ļ	LESS THAN 1.01	N/A	
12	0.014	0.378	LESS THAN 1.01	N/A		55	E		LESS THAN 1.01	N/A	
13	0.013	0.378	LESS THAN 1.01	N/A	<b></b>	56	E	ļ	LESS THAN 1.01	N/A	$\perp$
14	0.012	0.378	LESS THAN 1.01	N/A	<b> </b>	57	E		LESS THAN 1.01	N/A	1
15	0.012	0.377	LESS THAN 1.01	N/A	<b> </b>	58	0.059		LESS THAN 1.01	N/A	
16	0.012	0.378	LESS THAN 1.01	N/A	<del>                                      </del>	59	0.099		LESS THAN 1.01	N/A	<del>                                     </del>
17	0.013	0.378	LESS THAN 1.01	N/A	<del></del>	60	0.078		LESS THAN 1.01	N/A	+
18	0.027	0.378	LESS THAN 1.01	N/A	<del>                                     </del>	61	0.079		LESS THAN 1.01	N/A	$+$ $\rightarrow$
19 20	0.027 0.017	0.381	LESS THAN 1.01 LESS THAN 1.01	N/A N/Ä	<del>                                     </del>	62	0.085		LESS THAN 1.01	N/A	<del>                                     </del>
21	0.006	0.380		N/A	<del>\ \</del>	63 64	0.085		LESS THAN 1.01	N/A	<del>                                     </del>
22	-0.002	0.381	LESS THAN 1.01 LESS THAN 1.01	N/A	<del>  \                                   </del>	65	0.034 0.065	<del> </del>	LESS THAN 1.01	N/A N/A	<del> /</del>
23	-0.002	0.380	LESS THAN 1.01	N/A	\ \	66	0.079		LESS THAN 1.01	N/A	<del>                                     </del>
24	-0.009	0.380	LESS THAN 1.01	N/A	1	67	0.078		LESS THAN 1.01	N/A	<del></del>
25	-0.008	0.381	LESS THAN 1.01	N/A	<del>                                     </del>	68	0.039		LESS THAN 1.01	N/A	<del>                                     </del>
26	-0.008	0.381	LESS THAN 1.01	N/A	-	69	0.092		LESS THAN 1.01 LESS THAN 1.01		+ \
27	-0.006	0.380	LESS THAN 1.01	N/A	<del>                                     </del>	70	0.071		LESS THAN 1.01	N/A	<del>  \                                   </del>
28	-0.005	0.380	LESS THAN 1.01	N/A	<del>                                     </del>	71	0.051		LESS THAN 1.01		<del>                                     </del>
29	-0.003	0.381	LESS THAN 1.01	N/A	<del>                                     </del>	72	0.013		LESS THAN 1.01		<del>                                     </del>
30	-0.002	0.380	LESS THAN 1.01	N/A		73	0.059	<del>                                     </del>	LESS THAN 1.01		+ /
31	0.001	0.380	LESS THAN 1.01	N/A	<del>                                     </del>	74	0.052	-	LESS THAN 1.01	N/A	+
32	0.002	0.379	LESS THAN 1.01			75	0.007	<u> </u>	LESS THAN 1.01		1 /
33	0.004	0.380	LESS THAN 1.01	<del> </del>	t	76	0.014	†	LESS THAN 1.01	<del></del>	
34	0.004	0.380	LESS THAN 1.01	4		77	0.062		LESS THAN 1.01		1 (
35	0.006	0.380	LESS THAN 1.01	N/A		78	0.063		LESS THAN 1.01		1
36	0.007	0.381	LESS THAN 1.01			79	0.046		LESS THAN 1.01		1
37	0.009	0.382	LESS THAN 1.01	4		80	0.000		LESS THAN 1.01		1
38	0.007	0.380	LESS THAN 1.01			81	-0.002		LESS THAN 1.01		
39	0.000	0.381	LESS THAN 1.01	N/A		82	-0.013	I	LESS THAN 1.01		1
40	-0.004	0.381	LESS THAN 1.01	N/A	$\Box T$	83	0.020		LESS THAN 1.01		1 7
41	-0.008	0.381	LESS THAN 1.01	N/A		84	0.064		LESS THAN 1.01		•
42	-0.013	0.381	LESS THAN 1.01			85	0.050		LESS THAN 1.01	N/A	
43	-0.014	0.382	LESS THAN 1.01	N/A	<b>(%</b> )	86	-0.006		LESS THAN 1.01	N/A	(45)

64880 PI	PL NCSX	PVVS INS	PECTION REC	ORD		Inspection Drawing Number: SE121-001P-1MTM Rev: 0B					
Inspectio	n type: Fo	rmed Panel	Interpass (	¥)	After struct	ural welding	After we	olding Port	Final Ins	pection	
Part # / P	anel#: S	E121-001P	PANEL #3	Gage/St	d S/N(s): 44	70 / J-1165	/ J-1009-NI	DT	Date of Ins		/06/04
Point	Profile	Material	Magnetic		Inspector			Material	Magnetic		Inspector
Number	Deviation	Thickness	Permeability	Finish	Initials	Number	Deviation	Thickness	Permeabili	tFinish	Initials
87	0.028	(My)	LESS THAN 1.01	N/A		126					
88	0.040		LESS THAN 1.01	N/A		127					
89	-0.010	<b>F</b>	LESS THAN 1.01	N/A		128					
90	0.017		LESS THAN 1.01	N/A		129	-				
91	E		LESS THAN 1.01	N/A		130					
92	Ε		LESS THAN 1.01	N/A	. "	131					
93	Ē	)	LESS THAN 1.01	N/A		132					
94	0.039		LESS THAN 1.01	N/A		133					
95	E	*	LESS THAN 1.01	N/A		134					
96	E	(ACT)	LESS THAN 1.01	N/A		135					
97	E	28,"	LESS THAN 1.01	N/A		136					
98						137					
99						138					•
100		<u> </u>				139			<u> </u>		
101						140				_	
102	,_,					141					
103						142					
104						143					
105					1	144					<u> </u>
106				ļ		145					
107		1		ļ		146					
108					ļ	147					
109		<u> </u>				148					
110						149					<u>.</u>
111	ļ	ļ				150					
112						151					
113			1	ļ		152					
114		1		<u> </u>	<u> </u>	153	ļ				
115						154					
116	1		<u> </u>			155					
117	<u></u>	1				156					
118						157					
119						158	-		<u> </u>		
120						159					
121						160	<u></u>				
122						161		<u> </u>			
123						162					
124						163			<u> </u>		
125						164					

34880 PI	PPL NCS)	( PVVS INS	PECTION REC	CORD					SE121-001		Rev: 0B
nspectio	n type: Fo	rmed Panel	Interpass (i			ural welding		elding Port	Final Ins		
Part # / F	anel #: S	E121-001P	PANEL #1	Gage/St	d S/N(s): 44	170 / J-1165	/ J-1009-N	DT	Date of Ins	pection: 02	2/06/04
oint	Profile	Material	Magnetic		Inspector	Point	Profile	Material	Magnetic	Surface	Inspector
<b>Number</b>	Deviation	Thickness	Permeability	Finish	Initials	Number	Deviation	Thickness	Permeabili	tFinish	Initials
1	0.000	0.377	LESS THAN 1.01	N/A		44	0.083	0.384	LESS THAN 1.01	N/A	(474)
2	-0.005	0.378	LESS THAN 1.01	N/A	(46,47)	45	0.079	0.383	LESS THAN 1.01	N/A	
3	-0.009	0.378	LESS THAN 1.01	N/A	A	46	0.077	0.382	LESS THAN 1.01	N/A	
4	-0.015	0.379	LESS THAN 1.01	ÑΑ		47	0.075	0.381	LESS THAN 1.01	N/A	I (
5	-0.018	0.378	LESS THAN 1.01	N/A		48	0.072	0.382	LESS THAN 1.01	N/A	T.T.
6	-0.020	0.379	LESS THAN 1.01	N/A		49	0.066	0.383	LESS THAN 1.01	N/A	
7	-0.022	0.378	LESS THAN 1.01	N/A		50	0.061	0.381	LESS THAN 1.01	N/A	
В	-0.022	0.378	LESS THAN 1.01	N/A		51	0.055	0.382	LESS THAN 1.01	N/A	
9	-0.023	0.379	LESS THAN 1.01	N/A	1	52	0.050	0.382	LESS THAN 1.01	N/A	
10	-0.022	0.380	LESS THAN 1.01	N/A		53	0.049	0.381	LESS THAN 1.01	N/A	
11	-0.020	0.379	LESS THAN 1.01	N/A		54	0.054	0.382	LESS THAN 1.01	N/A	
12	-0.013	0.378	LESS THAN 1.01	N/A	<u> </u>	55	0.060	0.378	LESS THAN 1.01	N/A	T
13	-0.003	0.380	LESS THAN 1.01	N/A		56	0.063	0.379	LESS THAN 1.01	N/A	
14	0.012	0.380	LESS THAN 1.01	N/A	1	57	0.055	0.382	LESS THAN 1.01	N/A	T 1
15	0.026	0,381	LESS THAN 1.01	N/A		58	0.044	0.380	LESS THAN 1.01		
16	0.032	0.380	LESS THAN 1.01	N/A	\ \ \ \ \ \ \ \ \ \ \ \ \ \ \ \ \ \ \	59	0.030	0.382	LESS THAN 1.01		
17	0.025	0.379	LESS THAN 1.01			60	E		LESS THAN 1.01		
18	0.017	0.380	LESS THAN 1.01	N/A		61	E		LESS THAN 1.01	N/A	
19	0.014	0.381	LESS THAN 1.01	N/A		62	E		LESS THAN 1.01	N/A	
20	0.013	0.382	LESS THAN 1.01	N/A		63	0.015		LESS THAN 1.01	N/A	
21	0.012	0.383	LESS THAN 1.01	N/A		64	-0.008		LESS THAN 1.01		
22	0.010	0.381	LESS THAN 1.01	N/A		65	0.046		LESS THAN 1.01	N/A	
23	0.007	0.381	LESS THAN 1.01	N/A		66	0.056		LESS THAN 1.01	1	
24	0.006	0.381	LESS THAN 1.01	N/A		67	0.047		LESS THAN 1.01		
25	0.010	0.381	LESS THAN 1.01	N/A	T	68	-0.005		LESS THAN 1.01	N/A	1
26	0.016	0.379	LESS THAN 1.01	N/A		69	0.071		LESS THAN 1.0	N/A	
27	0.018	0.379	LESS THAN 1.01	N/A		70	0.045		LESS THAN 1.0		
28	0.015	0.376	LESS THAN 1.01	<del>-</del>		71	0.050		LESS THAN 1.0		
29	0.003	0.374	LESS THAN 1.01	N/A		72	0.091		LESS THAN 1.0	N/A	
30	-0.009	0.380	LESS THAN 1.01	N/A		73	0.050		LESS THAN 1.0		$\perp$
31	-0.015	0.382	LESS THAN 1.01	N/A		74	0.067		LESS THAN 1.0	The same of the sa	1 7
32	-0.013	0.383	LESS THAN 1.01			75	0.044		LESS THAN 1.0		
33	-0.016	0.382	LESS THAN 1.01	N/A		76	0.062		LESS THAN 1.0	1 N/A	
34	0.020	0.383	LESS THAN 1.01			77	0.055		LESS THAN 1.0	1 N/A	
35	0.024	0.384	LESS THAN 1.01		1 1	78	0.050		LESS THAN 1.0	1 N/A	
36	0.025	0.384	LESS THAN 1.01	ı N/A		79	0.031		LESS THAN 1.0	1 N/A	
37	0.029	0.385	LESS THAN 1.01	N/A		80	0.057		LESS THAN 1.0		
38	0.040	0.384	LESS THAN 1.01	I N/A		81	0.077		LESS THAN 1.0	1 N/A	
39	0.053	0.383	LESS THAN 1.0	I N/A		82	0.023		LESS THAN 1.0	1 N/A	
40	0.064	0.385	LESS THAN 1.0			83	0.041		LESS THAN 1.0	1 N/A	
41	0.072	0.385	LESS THAN 1.0	-		84	0.031		LESS THAN 1.0	1 N/A	₹
42	0.077	0.384	LESS THAN 1.0		(4774)	85	0.025		LESS THAN 1.0	1 N/A	
43	0.080	0.385	LESS THAN 1.0		1	86	0.060		LESS THAN 1.0	41/4	<del>  (47)</del>

64860 PPPL NCSX PVVS INSPECTION RECORD						Inspection	on Drawing	Number:	SE121-001	P-1MTM	Rev: 0B
Inspectio	n type: For	med Panel	Interpass (#			ural welding					
Part # / P	anel#: Si	E121-001P	PANEL #1	Gage/St	d S/N(s): 44	70 / J-1165	/ J-1009-N	DT	Date of Ins	pection: 02	2/06/04
Point	Profile	Materiai	Magnetic	Surface	Inspector	Point	Profile	Material	Magnetic	Surface	Inspector
Number	Deviation	Thickness	Permeability	Finish	Initials	Number	Deviation	Thickness	Permeabili	tFinish	Initials
87	0.012		LESS THAN 1.01	N/A	(m)	126					
88	E		LESS THAN 1.01	N/A		127					
89	ш		LESS THAN 1.01	ÑΆ	7	128			<u> </u>		
90	-0.004		LESS THAN 1.01	N/A		129					
91	Ε		LESS THAN 1.01			130					
92	E		LESS THAN 1.01		<u> </u>	131					
93	0.022		LESS THAN 1.01		<u></u>	132					
94	E		LESS THAN 1.01			133			<u> </u>		
95	E		LESS THAN 1.01	N/A	(46,14)	134					
96		ļ				135				1	
97				<u></u>		136					
98						137					
99						138					<b>_</b>
100					ļ	139					
101						140				<u> </u>	
102						141					<u> </u>
103	<u>-</u>					142	<u></u>	<b></b>			_ <b>_</b>
104	ļ <u>.                                    </u>					143					
105	ļ		<u> </u>			144		<b>ļ</b>	ļ		
106				ļ		145			<u> </u>		
107						146			ļ	<u> </u>	
108			<u> </u>	ļ <u> </u>		147		<u> </u>	<u> </u>		
109		<u> </u>			<b></b>	148			ļ		
110	ļ	<u> </u>			<del>.</del>	149			<u> </u>	ļ	
111				ļ	<u> </u>	150		<u> </u>		<u> </u>	<del>-</del>
112			-	ļ	<u> </u>	151			1	<del> </del>	<del> </del>
113			<b>.</b>	ļ	ļ	152	-	<u> </u>	<u> </u>	1	<del>                                     </del>
114	ļ	ļ		<del>                                     </del>	<del> </del>	153		1		<del> </del>	<del></del>
115				<b> </b>	+	154		1	<del> </del>	1	
116	<del>                                     </del>			<del>                                     </del>	_	155	ļ	<del> </del>	<del>                                     </del>		<del> </del>
117	ļ	<u> </u>	<del> </del>	1	<del> </del>	156		<del> </del>	+	<del>                                     </del>	
118	ļ	ļ	1	<del>├</del>		157		1	<del> </del>	<del>                                     </del>	
119				<del>                                     </del>	<del> </del>	158	<del>                                     </del>	<del>                                     </del>	1		<del></del>
120	<u> </u>	1	1		<del>                                     </del>	159	<u> </u>	+	<del>                                     </del>		_
121	<b>_</b>	<del>                                     </del>		<del> </del>	1	160	-			+	+
122	1			<del>                                     </del>	<del>                                     </del>	161	<u> </u>	<del> </del>	<del>                                     </del>	+	+
123	<del>                                     </del>	1		<del> </del>	<del> </del>	162	<del> </del>	1	<del> </del>	<del> </del>	+
124	<b>├</b>	-	-	<del> </del>	1	163	<del>                                     </del>	1	1	<del>- </del>	+
125	<u></u>	1				164	<u> </u>		<u> </u>		



Page: 3 Date: 04/15/04 User ID: DURHAM

Quality Assurance Documentation for Part ID: SE121-001P 1-3 - Item: 16

Workorder: 64880/1-0 Sub:43 Op:20

	D	Prawing ID: SE121-001P Rev: 0	INSPECTION INS	TRUC	TIONS		RESULTS	INS	PECTED	BY	
SHEET	ZONE	CHARACTERISTIC	GAGE/EQUIP	BY	SAMPL	SER#	DATA/REMARKS	INSP	VERFD	AUDIT	]
*				QA		4470	PANEL #1 +0.091 / -	522			R
ĺ				ĺ			0.023 PANEL #3 +0.0	İ	ĺ		ĺ
ĺ	Ì			ĺ			99 / -0.014 [N/C:15	İ			İ
j	j	Upper Half Of Bilateral Tolerance		j			024]	İ	j		İ
(10)		(tack welded vessel)						02-11-0			
*				QA		J-1165	LESS THAN 1.01	522			A
	Ì	Magnetic Permeability 1.01 Max.		ĺ				İ	ĺ		ĺ
(20)		Record range (high / low)						02-06-0			

Page: 4 Date: 04/15/04 User ID: DURHAM

Quality Assurance Documentation for Part ID: SE121-001P 1-3 - Item: 17

Workorder: 64880/1-0 Sub:43 Op:30

	D	Prawing ID: SE121-001P Rev: 0	INSPECTION INS	TRUC	TIONS	]	RESULTS	INS	PECTED	BY	
SHEET	ZONE	CHARACTERISTIC	GAGE/EQUIP	BY	SAMPL	SER#	DATA/REMARKS	INSP	VERFD	AUDIT	]
*				QA			40 SHIELDING 20 PUR	712			A
		CWI / TEAM LEADER		j			GE GAS SETTINGS		ĺ		ĺ
	!	VERIFY SHIELDING GAS									ļ
	!	AND PURGE GAS COMPLIANCE									
	ļ	PRIOR TO OPERATION START									
(10)		AND THROUGH COMPLETION						02-07-0			_
*				QA			.062 DIA HEAT #AV8	712			A
	!!!	CWI / TEAM LEADER		ļ			128				
	!	VERIFY WELD FILLER MATERIAL COMP							<u> </u>		
(20)		PRIOR TO OPERATION START		 				02.07.0			
(20)		AND THROUGH COMPLETION						02-07-0			┨.
*	ļ .			QA			ACCEPT 300 SERIES	712	 		A
	!!!	CWI / TEAM LEADER		 			SS W/WSS WOOL				
		VERIFY PURGE DAM MATERIAL COMPL PRIOR TO OPERATION START		l i					ļ i		
(30)	 	AND THROUGH COMPLETION		İ				02-07-0	ļ 		
(30)		AND THROUGH COMPLETION		0.4			ACCEPT PER WPS 390				┤,
~~ 		CWI / TEAM LEADED		QA			ACCEPT PER WPS 390	712			A
 	! !	CWI / TEAM LEADER VERIFY WELDER QUALIFICATIONS CO		 					 		
 	: :	PRIOR TO OPERATION START		 					 		
(40)	!	AND THROUGH COMPLETION		! 				02-07-0			
*		THE TIMES OF COMMEDITORY		QA			.062 DIA FILLER AM	712			$ _{\mathbf{A}}$
 				Q/1			PERAGE ACCEPTABLE	1	 		12.
 	! !	CWI / TEAM LEADER		<u> </u> 			O WPS		<u> </u> 		1
 	! !	VERIFY PARAMETER COMPLIANCE		 			O WIS				
! 	!	PRIOR TO OPERATION START		 							
(50)	!	AND THROUGH COMPLETION						02-07-0			



1458 E. 19th Street, Indianapolis, In 46218 TEL:(317)636-6433 FAX:(317)634-9420

**Inspector:** 712-W.MILLER

# **Nondestructive Test** Certification for Visual Inspection Quality Assurance Documentation for Part ID: SE121-001P 1-3 - Item: 18

<b>Date of Inspection:</b> 0	Type of	e of Material:625 INCONEL					N	DT#:	7938				
Stage of Inspection:  [x] Incoming Inspection  [ ] In-Process Inspection  [ ] After Repair  [ ] Final Inspection	x   Incoming Inspection   [x] Weldment   [ ] Castin   [ ] In-Process Inspection   [ ] Bar Stock   [ ] Plate   [ ] Final Inspection   [ ] Forging   [ ] Other   Part Information:						<b>nditio</b> ned ED	n:		Test Being Run to: [x] Router Instructions [ ] Drawing [ ] Test Plan [ ] Technique Card	[	eat Treat ] Yes ] No	ted:
Part I MTM Job Number: Resource ID: Part ID: Part Name: Serial Number: Customer P.O.: Customer Unit/Plant:	64880/1. 230-FAB SE121-0 PANEL 1	0 -Sub RICAT 01P 1- 1-3 SUI	ION - W 3		Quantity Quantity Quantity	Accept	ted: ted: ted:	1 1 0 0.0					
Customer Inspection Plan: Test Step: Revision: Material Test Number:					MTM	Inspection Criteria: Customer Specification: ASME SECTION V ARTICAL 6 MTM Spec Number: N/A Acceptance Standard: AWS DI.6 PAR 6.29.1							
Inspection Magnification Used: Light Source Used:	8X		:										
Pre-Weld Inspection         Acc         Rej         N/A         In-Pr           Base Material Certs:         []         []         [x]         Preb           Filler Material Certs:         []         []         [x]         Proper F           PQR/WPS:         [x]         []         []         Shieldi           WPQ:         []         []         [x]         Welder G           Joint Preparation:         []         []         [x]           Fit-up:         []         []         [x]           Pre-Weld Cleaning:         [x]         []         []						Flux: Flux: Furge: WPS: Pass: Pass: Pass:	[x] [x] [x] [x] [x] [i] [i] [i] [i]	Rej [] [] [] [] [] [] [] [] [] [] []	N/A [] [] [] [] [] [x] [x] [x] [x] [x]	Post-Weld Inspection  Welds Properly Complete  Weld Surface  Weld Dimension  Weld Contour  Post-Weld Cleanin  Distortion of Par	s: [x] s: [] s: []	Rej [] [] [] [] [] []	N/A   [x]   []   [x]
04 6 11					Inspection R	•	nents			/10			
% of all acces				int Preps	[x] Root				ck Goug		[ ] Oth	er 	
Performed inspection of roc  This is to certify that the pieceshown.										he required wps 390 with 1/1	3 filler		

NDT003 User ID: LONAKER Date: 04/15/04  $n:\ \ mtmapps\ \ mtndtlpi.qrp$ Page: 2

Date: 02/07/2004



Page: 5 Date: 04/15/04 User ID: DURHAM

Quality Assurance Documentation for Part ID: SE121-001P 1-3 - Item: 19

Workorder: 64880/1-0 Sub:43 Op:40

	D	Prawing ID: SE121-001P Rev: 0	INSPECTION INS	STRUC	TIONS		RESULTS	INS	PECTED	BY	]
SHEET	ZONE	CHARACTERISTIC	GAGE/EQUIP	BY	SAMPL	SER#	DATA/REMARKS	INSP	VERFD	AUDIT	]
*				QA		4470	PANEL #1 +0.001 / -	522			R
							0.057 PANEL #3 +0.0				
ĺ							23 / -0.048 [N/C:15				ĺ
İ	İ	Profile Tolerance (+.188 /020")		j	j j		027]	İ	j		İ
(10)		(tack welded vessel)						02-07-0			
*				QA		J-1165	LESS THAN 1.01	522			A
		Magnetic Permeability 1.01 Max.		ĺ				İ	ĺ		ĺ
(20)		Record range (high / low)						02-07-0			

Page: 6 Date: 04/15/04 User ID: DURHAM

Quality Assurance Documentation for Part ID: SE121-001P 1-3 - Item: 20

Workorder: 64880/1-0 Sub:43 Op:50

	D	Drawing ID: SE121-001P Rev: 0	INSPECTION INS	TRUC	TIONS		RESULTS	INS	PECTED	BY	
SHEET	ZONE	CHARACTERISTIC	GAGE/EQUIP	BY	SAMPL	SER#	DATA/REMARKS	INSP	VERFD	AUDIT	
*				QA			GAS SETTINGS (SHIE	712			A
	İ	CWI / TEAM LEADER		ĺ	İ		LDING 40 PURGE 20)		j		İ
		VERIFY SHIELDING GAS									
		AND PURGE GAS COMPLIANCE									
		PRIOR TO OPERATION START		ļ							
(10)		AND THROUGH COMPLETION						02-07-0			
*				QA			VERIFIED 1/16 DIA	712			A
		CWI / TEAM LEADER					HEAT# AV8128				
		VERIFY WELD FILLER MATERIAL COMP		ļ					ļ		
		PRIOR TO OPERATION START		ļ							
(20)		AND THROUGH COMPLETION						02-07-0			
*				QA			300 SERIES SS W/S	712			A
		CWI / TEAM LEADER		]			S WOOL				
		VERIFY PURGE DAM MATERIAL COMPL		ļ					ļ		
		PRIOR TO OPERATION START									
(30)		AND THROUGH COMPLETION						02-07-0			
*				QA			WELDER #683 ACCEPT	712			A
		CWI / TEAM LEADER		ļ							
		VERIFY WELDER QUALIFICATIONS CO		ļ					ļ		
		PRIOR TO OPERATION START		ļ							
(40)		AND THROUGH COMPLETION						02-07-0			
*				QA			ACCEPTED PER WPS 3	712	ļ		A
		CWI / TEAM LEADER		ļ			0 REV 1		ļ		
		VERIFY PARAMETER COMPLIANCE									
		PRIOR TO OPERATION START									
(50)		AND THROUGH COMPLETION						02-07-0			



1458 E. 19th Street, Indianapolis, In 46218 TEL:(317)636-6433 FAX:(317)634-9420

**Inspector:** 712-W.MILLER

# **Nondestructive Test** Certification for Visual Inspection Quality Assurance Documentation for Part ID: SE121-001P 1-3 - Item: 21

<b>Date of Inspection:</b> 0	Type of	e of Material:625 INCONEL					N	DT#:	7939				
Stage of Inspection: [ ] Incoming Inspection [x] In-Process Inspection [ ] After Repair [ ] Final Inspection	] Incoming Inspection						onditioned ned DED	n:		Test Being Run to:  [x] Router Instructions  [ ] Drawing  [ ] Test Plan  [ ] Technique Card	] [	eat Trea ] Yes (] No	ted:
Part I MTM Job Number: Resource ID: Part ID: Part Name: Serial Number: Customer P.O.: Customer Unit/Plant:	64880/1. 230-FAB SE121-0 PANEL 1	0 -Sub RICAT 01P 1- I-3 SUI	ION - W 3		Quant	Test R ity Inspec ity Accep tity Rejec Run Ho	ted: ted: ted:	1 1 0 0.0					
Customer Inspection Plan: Test Step: Revision: Material Test Number:		MT	M Spec N	Numbe	r: N/A	IE SECT	ection Criteria: ION V ARTICAL 6 IAR 6.29.1						
Inspection Magnification Used: Light Source Used:	8X		:										
Pre-Weld Inspection         Acc         Rej         N/A         In-Pr           Base Material Certs:         []         []         [x]         Preh           Filler Material Certs:         [x]         []         []         Proper F           PQR/WPS:         [x]         []         []         Shieldi           WPQ:         []         []         [x]         Welder C           Joint Preparation:         []         []         [x]           Fit-up:         []         []         [x]           Pre-Weld Cleaning:         [x]         []         []					Fi	s Temp: al/Flux: a Purge: to WPS: ot Pass: ill Pass: er Pass: leaning:	[x] [x] [x] [x] [x] [i] [x] [i] [i] [x] [i]	Rej [] [] [] [] [] [] [] [] [] []	N/A [] [] [] [] [x] [x] [] [x]	Post-Weld Inspection  Welds Properly Complete  Weld Surface  Weld Dimension  Weld Contour  Post-Weld Cleanin  Distortion of Par	s: [x] s: [] s: [] g: []	Rej	N/A   [x]   [x]   [x]   [x]   [x]   [x]   [x]   [x]
% of all acces	sible surf	aces	[ ] Joi	int Preps		Require ot Pass			ck Goug	e [] Cover Pass	[x] Ot	her	
Notes: Performed visual inspection	of weld f	fill pass	#1 to th	ne router inst	ructions. w	elder # 6	83 peri	ormed	welding.	no rejectable indications wa	s found.		
This is to certify that the piece shown.	es specif	fied hav	ve been	inspected in	accordanc	ce with th	e spec	ificatior	ns	Wally Milly &	AMS QC 1 ALTER L. MILLER 97121701	,	

NDT003 User ID: LONAKER Date: 04/15/04  $n:\ \ mtmapps\ \ mtndtlpi.qrp$ Page: 3

Date: 02/07/2004



Page: 7 Date: 04/15/04 User ID: DURHAM

Quality Assurance Documentation for Part ID: SE121-001P 1-3 - Item: 22

Workorder: 64880/1-0 Sub:43 Op:60

	D	rawing ID: SE121-001P Rev: 0	INSPECTION INS	TRUC	TIONS	I	RESULTS	INS	PECTED	BY	
SHEET	ZONE	CHARACTERISTIC	GAGE/EQUIP	BY	SAMPL	SER#	DATA/REMARKS	INSP	VERFD	AUDIT	]
*		<u>.228"</u>		QA		4470	PANEL #1 +0.033 / -	522			A
							0.022 PANEL #3 +0.0				
İ	İ	Profile Tolerance (+.188/040")			j j		35 / -0.022	j	j	İ	ĺ
(10)		(tack welded vessel)						02-07-0			
*				QA		J-1165	LESS THAN 1.01	522			A
		Magnetic Permeability 1.01 Max.							Ì		
(20)		Record range (high / low)						02-07-0			

Page: 8 Date: 04/15/04 User ID: DURHAM

Quality Assurance Documentation for Part ID: SE121-001P 1-3 - Item: 23

Workorder: 64880/1-0 Sub:43 Op:70

	Drawing ID: SE121-001P Rev: 0		INSPECTION INS	TRUC	TIONS	]	RESULTS	INS	PECTED	BY	
SHEET	ZONE	CHARACTERISTIC	GAGE/EQUIP	BY	SAMPL	SER#	DATA/REMARKS	INSP	VERFD	AUDIT	
*				QA			GAS SETTINGS (SHI	712			A
							ELDING 40 PURGE 20				
	!!!	CWI / TEAM LEADER		ļ							
	!!	VERIFY SHIELDING GAS		ļ							
	!!	AND PURGE GAS COMPLIANCE		ļ							
(10)	!!!	PRIOR TO OPERATION START AND THROUGH COMPLETION						02-07-0	<u> </u>	 	
*		AND THROUGH COMPLETION		QA			.093 INCONEL FILLER	712			$\mathbf{A}$
,		CWI / TEAM LEADER		QA 			HEAT # CB7996	/12		 	A
	!!!	VERIFY WELD FILLER MATERIAL COMP					IILAT # CD7770		ļ	! 	
	!!!	PRIOR TO OPERATION START							ļ	! 	İ
(20)	İ	AND THROUGH COMPLETION		ĺ				02-07-0	ĺ	İ	İ
*				QA			300 SERIES SS W/ SS	712			A
	!!	CWI / TEAM LEADER					WOOL		ĺ		
	!!!	VERIFY PURGE DAM MATERIAL COMPL		ļ							
(20)	!!	PRIOR TO OPERATION START						02.07.0		 	
(30)		AND THROUGH COMPLETION		0.4			WELDED #602	02-07-0			┨.
*		CWI / TEAM LEADED		QA			WELDER #683	712	ļ		A
		CWI / TEAM LEADER VERIFY WELDER QUALIFICATIONS CO							 	 	
		PRIOR TO OPERATION START		<u> </u> 						! 	
(40)		AND THROUGH COMPLETION						02-07-0	ļ	! 	İ
*				QA			ACCEPTED PER WPS 3	712			$\mathbf{A}$
							0- PPPL WITH .093		İ		İ
		CWI / TEAM LEADER		İ			FILLER				İ
		VERIFY PARAMETER COMPLIANCE									
	!!!	PRIOR TO OPERATION START									
(50)		AND THROUGH COMPLETION						02-07-0			



1458 E. 19th Street, Indianapolis, In 46218 TEL:(317)636-6433 FAX:(317)634-9420

# **Nondestructive Test** Certification for Visual Inspection Quality Assurance Documentation for Part ID: SE121-001P 1-3 - Item: 24

Date of Inspection:0	Type of	Material:625	INCC	NEL		NI	T#:7940	)		
Stage of Inspection: [ ] Incoming Inspection [x] In-Process Inspection [ ] After Repair [ ] Final Inspection	] Incoming Inspection       [x] Weldment       [] Casting         Ed In-Process Inspection       [] Bar Stock       [] Plate         ] After Repair       [] Forging       [] Other         ] Final Inspection					1:		Test Being Run to:  [x] Router Instructions  [] Drawing  [] Test Plan  [] Technique Card	Heat Tr [ ] Yes [x] No	
Part I MTM Job Number: Resource ID: Part ID: Part Name: Serial Number: Customer P.O.: Customer Unit/Plant:	Test R Quantity Inspec Quantity Accep Quantity Rejec Run Ho	oted: cted:	1 1 0							
Customer Inspection Plan: Test Step: Revision: Material Test Number:		Customer Speci MTM Speci Acceptance S	Number	: N/A	SEĈTI	ction Criteria: ON V ARTICAL 6 AR 6.29.1				
Inspection Magnification Used: Light Source Used:										
Base Material Certs:				cess Inspection at/Interpass Temp: ler Material/Flux: g Gas/Back Purge: onforming to WPS:	Acc   [x]	Rej -	N/A  [] [] [] [] [] [] [] [] [] [X] [X] [X]	Post-Weld Inspection  Welds Properly Completed:	Acc [] [] [] [] [] [] [] [] [] [] [] [] []	[x] [x] [x] [x]
100 % of all access	sible surfaces	[ ] Jo	int Preps	Inspection Require [ ] Root Pass FILL PASS		[]Back	(Gouge	[ ] Cover Pass	[x] Other	
Notes: Performed visual inspection rejectable indication found a			er instruction	s. This applies to 1-	3 panel	assemb	oly. Weld	d operator #683 performed pa	ss. There wa	as no

This is to certify that the pieces specified have been inspected in accordance with the specifications shown.

> **Inspector:** 712-W.MILLER Date: 02/07/2004





Page: 9 Date: 04/15/04 User ID: DURHAM

Quality Assurance Documentation for Part ID: SE121-001P 1-3 - Item: 25

Workorder: 64880/1-0 Sub:43 Op:80

	D	rawing ID: SE121-001P Rev: 0	INSPECTION INS	TRUC	TIONS	I	RESULTS	INS	PECTED	BY	
SHEET	ZONE	CHARACTERISTIC	RISTIC GAGE/EQUIP BY SA		SAMPL	SER#	DATA/REMARKS	INSP	VERFD	AUDIT	]
*				QA		4470	PANEL #1 +0.063 / -	522			A
							0.009 PANEL #3 +0.0		ĺ		ĺ
Ì		Profile Tolerance (+.188/060")			İ		57 / +0.007	İ			İ
(10)		(tack welded vessel)						02-07-0			
*				QA		J-1165	LESS THAN 1.01	522			A
Ì		Magnetic Permeability 1.01 Max.			İ			j	İ		ĺ
(20)		Record range (high / low)						02-07-0			

Page: 10 Date: 04/15/04 User ID: DURHAM

Quality Assurance Documentation for Part ID: SE121-001P 1-3 - Item: 26

Workorder: 64880/1-0 Sub:43 Op:90

	Drawing ID: SE121-001P Rev: 0		INSPECTION INS	TRUC	TIONS	]	RESULTS	INS	BY		
SHEET	ZONE	CHARACTERISTIC	GAGE/EQUIP	BY	SAMPL	SER#	DATA/REMARKS	INSP	VERFD	AUDIT	
*				QA			GAS SETTINGS (SHI	712			A
	İ	CWI / TEAM LEADER			j j		ELDING 40 PURGE 20)	j			İ
		VERIFY SHIELDING GAS						İ			ĺ
		AND PURGE GAS COMPLIANCE									
		PRIOR TO OPERATION START									
(10)		AND THROUGH COMPLETION						02-07-0			
*				QA			.093 DIA HEAT #	712			A
		CWI / TEAM LEADER					CB7996				
		VERIFY WELD FILLER MATERIAL COMP									
	ļ	PRIOR TO OPERATION START						ļ			
(20)		AND THROUGH COMPLETION						02-07-0			
*				QA			300 SERIES SS W/ SS	712			A
		CWI / TEAM LEADER					WOOL				
	ļ	VERIFY PURGE DAM MATERIAL COMPL						ļ			ļ
		PRIOR TO OPERATION START									
(30)		AND THROUGH COMPLETION						02-07-0			4
*				QA			WELDER # 683	712			A
	ļ	CWI / TEAM LEADER									
		VERIFY WELDER QUALIFICATIONS CO									
		PRIOR TO OPERATION START									
(40)		AND THROUGH COMPLETION						02-07-0			4
*				QA			ACEPT PER WPS 390-P	712			A
		CWI / TEAM LEADER					PPL .093 RANGE				
		VERIFY PARAMETER COMPLIANCE									
( <b>70</b> )		PRIOR TO OPERATION START						0.000			
(50)		AND THROUGH COMPLETION						02-07-0			



1458 E. 19th Street, Indianapolis, In 46218 TEL:(317)636-6433 FAX:(317)634-9420

**Inspector:** 712-W.MILLER

# **Nondestructive Test** Certification for Visual Inspection Quality Assurance Documentation for Part ID: SE121-001P 1-3 - Item: 27

Date of Inspection:02/07/2004				Type of	Material:	:625 I	NCC	NEL		NI	<b>)</b> T#: <b>7</b>	'943	
Stage of Inspection: [ ] Incoming Inspection [x] In-Process Inspection [ ] After Repair [ ] Final Inspection	Manufac [x] Weld [ ] Bar [ ] Forg	lment Stock	] [	s: ] Casting ] Plate ] Other	[ ] Machined [ ] Rough [x] Other					Test Being Run to:  [x] Router Instructions  [ ] Drawing  [ ] Test Plan  [ ] Technique Card	Heat Treated: [ ] Yes [x] No		
MTM Job Number: Resource ID: Part ID: Part Name: Serial Number:	Customer P.O.: S-04344-F Customer Unit/Plant:  Customer Inspection Plan: Test Step:					Test Results: Quantity Inspected: 1 Quantity Accepted: 1 Quantity Rejected: 0 Run Hours: 0.0							
-					MTM	I Spec N	umbei	:: N/A	E SECT	ection Criteria: TION V ARTICAL 6 PAR 6.29.1			
Inspection Magnification Used: Light Source Used:	8X												
Pre-Weld Inspection  Base Material Certs Filler Material Certs PQR/WPS WPQ Joint Preparation Fit-up Pre-Weld Cleaning Equip Condition/Calibr	: [] : [x] : [] : [] : []	Rej :	N/A   [x]	Prehea Proper Fill Shielding Welder Co		Femp: /Flux: Purge: WPS: Pass: Pass: Pass:	Acc   [x]   [x]   [x]   [x]   [x]   [x]   [x]   [x]   [x]   [x]   []   [	Rej [] [] [] [] [] [] [] [] [] [] []	N/A [] [] [] [] [] [] [] [] [x] [x]	Post-Weld Inspection  Welds Properly Completed:     Weld Surfaces:     Weld Dimensions:     Weld Contours:     Post-Weld Cleaning:     Distortion of Part:	[x] [] []	Rej [] [] [] [] []	N/A
100 % of all access	sible surfa	ices	[ ] Joi	nt Preps	Inspection R  [ ] Root I	Pass		[ ] Bad	ck Goug ′ 1-3	e [x] Cover Pass	[] Othe	ər	
Notes: PERFORMED THE VISUAL TASK. THERE WAS NO RE					SS ON THE II	NSED V	VELD	JOINT	OF ASS	SEMBLY 1-3 WELDER #683 P	ERFOR	.MED TI	HIS
This is to certify that the piec shown.	es specifi	ed have	been	inspected in	accordance	with the	spec	ification	ns	Walley Milley Lung	IL L MILLER 121701		

NDT003 User ID: LONAKER Date: 04/15/04  $n:\ \ mtmapps\ \ mtndtlpi.qrp$ Page: 5

Date: 02/07/2004



Page: 11 Date: 04/15/04 User ID: DURHAM

Quality Assurance Documentation for Part ID: SE121-001P 1-3 - Item: 28

Workorder: 64880/1-0 Sub:43 Op:100

	D	Prawing ID: SE121-001P Rev: 0	INSPECTION INS	TRUC	TIONS		RESULTS	INSPECTED BY			]
SHEET	ZONE	CHARACTERISTIC	GAGE/EQUIP	BY	SAMPL	SER#	DATA/REMARKS	INSP	VERFD	AUDIT	]
*		<u>△</u> .268"		QA		4470	PANEL #1 +0.008 / +	522			A
							0.087 PANEL #3 +0.0				
		Profile Tolerance (+.188/080")					23 / +0.072				ĺ
(10)		(tack welded vessel)						02-07-0			
*				QA		J-1165	LESS THAN 1.01	522			A
		Magnetic Permeability 1.01 Max.									
(20)		Record range (high / low)						02-07-0			

Page: 12 Date: 04/15/04 User ID: DURHAM

Quality Assurance Documentation for Part ID: SE121-001P 1-3 - Item: 29

Workorder: 64880/1-0 Sub:43 Op:110

	D	rawing ID: SE121-001P Rev: 0	INSPECTION INS	TRUC	TIONS	I	RESULTS	INS	PECTED	BY	]
SHEET	ZONE	CHARACTERISTIC	GAGE/EQUIP	BY	SAMPL	SER#	DATA/REMARKS	INSP	VERFD	AUDIT	
*				QA			PURGE SETTINGS (4	712			A
							0 SHIELDING 20 PURG				
		CWI / TEAM LEADER					E)				
	! !	VERIFY SHIELDING GAS									
ļ	!!!	AND PURGE GAS COMPLIANCE							ļ	 	
(10)		PRIOR TO OPERATION START AND THROUGH COMPLETION						02-09-0	ļ		
(10)		AND THROUGH COMPLETION		0.4			062 DIA HEAT # AVO				-
*		CWI / TEAM LEADER		QA			.062 DIA HEAT # AV8 128	712	ļ i		A
		VERIFY WELD FILLER MATERIAL COMP		<u> </u> 	 		128		 	[ [	
		PRIOR TO OPERATION START		! 					] 	 	
(20)		AND THROUGH COMPLETION						02-09-0		! 	
*				QA			300 SERIES MATERIAL	712			$\mathbf{A}$
		CWI / TEAM LEADER					W/ SS- WOOL				İ
İ		VERIFY PURGE DAM MATERIAL COMPL			İ					İ	İ
	!!!	PRIOR TO OPERATION START							ĺ		ĺ
(30)		AND THROUGH COMPLETION						02-09-0			]
*				QA			WELDER #683	712	ļ		A
ļ	!!!	CWI / TEAM LEADER									
ļ		VERIFY WELDER QUALIFICATIONS CO							i	 	
(40)		PRIOR TO OPERATION START AND THROUGH COMPLETION			 			02-09-0	 	 	
(40)		AND THROUGH COMPLETION		0.4			A CCEPTED DED 1/16 D				-
~				QA			ACCEPTED PER 1/16 D	/12	ļ		A
}		CWI / TEAM I FADED		 			IA (BACK GRING PASS		 		
		CWI / TEAM LEADER VERIFY PARAMETER COMPLIANCE					) WPS390			 	
1		PRIOR TO OPERATION START								 	
(50)		AND THROUGH COMPLETION						02-09-0			



1458 E. 19th Street, Indianapolis, In 46218 TEL:(317)636-6433 FAX:(317)634-9420

# Nondestructive Test Certification for Visual Inspection

Quality Assurance Documentation for Part ID: SE121-001P 1-3 - Item: 30

Date of Inspection:02/09/2004 Ty				Type of	Material:625	INC	ONEL	-	NI	)T#: <b>7</b>	952			
Stage of Inspection: [ ] Incoming Inspection [x] In-Process Inspection [ ] After Repair [ ] Final Inspection	] Incoming Inspection					Surface Condition:  [ ] Machined [ ] Rough [ x] Other  AS-WELDED  Test Being Run to: [ x] Router Instructions [ ] Drawing [ ] Test Plan [ ] Technique Card						ted:		
MTM Job Number: Resource ID: Part ID: Part Name: Serial Number:	Customer P.O.: S-04344-F Customer Unit/Plant:  Customer Inspection Plan:						Test Results: Quantity Inspected: 1 Quantity Accepted: 1 Quantity Rejected: 0  Run Hours: 0.0							
Customer Inspection Plan: Test Step: Revision: Material Test Number:		MTM Spec	Numbe	er: N/A	1E SECT	ection Criteria: FION V ARTICAL 6 SECTION 629.1								
Inspection Magnification Used: Light Source Used:	8X		:											
Pre-Weld Inspection  Base Material Certs Filler Material Certs PQR/WPS WPQ Joint Preparation Fit-up Pre-Weld Cleaning Equip Condition/Calibr	: [] :: [x] :: [] :: [x] :: [x]	Rej [] [] [] [] [] [] [] [] []	N/A   [x]	Prehed Proper Fill Shielding Welder Co	cess Inspection at/Interpass Temp: ler Material/Flux: g Gas/Back Purge: onforming to WPS:	Acc   [x]   [x]   [x]   [x]   []   [x]   []   [	Rej [] [] [] [] [] [] [] [] [] [] []	N/A [] [] [] [] [x] [x] [x]	Post-Weld Inspection Welds Properly Completed: Weld Surfaces: Weld Dimensions: Weld Contours: Post-Weld Cleaning: Distortion of Part:	[x] [] []	Rej [] [] [] []	N/A		
100 % of all access	sible sur	faces	[ ] Jo	int Preps	Inspection Require [ ] Root Pass BACK GRIND / RC		[x] Ba	ck Gouç	ge [] Cover Pass	[ ] Othe	er			
Notes: PERFORMED THE INSPECT										OR #68:	3			

This is to certify that the pieces specified have been inspected in accordance with the specifications shown.

Inspector: 712-W.MILLER Date: 02/09/2004





Page: 13 Date: 04/15/04

Date: 04/15/04 User ID: DURHAM

Quality Assurance Documentation for Part ID: SE121-001P 1-3 - Item: 31

Workorder: 64880/1-0 Sub:43 Op:120

	D	Prawing ID: SE121-001P Rev: 0	INSPECTION INS	TRUC	TIONS		RESULTS	INSPECTED BY			]
SHEET	ZONE	CHARACTERISTIC	GAGE/EQUIP	BY	SAMPL	SER#	DATA/REMARKS	INSP	VERFD	AUDIT	]
*		<u>.288"</u>		QA		4470	PANEL #1 -0.022 / +	522			A
							0.033 PANEL #3 -0.0				
İ		Profile Tolerance (+.188/100")			j j		27 / +0.041		İ		ĺ
(10)		(tack welded vessel)						02-09-0			
*				QA		J-1165	LESS THAN 1.01	522			A
ĺ		Magnetic Permeability 1.01 Max.			İ				İ		ĺ
(20)		Record range (high / low)						02-09-0			

Page: 14 Date: 04/15/04 User ID: DURHAM

Quality Assurance Documentation for Part ID: SE121-001P 1-3 - Item: 32

Workorder: 64880/1-0 Sub:43 Op:130

	D	Prawing ID: SE121-001P Rev: 0	INSPECTION INS	TRUC	TIONS	]	RESULTS	INS	PECTED	BY	
SHEET	ZONE	CHARACTERISTIC	GAGE/EQUIP	BY	SAMPL	SER#	DATA/REMARKS	INSP	VERFD	AUDIT	
*				QA			GAS SETTINGS (PURG	712			A
		CWI / TEAM LEADER					E 20 SHIELDING 40)				
		VERIFY SHIELDING GAS		]							
		AND PURGE GAS COMPLIANCE		ļ							
		PRIOR TO OPERATION START		ļ							
(10)		AND THROUGH COMPLETION						02-09-0			
*				QA			.093 DIA HEAT # CB7	712			A
		CWI / TEAM LEADER		]			996				
		VERIFY WELD FILLER MATERIAL COMP		ļ			[				
		PRIOR TO OPERATION START		ļ			[		ļ		
(20)		AND THROUGH COMPLETION						02-09-0			
*				QA			300 SERIES W/ SS -W	712			A
		CWI / TEAM LEADER		ļ			OOL		ļ		
		VERIFY PURGE DAM MATERIAL COMPL		ļ					ļ		
		PRIOR TO OPERATION START					ļ				
(30)		AND THROUGH COMPLETION						02-09-0			_
*				QA			WELDER #683	712			A
		CWI / TEAM LEADER		ļ					ļ		
		VERIFY WELDER QUALIFICATIONS CO		ļ			[		ļ		
		PRIOR TO OPERATION START									
(40)		AND THROUGH COMPLETION						02-09-0			1
*				QA			ACCEOT PER WPS 390	712			A
		CWI / TEAM LEADER		ļ			W/ 093 DIA WIRE		ļ		
		VERIFY PARAMETER COMPLIANCE		ļ							
		PRIOR TO OPERATION START									
(50)		AND THROUGH COMPLETION						02-09-0			



1458 E. 19th Street, Indianapolis, In 46218 TEL:(317)636-6433 FAX:(317)634-9420

### **Nondestructive Test** Certification for Visual Inspection Quality Assurance Documentation for Part ID: SE121-001P 1-3 - Item: 33

<b>Date of Inspection:</b> 0	2/09/2004		Type of	Material:62	5 INC	ONEL	-	NI	)T#: <b>7</b>	959	
Stage of Inspection: [ ] Incoming Inspection [x] In-Process Inspection [ ] After Repair [ ] Final Inspection	Manufacturin [x] Weldmen [ ] Bar Stoc [ ] Forging	t [ k [	ss:  ] Casting ] Plate ] Other	Surface [ ] Mar [ ] Rou [x] Oth AS- WE	ıgh ıer	on:		Test Being Run to:  [x] Router Instructions  [ ] Drawing  [ ] Test Plan  [ ] Technique Card	[]	at Treat   Yes   No	ed:
MTM Job Number: Resource ID: Part ID:	230-FABRICA SE121-001P 1 PANEL 1-3 SL	TION - W -3		Quantity Insp Quantity Acc Quantity Re	epted:	1 1 0 0.0			·		
Customer Inspection Plan: Test Step: Revision: Material Test Number:				MTM Spe	c Numbe	er: N/A	/IE SECT	ection Criteria: TON V ARTICAL 6 SECTION 6.29.1			
Inspection Magnification Used: Light Source Used:		1:									
Pre-Weld Inspection  Base Material Certs Filler Material Certs PQR/WPS WPQ Joint Preparation Fit-up Pre-Weld Cleaning Equip Condition/Calibr	: [] [] : [x] [] : [] [] : [x] [] : [x] []	- N/A [x] [x] [x] [x] [x] [x] [x] [x] [x]	Prehed Proper Fill Shielding Welder Co	eess Inspection at/Interpass Templer Material/Fluz g Gas/Back Purge informing to WPS Root Pass Fill Pass Cover Pass nterpass Cleaning	x:       [x]         x:       [x]         x:       [x]         x:       [x]         x:       [x]         x:       [x]         x:       [x]         x:       [x]	Rej [] [] [] [] [] [] [] [] [] [] [] [] []	N/A [] [] [] [x] [x] [x] [x] [x]	Post-Weld Inspection Welds Properly Completed: Weld Surfaces: Weld Dimensions: Weld Contours: Post-Weld Cleaning: Distortion of Part:	Acc [] [x] [] []	Rej [] [] [] [] []	N/A
100 % of all access	sible surfaces	[ ] Jo	int Preps	Inspection Requi	5	[]Ba	ck Goug DE)	e [x] Cover Pass	[ ] Othe	∍r	
Notes: PERFORMED THE INSPEC W.P.S.390 NO REJECTABL								DR 683 PERFORMED THE WE 3 ASSEMBLY.	LDING	PER	
This is to certify that the niec	es specified h	wa haan	inspected in	accordance with	the sne	rification	ne				

shown.

**Inspector:** 712-W.MILLER Date: 02/09/2004



Page: 15 Date: 04/15/04 User ID: DURHAM

Quality Assurance Documentation for Part ID: SE121-001P 1-3 - Item: 34

Workorder: 64880/1-0 Sub:43 Op:140

	D	Prawing ID: SE121-001P Rev: 0	INSPECTION INS	TRUC	TIONS	]	RESULTS	INS	PECTED	BY	
SHEET	ZONE	CHARACTERISTIC	GAGE/EQUIP	BY	SAMPL	SER#	DATA/REMARKS	INSP	VERFD	AUDIT	
*		△ .308"		QA		4470	P #1 (W +0.006/-0.0	522			A
							49)( F +0.079/-0.00	İ	İ		ĺ
İ					İ		2)-P#3 (W +0.026/-0	İ	İ		ĺ
İ					j j		.047)(F +0.088/+0.0	İ	İ		ĺ
j		Profile Tolerance (+.188/120")			j j		02)	İ	j		ĺ
(10)		(tack welded vessel)						02-09-0			
*				QA		J-1165	LESS THAN 1.01	522			A
İ		Magnetic Permeability 1.01 Max.						İ			
(20)		Record range (high / low)						02-09-0			

64880 PF	PL NCS	( PVVS INS	PECTION REC	CORD			Inspection	on Drawing	Number:	SE121-001	P-1MTM	Rev: 0B
Inspection	n type: Fo	rmed Panel	Interpass (	#) <b>/</b>	After str	uct	ural welding	After w	elding Port	Final Ins	pection	
Part # / P	anel#: S	E121-001P	PANEL #1				70 / J-1009			Date of Ins		2/10/04
Point	Profile	Material	Magnetic	Surface	Inspecto	or	Point	Profile	Material	Magnetic	Surface	Inspector
Number	Deviation	Thickness	Permeability	Finish	Initials		Number	Deviation		Permeabili		Initials
1	0.050	0.377	LESS THAN 1.01	N/A			44	0.070	0.384	LESS THAN 1.01	N/A	
2	0.037	0.378	LESS THAN 1.01	N/A	Qu'i	$\vdash$	45	0.074	0.383	LESS THAN 1.01	N/A	<del>(***)</del>
3	0.024	0.378	LESS THAN 1.01	N/A	7		46	0.075	0.382	LESS THAN 1.01	N/A	<b>—</b>
4	0.014	0.379	LESS THAN 1.01	N/A	Π		47	0.073	0.381	LESS THAN 1.01	N/A	<del>  7</del>
5	0.006	0.378	LESS THAN 1.01	N/A			48	0.069	0.382	LESS THAN 1.01	N/A	
6	-0.002	0.379	LESS THAN 1.01	N/A			49	0.063	0.383	LESS THAN 1.01	N/A	
7	-0.006	0.378	LESS THAN 1.01	N/A			50	0.057	0.381	LESS THAN 1.01	N/A	
8	-0.013	0.378	LESS THAN 1.01	N/A			51	0.053	0.382	LESS THAN 1.01	N/A	
9	-0.017	0.379	LESS THAN 1.01	N/A			52	0.048	0.382	LESS THAN 1.01	N/A	
10	-0.020	0.380	LESS THAN 1.01	N/A			53	0.043	0.381	LESS THAN 1.01	N/A	
11	-0.021	0.379	LESS THAN 1.01	N/A			54	0.040	0.382	LESS THAN 1.01	N/A	
12	-0.019	0.378	LESS THAN 1.01	N/A			55	0.045	0.378	LESS THAN 1.01	N/A	
13	-0.014	0.380	LESS THAN 1.01	N/A			56	0.052	0.379	LESS THAN 1.01	N/A	
14	-0.002	0.380	LESS THAN 1.01	N/A	<b>└</b>		57	0.051	0.382	LESS THAN 1.01	N/A	
15	0.016	0.381	LESS THAN 1.01	N/A	1		58	0.045	0.380	LESS THAN 1.01	N/A	
16	0.031	0.380	LESS THAN 1.01	N/A	$\vdash$		59	0.035	0.382	LESS THAN 1.01	N/A	
17	0.035	0.379	LESS THAN 1.01	N/A	<del>                                     </del>		60	0.059	0.381	LESS THAN 1.01	N/A	
18	0.028	0.380	LESS THAN 1.01	N/A	$\vdash$		61	0.076	0.383	LESS THAN 1.01	N/A	
19	0.017	0.381	LESS THAN 1.01	N/A	$\vdash$		62	0.063	0.384	LESS THAN 1.01	N/A	<del></del>
20 21	0.010	0.382	LESS THAN 1.01	N/A	<del>                                     </del>		63	0.031	0.384	LESS THAN 1.01	N/A	
22	0.006	0.383	LESS THAN 1.01	N/A N/A			64	0.016	0.383	LESS THAN 1.01	N/A	
23	0.005 0.003	0.381	LESS THAN 1.01	N/A N/A	1		65	0.081	0.380	LESS THAN 1.01	N/A	<del></del>
24	-0.002	0.381	LESS THAN 1.01 LESS THAN 1.01	N/A	<del>                                     </del>	_	66 67	0.073	0.382	LESS THAN 1.01	N/A	
25	-0.005	0.381	LESS THAN 1.01	N/A	<del>                                     </del>		68	0.067	0.384	LESS THAN 1.01	N/A	
26	-0.003	0.379	LESS THAN 1.01	N/A	<del> </del>		69	0.005	0.382 0.385	LESS THAN 1.01	N/A	<del></del>
27	-0.002	0.379	LESS THAN 1.01	N/A	<del>                                     </del>		70	0.062	0.385	LESS THAN 1.01	N/A N/A	+
28	-0.002	0.376	LESS THAN 1.01	N/A	<del>                                     </del>	_	71	0.067	0.382	LESS THAN 1.01	N/A	<del>-  </del>
29	-0.014	0.374	LESS THAN 1.01	N/A	<del>                                     </del>		72	0.104	0.381	LESS THAN 1.01 LESS THAN 1.01	N/A	<del></del>
30	-0.027	0.380	LESS THAN 1.01	N/A	<del>                                     </del>		73	0.104	0.384	LESS THAN 1.01	N/A	<del>-  </del>
31	-0.036	0.382	LESS THAN 1.01	N/A	<del>                                     </del>		74	0.084	0.383	LESS THAN 1.01	N/A	
32	-0.039	0.383	LESS THAN 1.01	N/A	<del>                                     </del>		75	0.067	0.383	LESS THAN 1.01	N/A	<del>                                     </del>
33	-0.027	0.382	LESS THAN 1.01	N/A	<del>                                     </del>		76	0.082	0.383	LESS THAN 1.01		<del></del>
34	0.023	0.383	LESS THAN 1.01	N/A	<del>                                     </del>		77	0.069	0.382	LESS THAN 1.01	<del></del>	<del></del>
35	0.026	0.384	LESS THAN 1.01	N/A	<del>                                     </del>		78	0.059	0.381	LESS THAN 1.01		+ +-
36	0.029	0.384	LESS THAN 1.01	N/A	<del>                                     </del>	-	79	0.034	0.379	LESS THAN 1.01		<del>                                     </del>
37	0.029	0.385	LESS THAN 1.01	N/A	<del>  -</del>		80	0.047	0.380	LESS THAN 1.01		<del>-                                     </del>
38	0.029	0.384	LESS THAN 1.01	N/A	<del>                                     </del>		81	0.094	0.382	LESS THAN 1.01		<del>     </del>
39	0.035	0.383	LESS THAN 1.01	N/A	<del>     </del>		82	0.050	0.385	LESS THAN 1.01		<del>-   -  </del>
40	0.048	0.385	LESS THAN 1.01	N/A			83	0.064	0.384	LESS THAN 1.01	N/A	<del>                                      </del>
41	0.056	0.385	LESS THAN 1.01	N/A	Y		84	0.049	0.384	LESS THAN 1.01	N/A	
42	0.063	0.384	LESS THAN 1.01	N/A	(42)	ì.	85	0.026	0.385	LESS THAN 1.01	N/A	
43	0.067	0.385	LESS THAN 1.01	N/A	(4)		86	0.081	0.381	LESS THAN 1.01		

			PECTION REC				on Drawing				Rev: 0B
Inspectio	n type: Foi	med Panel	Interpass (	k (	After struct	ural welding	After w	elding Port	Final Ins	pection	
		E121-001P I	PANEL #1	Gage/St	d S/N(s): 44	70 / J-1008	9-NDT / J-11	165	Date of Ins	pection: 0	2/10/04
	Profile	Material	Magnetic	Surface	Inspector	Point	Profile	Material	Magnetic		Inspector
Number	Deviation	Thickness	Permeability	Finish	Initials	Number	Deviation	Thickness	Permeabili		Initials
87	0.044	0.384	LESS THAN 1.01	N/A	477	126		Ī		<u> </u>	<del></del>
88	0.007	0.383	LESS THAN 1.01	N/A		127			"		<del>                                     </del>
89	0.064	0.378	LESS THAN 1.01	N/A	Ā	128					
90	0.047	0.384	LESS THAN 1.01	N/A		129					
91	0.032	0.384	LESS THAN 1.01	N/A		130					
92	0.031	0.383	LESS THAN 1.01	N/A		131					- T-
93	0.035	0.382	LESS THAN 1.01	N/A	¥	132			,		
94	0.030	0.384	LESS THAN 1.01	N/A		133					
95	0.030	0.381	LESS THAN 1.01	N/A	(4),4	134	<u> </u>				
96						135	ļ				
97						136	<u> </u>				
98				<u> </u>	_	137					
99						138	<u> </u>				
100						139				ļ	<u> </u>
102			<u> </u>	<u> </u>		140	-	<del> </del>			
102						141	<u> </u>				
104						142	<u> </u>				
105			<u> </u>	-	<u> </u>	144	<u> </u>	<del> </del>			<del>                                     </del>
106				-		145	1	<del> </del>			<del></del>
107		<u> </u>		<del>                                     </del>		146	<del> </del>	<u> </u>		<del> </del>	<del>- </del>
108						147		-	_	-	<del></del>
109			· -			148	<del>                                     </del>	<del> </del>			<del></del>
110				-		149	<del> </del>	+	<del></del>		-
111			1			150		<del>                                     </del>	<u>†                                    </u>		<del></del>
112					Ì	151	<del>                                     </del>		<del>                                     </del>	<del>                                     </del>	<del>                                     </del>
113	"					152		<u> </u>	·	<del> </del>	<del>                                     </del>
114		<u> </u>				153		<u> </u>	<del></del>		7
115						154			<del>                                     </del>	<b>1</b>	
116						155				<del></del>	
117						156				†	
118						157	-				1
119						158	1		Î		
120						159			" "		
121						160				<b>1</b>	1
122						161					T
123						162					1
124						163					
125						164					

			PECTION REC				on Drawing		SE121-001	P-1MTM	Rev: 0B
nspectio	n type: Fo	rmed Panel	Interpass (				After we		Final Ins		
art#/F	anei#: S	E121-001P	PANEL #3	Gage/St	d S/N(s): 44	470 / J-1009	-NDT / J-11	65	Date of Ins	pection: 0	2/10/04
oint	Profile	Material	Magnetic	Surface	Inspector	Point	Profile	Material	Magnetic	Surface	Inspector
lumber	Deviation	Thickness	Permeability	Finish	Initials	Number	Deviation	<b>Thickness</b>	Permeabili	tFinish	Initials
1	0.032	0.379	LESS THAN 1.01	N/A		44	-0.036	0.382	LESS THAN 1.01	N/A	(400)
2	0.031	0.378	LESS THAN 1.01	NA		45	-0.040	0.381	LESS THAN 1.01	NA	
3	0.030	0.380	LESS THAN 1.01	N/A		46	-0.039	0.380	LESS THAN 1.01	N/A	A
4	0.027	0.380	LESS THAN 1.01	N/A	T	47	-0.035	0.380	LESS THAN 1.01	N/A	7
5	0.025	0.381	LESS THAN 1.01	N/A		48	-0.028	0.382	LESS THAN 1.01	N/A	
6	0.023	0.380	LESS THAN 1.01	N/A		49	-0.022	0.385	LESS THAN 1.01	N/A	
7	0.019	0.381	LESS THAN 1.01	N/A		50	-0.012	0.383	LESS THAN 1.01	N/A	
8	0.012	0.380	LESS THAN 1.01	N/A		51	0.081	0.382	LESS THAN 1.01	N/A	
9	0.007	0.379	LESS THAN 1.01	N/A		52	0.083	0.382	LESS THAN 1.01	N/A	
10	0.007	0.379	LESS THAN 1.01	N/A		53	0.080	0.384	LESS THAN 1.01	N/A	
11	0.003	0.378	LESS THAN 1.01	N/A		54	0.041	0.381	LESS THAN 1.01	N/A	
12	0.002	0.378	LESS THAN 1.01	N/A		55	0.022	0.385	LESS THAN 1.01	N/A	
13	0.000	0.378	LESS THAN 1.01	N/A		56	0.085	0.384	LESS THAN 1.01	N/A	
14	0.000	0.378	LESS THAN 1.01	N/A		57	0.061	0.381	LESS THAN 1.01	N/A	
15	0.003	0.377	LESS THAN 1.01	N/A	<u> </u>	58	0.069	0.384	LESS THAN 1.01	N/A	
16	0.008	0.378	LESS THAN 1.01	N/A		59	0.117	0.385	LESS THAN 1.01	N/A	
17	0.013	0.378	LESS THAN 1.01	N/A	l (	60	0.098	0.384	LESS THAN 1.01	N/A	
18	0.069	0.378	LESS THAN 1.01	N/A		61	0.092	0.378	LESS THAN 1.01	N/A	
19	0.065	0.381	LESS THAN 1.01	N/A		62	0.100	0.379	LESS THAN 1.01	N/A	
20	0.056	0.380	LESS THAN 1.01	N/A		63	0.098	0.379	LESS THAN 1.01	N/A	
21	0.042	0.380	LESS THAN 1.01	N/A	1	64	0.041	0.380	LESS THAN 1.01	N/A	
22	0.029	0.381	LESS THAN 1.01	N/A		65	0.061	0.380	LESS THAN 1.01	N/A	
23	0.018	0.380	LESS THAN 1.01	N/A		66	0.102	0.383	LESS THAN 1.01	N/A	$\top$
24	0.008	0.380	LESS THAN 1.01	N/A		67	0.102	0.383	LESS THAN 1.01	N/A	
25	0.000	0.381	LESS THAN 1.01	N/A	LL	68	0.068	0.379	LESS THAN 1.01	N/A	
26	-0.003	0.381	LESS THAN 1.01	N/A		69	0.114	0.379	LESS THAN 1.01	N/A	
27	-0.006	0.380	LESS THAN 1.01	N/A		70	0.091	0.381	LESS THAN 1.01	N/A	
28	-0.005	0.380	LESS THAN 1.01	N/A		71	0.069	0.379	LESS THAN 1.01	N/A	
29	-0.005	0.381	LESS THAN 1.01	N/A		72	0.008	0.378	LESS THAN 1.01	N/A	
30	-0.005	0.380	LESS THAN 1.01	N/A		73	0.078	0.384	LESS THAN 1.01	N/A	
31	-0.004	0.380	LESS THAN 1.01	N/A		74	0.092	0.385	LESS THAN 1.01	N/A	
32	-0.004	0.379	LESS THAN 1.01	N/A		75	0.048	0.383	LESS THAN 1.01	N/A	
33	-0.003	0.380	LESS THAN 1.01	N/A	Ţ	76	0.045	0.383	LESS THAN 1.01		
34	-0.004	0.380	LESS THAN 1.01			77	0.089	0.379	LESS THAN 1.01		
35	-0.004	0.380	LESS THAN 1.01	+		78	0.085	0.382	LESS THAN 1.01	N/A	
36	-0.003	0.381	LESS THAN 1.01	<del></del>		79	0.059	0.381	LESS THAN 1,01	N/A	
37	-0.002	0.382	LESS THAN 1.01			80	0.013	0.382	LESS THAN 1,01	N/A	
38	-0.004	0.380	LESS THAN 1.01			81	0.050	0.381	LESS THAN 1.01	N/A	
39	-0.007	0.381	LESS THAN 1.01	N/A		82	0.024	0.380	LESS THAN 1.01	N/A	
40	-0.012	0.381	LESS THAN 1.01	N/A	L	83	0.044	0.379	LESS THAN 1.01		
41	-0.018	0.381	LESS THAN 1.01		Y	84	0.075	0.383	LESS THAN 1.01	N/A	
42	-0.026	0.381	LESS THAN 1.01	1	40.	85	0.057	0.385	LESS THAN 1.01	N/A	(42)
43	-0.032	0.382	LESS THAN 1.01	N/A	<del>(45,44)</del>	86	0.018	0.386	LESS THAN 1.01	N/A	<del>  (3;•)</del>

			PECTION REC			Inspect	on Drawing	Number:	<b>SE</b> 121-001	P-1MTM	Rev: 0B
			Interpass (		After struc	tural weldin	After w				
		E121-001P					-NDT / J-1		Date of Ins		2/10/04
	Profile	Material	Magnetic		•	Point	Profile	Material	Magnetic		Inspector
			Permeability		Initials	Number	Deviation	Thickness	Permeabilit	Finish	Initials
87	0.039		LESS THAN 1.01	N/A	9704	126					
88	0.038		LESS THAN 1.01	N/A		127		<u> </u>			
89	-0.022		LESS THAN 1.01	N/A		128					
90	0.076		LESS THAN 1.01	N/A		129					
91	0.055		LESS THAN 1.01	N/A	<u> </u>	130	<u> </u>		ļ		
92	0.071		LESS THAN 1.01	N/A		131			_		
93	0.060		LESS THAN 1.01	N/A		132	ļ				
94	0.059	0.381	LESS THAN 1.01	N/A	<del>                                     </del>	133					
95	0.065	0.383	LESS THAN 1.01	N/A		134	<u> </u>				
96	0.031	0.382	LESS THAN 1.01	N/A	-	135	<del>                                     </del>		ļ		<u> </u>
97	0.014	0.379	LESS THAN 1.01	N/A	100	136	<u> </u>	ļ	<del> </del>		
98 99	0.000	0.381	LESS THAN 1.01	N/A	35	137	<del> </del>	<u> </u>			<del></del> '
100				<u> </u>		138					+
100		·	<u> </u>			139	<del>                                     </del>		<del> </del>		+
102		—— <i>-</i>				140 141	<del> </del>	<del> </del>			
103					<del>                                     </del>	142	<del> </del>	1	-		_
103		-		-	<del>                                     </del>	143	<del> </del>		<del> </del>		<del>-</del>
105						144	+		-		+
106					<del>                                     </del>	145	+			<u> </u>	
107		<u></u>	<del></del>			146				<u> </u>	<del></del>
108		<b>i</b>			<del>                                     </del>	147	<del>                                     </del>	1	<del>                                     </del>		+
109						148	+	<u> </u>			+
110				<u> </u>		149	<u> </u>				1
111						150					-
112					†	151					
113						152		"	<del>                                     </del>		<del>                                     </del>
114						153			İ		<del>                                      </del>
115	<u></u>					154				Î	1
116						155					
117						156				<u> </u>	
118						157					
119						158					
120						159					
121						160					
122						161					
123						162					
124						163					
125						164					

Page: 16 Date: 04/15/04 User ID: DURHAM

Quality Assurance Documentation for Part ID: SE121-001P 1-3 - Item: 37

Workorder: 64880/1-0 Sub:43 Op:160

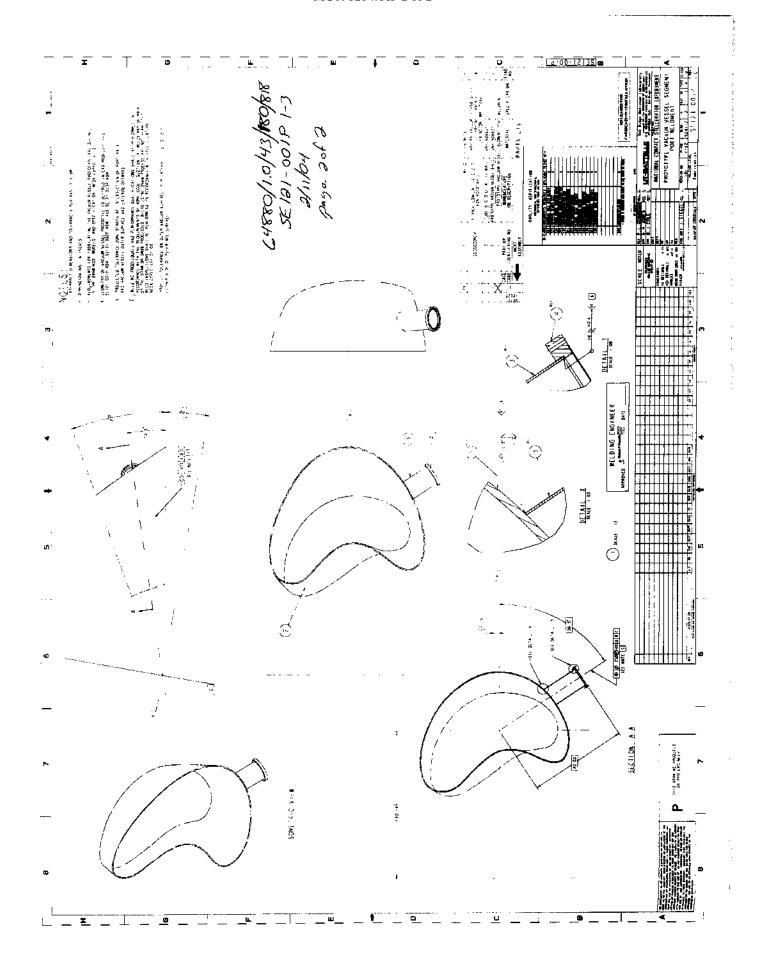
	D	rawing ID: SE121-001P Rev: 0	INSPECTION INS	TRUC	TIONS	I	RESULTS	INS	PECTED	BY	
SHEET	ZONE	CHARACTERISTIC	GAGE/EQUIP	BY	SAMPL	SER#	DATA/REMARKS	INSP	VERFD	AUDIT	]
*		△ .328"		QA		4470	PANEL #1 +0.140 / -	522			A
							0.039 PANEL #3 +0.1		ĺ		ĺ
İ		Profile Tolerance (+.188/120")			j j		17 / -0.040	İ	İ		İ
(10)		(tack welded vessel)						02-11-0			╛
*				QA		J-1165	LESS THAN 1.01	522			A
İ	İ	Magnetic Permeability 1.01 Max.						j	j	İ	
(20)		Record range (high / low)						02-11-0			

					WIC090214.	111 1012	
MG	S			-	MQS W	0, <u># 37/-</u> Custome	DATE: 3/11/04  or: Major 7001 + Machine  1458 E. 1925 St.
	530 Indi Pho	7 We kanar xne: 3	- et 8611 20 <b>83, 1</b> 1	<b>ction</b> , h Street N 46268 2-8196 798	, Inc.	Job Loca	
SESSAL NO. or PIEC	E NO.: /	48	TO/	1.0/4	3/180/818		TECHNIQUE DATA
Weld No.	Tr.	ACC.	REJ.	CODE	REMARKS	,	Inspection Specification: ASME VIII dix 1 cm51
	0-/	V					Acceptance Standard: 15/16 VIII JW. 1 VW-51
	2-3	1	-	·	<del> </del>		RT Procedure No.:20.A.100
<del></del>	<del></del>	· V					RT Technique Used Below:
							A SOURCE PENE.
							B
							© **SOURCE
							SOURCE E SOURCE
	<del>                                     </del>						SOURCE POSITIONED PENE, IN CENTER OF PIPE
<del>-</del>				<del>- -</del>			MATERIAL: 625 Inconel
							PIPE SIZE: MALL THICKNESS: .375"
	-						MET IN PROCESSION OF AREA OF AREA
	<del></del> -				-	···	SOURCE: ISOTOPE: 77.79 CIRCLE: 29 KVP/MA: 1/4 PHYSICAL SIZE: 154" EXPOSURE TIME: 1:25 SFD: 12" FILM/OBJECT INCHES: CONTACT
	+-			<u> </u>			PHYSICAL SIZE: ,/54"
	-				<del> </del>		FILM/OR FOT INCHES COOTACT
							GEOMETRIC LINSHARPNERS: \$,020"
							PENETRAMETER: TYPE SIZE: ASTM 18
	1						GEOMETRIC UNSHARPNESS: 200" PENETRAMETER: TYPE SIZE: ASTM 18 MATERIAL: PLACEMENT: 55 SHIMS: MATERIAL: MATE
	+				<u>                                      </u>		SHIMS: MATERIAL:
	+	<u>.</u>	-		<del></del>		MARKER/PK.18911!
							HLM: BRAND: Kodak TYPE: HA SIZE: 4.5" x 17" LOAD: 5704/2
							SIZE: 4.5 "X 17" LOAD: 5/2012.  EMULSION(S)#: N/A  SCREENS: FRONT: 200" BACKING: N/A
							SCREENS: FRONT: 200" BACK: 2008" BACKING: A/A
	+						VIEWING: SINGLE: DOUBLE:
<del></del>			$\dashv$		<u> </u>		DENSITY (PEN.)
· · ·	-		-	<u> </u>			DENSITY (WELD) MIN/MAX: 20-4.0

CODE P - Porcetty SI - Stag Inclusions
C - Crack BT - Burn Through
F - Incomplete Fusion MT - Melt Through
P - Incomplete Penetration
S - Surface

Ti - Tungsten Inclusion CV-- Roof Concavity CX - Roof Convexity OX-- Oxidation

1. Robert wear 201/5715
RADIOGRAPHER
1. Robert wear 15 for 15
NTERPRETER D. Policy 2/1/04



Page: 17 Date: 04/15/04 User ID: DURHAM

Quality Assurance Documentation for Part ID: SE121-001P 2-5 - Item: 40

Workorder: 64880/1-0 Sub:45 Op:10

	D	Drawing ID: SE121-001P Rev: 0	INSPECTION IN	STRUC	TIONS		RESULTS	INS	SPECTED	BY	
SHEET	ZONE	CHARACTERISTIC	GAGE/EQUIP	BY	SAMPL	SER#	DATA/REMARKS	INSP	VERFD	AUDIT	1
*		Verify Panel Joint Alignment Weld Seam # 2-5		MFG		J1149	CONTOUR FIT UP MAX .010	712	712		A
(10)		(.02" Max)		CWI				02-12-0	02-12-0		
*		Verify Panel / Rest Stop Position		MFG		J-1149	MAX GAP OF PANEL 2 .060	712			A
(20)		Panel #2 (009" Gap)						02-12-0			Ĺ
*		Verify Panel / Rest Stop Position		MFG		J-1149	MAX. GAP OF PANEL # 5 .062	712			A
(30)		Panel #5 (009" Gap)						02-12-0			
*		CWI / TEAM LEADER VERIFY SHIELDING GAS AND PURGE GAS COMPLIANCE PRIOR TO OPERATION START		QA			GAS SETTINGS ( 40 S HIELDING 20 PURGE)	712			A
(40)		AND THROUGH COMPLETION						02-12-0			
*		CWI / TEAM LEADER VERIFY WELD FILLER MATERIAL COMP PRIOR TO OPERATION START		QA			.062 DIA HEAT # AV8 128	712			A
(50)		AND THROUGH COMPLETION						02-12-0			Ĺ
*		CWI / TEAM LEADER VERIFY PURGE DAM MATERIAL COMPL PRIOR TO OPERATION START		QA			300 SERIES SS W/ SS WOOL	712			A
(60)		AND THROUGH COMPLETION						02-12-0		 	
*		CWI / TEAM LEADER VERIFY WELDER QUALIFICATIONS CO PRIOR TO OPERATION START		QA			WELDER #683 PERFOR ED WELDING				A
(70)		AND THROUGH COMPLETION						02-12-0			4
*				QA			ACCEPT PER WPS 390	712			A



Page: 18 Date: 04/15/04 User ID: DURHAM

	•				USCI ID.	DUMIN	141
	CWI / TEAM LEADER						
	VERIFY PARAMETER COMPLIANCE						
	PRIOR TO OPERATION START						
(80)	AND THROUGH COMPLETION			02-12-0			

64680 P	PPL NCS	X PVVS INS	PECTION REC	CORD			Inspection	on Drawing	Number:	SE121-001	P-1MTM	Rev: 0B
Inspectio	n type: Fo	xmed Panel	Interpass (	#78(X.)	After st	tructu	ural welding		elding Port			
		E121-001P						J-1165 / 44		Date of ins		2/12/04
Point	Profile	Material	Magnetic	Surface			Point		Material	Magnetic		Inspector
Number	Deviation	Thickness	Permeability	Finish	initials		Number	Deviation		Permeabili		Initials
1	0.017	0.386	LESS THAN 1.01	N/A	497	2	44	0.024	0.391	LESS THAN 1.01	N/A	
2	0.023	0.387	LESS THAN 1.01	N/A		フ	45	0.019	0.408	LESS THAN 1.01	N/A	(4)
3	0.028	0.386	LESS THAN 1.01	N/A	À		46	0.008	0.385	LESS THAN 1.01	N/A	
4	0.034	0.385	LESS THAN 1.01	N/A			47	0.060	0.391	LESS THAN 1.01	N/A	7
5	0.041	0.383	LESS THAN 1.01	N/A			48	0.054	0.379	LESS THAN 1,01	N/A	
6	0.049	0.383	LESS THAN 1.01	N/A			49	0.126	0.380	LESS THAN 1.01	N/A	
7	0.053	0.382	LESS THAN 1.01	N/A			50	0.068	0.379	LESS THAN 1.01	N/A	
8	0.059	0.383	LESS THAN 1.01	N/A	$oldsymbol{ol}oldsymbol{ol}oldsymbol{oldsymbol{oldsymbol{ol}oldsymbol{ol}oldsymbol{ol}oldsymbol{ol{ol}}}}}}}}}}}}}}}}$		51	0.116	0.379	LESS THAN 1.01	N/A	
9	0.066	0.387	LESS THAN 1.01	N/A		—∦	52	0.061	0.382	LESS THAN 1.01	N/A	
10	0.072	0.383	LESS THAN 1.01	N/A	<b>├</b>		53	0.066	0.386	LESS THAN 1.01	N/A	
11	0.072	0.387	LESS THAN 1.01	N/A	$\vdash$		54	0.053	0.384	LESS THAN 1.01	N/A	<b>Y</b>
12	0.067	0.387	LESS THAN 1.01	N/A	$\vdash$		55	0.031	0.385	LESS THAN 1.01	N/A	
13	0.059	0.387	LESS THAN 1.01	N/A	$\longmapsto$		56	0.055	0.389	LESS THAN 1.01	N/A	(26;
14 15	0.053	0.386	LESS THAN 1.01	N/A	<del>                                     </del>	∦	57					$\perp$
16	0.039	0.389	LESS THAN 1.01	N/A	$\vdash$		58	<b></b>				4
17	0.027	0.385 0.386	LESS THAN 1.01	N/A	$\vdash$	∦	59			<u> </u>	ļ	
18	0.017	0.385	LESS THAN 1.01	N/A N/A	<del>                                     </del>	∦	60 61	<del></del>	-			<b></b>
19	0.007	0.383	LESS THAN 1.01 LESS THAN 1.01	N/A N/A	┯╌╌	∦	62				<del>                                     </del>	1
20	0.007	0.385	LESS THAN 1.01	N/A	┼	∦	63				<u> </u>	+
21	0.000	0.386	LESS THAN 1.01	N/A	<del>                                     </del>	┉╢	64			<del></del>		+
22	-0.005	0.384	LESS THAN 1.01	N/A	<del>                                     </del>	┈╢	65	<u> </u>			···-	+
23	-0.006	0.384	LESS THAN 1.01	N/A	<del>                                     </del>	┈╢	66				<b> </b>	<del> </del>
24	-0.005	0.410	LESS THAN 1.01	N/A	<del>   </del>	┯╢	67					+
25	-0.003	0.407	LESS THAN 1.01	N/A	<del>                                     </del>		68					<del>                                     </del>
26	0.032	0.405	LESS THAN 1.01	N/A	<del>   </del>	┉╢	69					+
27	0.035	0.407	LESS THAN 1.01	N/A	<del>                                     </del>	┈	70					+
28	0.043	0.396	LESS THAN 1.01	N/A	<del>                                     </del>		71				<del>                                     </del>	<del>†                                      </del>
29	0.038	0.395	LESS THAN 1.01	N/A	1	1	72					+
30	0.019	0.394	LESS THAN 1.01	N/A	<u> </u>	<b>一悄</b>	73			Ť.	<u> </u>	†
31	0.016	0.396	LESS THAN 1.01	N/A			74	·-		1	T"	<del>                                     </del>
32	0.018	0.396	LESS THAN 1.01				75					
33	0.036	0.394	LESS THAN 1.01				76					T
34	0.058	0.391	LESS THAN 1.01				77					"
35	0.062	0.389	LESS THAN 1.01				78				<u></u>	T
36	0.060	0.389	LESS THAN 1.01	N/A			79				I	
37	0.059	0.388	LESS THAN 1.01				80					
38	0.056	0.387	LESS THAN 1.01			[	81					
39	0.052	0.386	LESS THAN 1.01	N/A	$\sqcup$		82					
40	0.046	0.385	LESS THAN 1.01	N/A	ļ <u>ļ</u>		83					
41	0.040	0.383	LESS THAN 1.01	N/A	<u> </u>		84					
42	0.037	0.397	LESS THAN 1.01		<b>-</b>	lacksquare	85			ļ		
43	0.031	0.398	LESS THAN 1,01	N/A	47		86					

54660) P1	PPL NC8)	( PVVS INS	PECTION REC	CORD		Inspection	on Drawing	Number:	SE121-001	P-1MTM	Rev: OB
nspectio	n type: Fo	rmed Panel	Interpass (	FTACK)	After struc	tural welding	After we	olding Port	Final Ins	pection	
art # / F	anel#: S	E121-001P				1009-NDT /			Date of ins	pection: 02	2/12/04
oint	Profile	Material	Magnetic		Inspector	Point	Profile	Material	Magnetic		Inspector
Number	Deviation	Thickness	Permeability	Finish	initials	Number	Deviation	Thickness	Permeabili		Initials
1	0.039	0.430	LESS THAN 1.01	N/A	(470)	44	0.014	0.432	LESS THAN 1.01	N/A	(m)
2	0.029	0.431	LESS THAN 1.01	NA		45	0.016	0.433	LESS THAN 1.01	N/A	
3	0.027	0.428	LESS THAN 1.01	N/A	A	46	0.078	0.422	LESS THAN 1.01	N/A	
4	0.040	0.426	LESS THAN 1.01	N/A	7	47	0.073	0.419	LESS THAN 1.01	N/A	
5	0.043	0.424	LESS THAN 1.01	N/A	l	48	0.048	0.419	LESS THAN 1.01	N/A	T
6	0.036	0.426	LESS THAN 1.01	N/A		49	0.010	0.417	LESS THAN 1.01	N/A	
7	0.021	0.426	LESS THAN 1.01	N/A		50	-0.019	0.419	LESS THAN 1.01	N/A	
8	0.006	0.426	LESS THAN 1.01	N/A	1. 1.	51	0.046	0.420	LESS THAN 1.01	N/A	
9	-0.003	0.426	LESS THAN 1.01	N/A		52	0.071	0.414	LESS THAN 1.01	N/A	T T
10	0.000	0.426	LESS THAN 1.01	N/A		53	0.078	0.419	LESS THAN 1.01	N/A	
11	0.000	0.427	LESS THAN 1.01	N/A		54	0.051	0.410	LESS THAN 1.01	N/A	
12	-0.001	0.428	LESS THAN 1.01	N/A		55	0.057	0.409	LESS THAN 1.01	N/A	
13	-0.003	0.426	LESS THAN 1.01	N/A		56	0.017	0.410	LESS THAN 1.01	N/A	
14	0.000	0.427	LESS THAN 1.01	N/A		57	0.069	0.420	LESS THAN 1.01	N/A	
15	0.003	0.428	LESS THAN 1.01	N/A		58	0.095	0.424	LESS THAN 1.01	N/A	1 1
16	0.004	0.425	LESS THAN 1.01	N/A		59	0.089	0.421	LESS THAN 1.01	N/A	
17	0.006	0.424	LESS THAN 1.01	N/A		60	0.054	0.407	LESS THAN 1.01	N/A	1
18	0.010	0.426	LESS THAN 1.01	N/A		61	0.077	0.413	LESS THAN 1.01	N/A	
19	0.018	0.428	LESS THAN 1.01	N/A		62	0.068	0.421	LESS THAN 1.01	N/A	+ ( *; v )
20	0.025	0.423	LESS THAN 1.01	N/A		63					
21	0.033	0.424	LESS THAN 1.01	N/A		64			1	Î	
22	0.027	0.418	LESS THAN 1.01	N/A		65			1		
23	0.031	0.420	LESS THAN 1.01	N/A		66				Ì	
24	0.033	0.420	LESS THAN 1.01	N/A		67			1	1	
25	0.037	0.422	LESS THAN 1.01	N/A	1 1	68		1		1	1
26	0.041	0.423	LESS THAN 1.01	N/A		69	1	1			
27	0.044	0.422	LESS THAN 1.01	N/A	1 1	70	1	1	1		
28	0.051	0.424	LESS THAN 1.01			71			1	1	
29	0.054	0.423	LESS THAN 1.01			72			1	1	1
30	0.055	0.424	LESS THAN 1.01		<del>                                     </del>	73			1		
31	0.056	0.424	LESS THAN 1.01	<del></del>		74	· · · · · ·	<del>1</del> .	1		
32	0.059	0.421	LESS THAN 1.01		1 1 -	75		1		<del>                                     </del>	
33	0.061	0.422	LESS THAN 1.01		<del>                                     </del>	76			1		1
34	0.059	0.421	LESS THAN 1.01		<del>                                     </del>	77	Ī		1		1
35	0.058	0.422	LESS THAN 1.01	<del> </del>		78	1				1
36	0.064	0.422	LESS THAN 1.01		<del>                                     </del>	79					1
37	0.050	0.426	LESS THAN 1.01	+		80	î .				
38	0.058	0.433	LESS THAN 1.01	<del>1</del>		81	1				1
39	0.069	0.429	LESS THAN 1.01		<b>†</b>	82	†	<u> </u>		1	
40	0.043	0.422	LESS THAN 1.01		1 (	83	1				
41	0.029	0.422	LESS THAN 1.01		<del>  ♥</del>	84		1		1	1
42	0.057	0.417	LESS THAN 1.01	+		85	<b>†</b>	<u> </u>	1	1	1
43	0.022	0.429	LESS THAN 1.01		(40,0)	86	<del>1</del>	<del>                                     </del>	1	1	1



Page: 19 Date: 04/15/04 User ID: DURHAM

Quality Assurance Documentation for Part ID: SE121-001P 2-5 - Item: 43

Workorder: 64880/1-0 Sub:45 Op:20

	D	Prawing ID: SE121-001P Rev: 0	INSPECTION INS	TRUC	TIONS		RESULTS	INSPECTED BY			
SHEET	ZONE	CHARACTERISTIC	GAGE/EQUIP	BY	SAMPL	SER#	DATA/REMARKS	INSP	VERFD	AUDIT	]
*		188"		QA		4470	P #2 -0.006 / +0.12	522			R
							6 P #5 -0.019 / +0.				
		Upper Half Of Bilateral Tolerance					095 [N/C:15054]				ĺ
(10)		(tack welded vessel)						02-12-0			
*				QA		J-1165	LESS THAN 1.01	522			A
		Magnetic Permeability 1.01 Max.									
(20)		Record range (high / low)						02-12-0			

Page: 20 Date: 04/15/04 User ID: DURHAM

Quality Assurance Documentation for Part ID: SE121-001P 2-5 - Item: 44

Workorder: 64880/1-0 Sub:45 Op:30

	D	Prawing ID: SE121-001P Rev: 0	INSPECTION INS	TRUC	TIONS	I	RESULTS	INS	PECTED	BY	
SHEET	ZONE	CHARACTERISTIC	GAGE/EQUIP	BY	SAMPL	SER#	DATA/REMARKS	INSP	VERFD	AUDIT	
*				QA			GAS SETTINGS ( PURG	712			A
İ	İ	CWI / TEAM LEADER		j	j j		E 20 SHIELDING 40)	j	İ		
	[	VERIFY SHIELDING GAS									
ļ		AND PURGE GAS COMPLIANCE							ļ		
	!!	PRIOR TO OPERATION START							ļ		
(10)		AND THROUGH COMPLETION						02-12-0			_
*				QA			.062 DIA HEAT #AV81	712			A
	!	CWI / TEAM LEADER		ļ			28				
	!	VERIFY WELD FILLER MATERIAL COMP							ļ		
(20)	!!	PRIOR TO OPERATION START		 				02.12.0			
(20)		AND THROUGH COMPLETION						02-12-0			┨.
*				QA			300 SERIES SS W/ SS	712	ļ		A
	! !	CWI/TEAM LEADER		 			WOOL				
	!	VERIFY PURGE DAM MATERIAL COMPL PRIOR TO OPERATION START		 							
(30)	!	AND THROUGH COMPLETION		<u> </u>				02-12-0	 		
*		AND THROUGH COMI LETION		QA			WELDER 683	712			-
"		CWI / TEAM LEADER		QA			WELDER 083	112			A
}	! !	VERIFY WELDER QUALIFICATIONS CO		<u> </u> 					 		
		PRIOR TO OPERATION START		 							
(40)	!	AND THROUGH COMPLETION		! 				02-12-0	! 		
*				QA			ACCEPT PER WPS 390				$\mathbf{A}$
		CWI / TEAM LEADER		Q/1			WITH .062 FILLER				1.1
}		VERIFY PARAMETER COMPLIANCE		! 			WIIII .002 I ILLLIK				
1	!	PRIOR TO OPERATION START									
(50)	!!	AND THROUGH COMPLETION						02-12-0			



1458 E. 19th Street, Indianapolis, In 46218 TEL:(317)636-6433 FAX:(317)634-9420

**Inspector:** 712-W.MILLER

# **Nondestructive Test** Certification for Visual Inspection Quality Assurance Documentation for Part ID: SE121-001P 2-5 - Item: 45

<b>Date of Inspection:</b> 0	Type of Material:625 INCONEL					NDT#:7982						
Stage of Inspection: [ ] Incoming Inspection [x] In-Process Inspection [ ] After Repair [ ] Final Inspection	ss:  ] Casting ] Plate ] Other	Surface [ ] Mac [ ] Rou [x] Oth	chined gh er	on:		Test Being Run to:  [x] Router Instructions [] Drawing [] Test Plan [] Technique Card  Heat Trea [] Yes [x] No			ted:			
MTM Job Number: Resource ID:	230-FAB SE121-0 PANEL 2	0 -Sub RICAT 01P 2- 2-5 SUI	ION - W 5		Quantity Insp Quantity Acc Quantity Re	epted:	: 1 1 0					
Customer Inspection Plan: Test Step: Revision: Material Test Number:					MTM Spe	Numbe	er: N/A	ΛΕ SEC.	ection Criteria: FION V ARTICAL 6 SECTION 6.29.1			
Inspectio Magnification Used: Light Source Used:	8X		:									
Pre-Weld Inspection  Base Material Cert Filler Material Cert PQR/WP WPC Joint Preparation Fit-up Pre-Weld Cleaning Equip Condition/Calib	s: [] S: [x] Q: [] n: [x] p: [x] g: []	Rej [] [] [] [] [] [] [] []	N/A   [x]	Preheder Fill Shielding Welder Co	cess Inspection at/Interpass Temp ler Material/Flux g Gas/Back Purge onforming to WPS Root Pass Fill Pass Cover Pass nterpass Cleaning Distortion of Par	: [] : [x] : [x] : [x] : [i] : [j]	Rej [] [] [] [] [] [] [] [] [] [] [] []	N/A   [ ]   [ x ]   [ ]   [ ]   [ x	Post-Weld Inspection Welds Properly Completed: Weld Surfaces: Weld Dimensions: Weld Contours: Post-Weld Cleaning: Distortion of Parts	[x] [] []	Rej [] [] [] []	N/A
100 % of all acces	sible surfa	aces	[ ] Jo	int Preps	Inspection Requi	<b>;</b>	[]Ba	ck Gouç	ge [] Cover Pass	[ ] Othe	er	
Notes: PERFORMED THE INSPECTA				ROOT PASS	ON ASSEMBLY	2-5 PAN			DR 683 PERFORMED THE WE	LDING	TO WP	"S 390.

NDT003 User ID: LONAKER Date: 04/15/04  $n:\ \ mtmapps\ \ mtndtlpi.qrp$ Page: 8

Date: 02/12/2004

Page: 21 Date: 04/15/04 User ID: DURHAM

Quality Assurance Documentation for Part ID: SE121-001P 2-5 - Item: 46

Workorder: 64880/1-0 Sub:45 Op:40

	D	rawing ID: SE121-001P Rev: 0	INSPECTION INS	TRUC	TIONS	-	RESULTS	INSPECTED BY			
SHEET	ZONE	CHARACTERISTIC	GAGE/EQUIP	BY	SAMPL	SER#	DATA/REMARKS	INSP	VERFD	AUDIT	
*		<u>.208"</u>		QA		4470	P #2 +0.005 / +0.05	522			A
ĺ					İ		4 P #5 -0.018 / +0.		ĺ		
İ		Profile Tolerance (+.188 /020")			İ		039				ĺ
(10)		(tack welded vessel)						02-12-0			
*				QA		J-1165	LESS THAN 1.01	522			A
ĺ		Magnetic Permeability 1.01 Max.		ĺ	İ				İ		ĺ
(20)		Record range (high / low)						02-12-0			

Page: 22 Date: 04/15/04 User ID: DURHAM

Quality Assurance Documentation for Part ID: SE121-001P 2-5 - Item: 47

Workorder: 64880/1-0 Sub:45 Op:50

	D	Drawing ID: SE121-001P Rev: 0	INSPECTION INS	TRUC	TIONS	]	RESULTS	INS	PECTED	BY	
SHEET	ZONE	CHARACTERISTIC	GAGE/EQUIP	BY	SAMPL	SER#	DATA/REMARKS	INSP	VERFD	AUDIT	
*				QA			GAS SETTINGS (PURG	712			A
	İ	CWI / TEAM LEADER		ĺ	j j		E 20 SHIELDING 40)				İ
		VERIFY SHIELDING GAS		ĺ							ĺ
		AND PURGE GAS COMPLIANCE		]							
		PRIOR TO OPERATION START		ļ							
(10)		AND THROUGH COMPLETION						02-12-0			
*				QA			.062 DIA HEAT #A	712			A
		CWI / TEAM LEADER					V8128				
		VERIFY WELD FILLER MATERIAL COMP									
		PRIOR TO OPERATION START		ļ							
(20)		AND THROUGH COMPLETION						02-12-0			
*				QA			300 SERIES MATERIAL	712			A
		CWI / TEAM LEADER		]			W/ SS WOOL				
		VERIFY PURGE DAM MATERIAL COMPL		ļ							
	ļ	PRIOR TO OPERATION START		ļ	!!!						ļ
(30)		AND THROUGH COMPLETION						02-12-0			1
*				QA			WELDER #683	712			A
		CWI / TEAM LEADER		ļ							
		VERIFY WELDER QUALIFICATIONS CO		ļ	!!!						
		PRIOR TO OPERATION START		ļ	!!!						
(40)		AND THROUGH COMPLETION						02-12-0			-
*				QA			ACCEPTED PER WPS 3	712			A
		CWI / TEAM LEADER		ļ			0 W/ .093 FILLER				
		VERIFY PARAMETER COMPLIANCE		ļ	!!!						
		PRIOR TO OPERATION START									
(50)		AND THROUGH COMPLETION						02-12-0			



#### Table of Contents Quality Assurance Documents For Workorder: 64880/1.0

Page: 3 Date: 04/15/04 User ID: DURHAM

# Customer: 8780 - PRINCETON PLASMA PHYSICS LAB Customer P.O.: S-04344-F Customer Part ID: SE121 - NSCX Vacuum Vessel Prototype

48	45	50	Nondestructive Visual Test Certification #7985 - MTM WELD INSPECTION FORM
49	45	60	Inspection Data Checklist: 2 steps
50	45	70	Inspection Data Checklist: 5 steps
51	45	70	Nondestructive Visual Test Certification #7996 - MTM WELD INSPECTION FORM
52	45	80	Inspection Data Checklist: 2 steps
53	45	90	Inspection Data Checklist: 5 steps
54	45	90	Nondestructive Visual Test Certification #7997 - MTM WELD INSPECTION FORM
55	45	100	Inspection Data Checklist: 2 steps
56	45	110	Inspection Data Checklist: 5 steps
57	45	110	Nondestructive Visual Test Certification #8007 - MTM WELD INSPECTION FORM
58	45	120	Inspection Data Checklist: 2 steps
59	45	130	Inspection Data Checklist: 5 steps
60	45	130	Nondestructive Visual Test Certification #8010 - MTM WELD INSPECTION FORM
61	45	140	Inspection Data Checklist: 2 steps
62	45	160	Map(s): SE121-001P-1MTM - mc096253.tif
63	45	160	Map(s): SE121-001P-1MTM - mc096254.tif
64	45	160	Inspection Data Checklist: 2 steps

#### SE121-001P 2-5-4

-			
Sub	Op	Pc	Document Description / Material Description / File Name / Heat Lot
41	10		Inspection Data Checklist: 8 steps
41	20		Map(s): SE121-001P-1MTM - mc096252.tif
41	20		Inspection Data Checklist: 2 steps
41	30		Inspection Data Checklist: 5 steps
41	30		Nondestructive Visual Test Certification #8019 - MTM WELD INSPECTION FORM
41	50		Inspection Data Checklist: 5 steps
41	50		Nondestructive Visual Test Certification #8020 - MTM WELD INSPECTION FORM
41	70		Inspection Data Checklist: 5 steps
41	70		Nondestructive Visual Test Certification #8021 - MTM WELD INSPECTION FORM
41	90		Inspection Data Checklist: 5 steps
41	90		Nondestructive Visual Test Certification #8031 - MTM WELD INSPECTION FORM
41	140		Inspection Data Checklist: 2 steps
41	150		Inspection Data Checklist: 5 steps
41	150		Nondestructive Visual Test Certification #8032 - MTM WELD INSPECTION FORM
41	155		Inspection Data Checklist: 5 steps
41	155		Nondestructive Visual Test Certification #8036 - MTM WELD INSPECTION FORM
41	160		Inspection Data Checklist: 2 steps
41	175		Map(s): SE121-001P-1MTM - MC096325.TIF
41	175		Map(s): SE121-001P-1MTM - MC096328.TIF
41	175		Map(s): SE121-001P-1MTM - MC096326.TIF
41	175		Inspection Data Checklist: 2 steps
41	180		Test Certification: RADIOGRAPHIC CERTIFICATE - mc096769.tif
41	180		Map(s): SE121-001P-1MTM - Same as Item #86
	41 41 41 41 41 41 41 41 41 41 41 41 41 4	41 10 41 20 41 20 41 30 41 30 41 50 41 50 41 70 41 70 41 90 41 140 41 150 41 155 41 155 41 175 41 175 41 175 41 175 41 175 41 175	41 10 41 20 41 20 41 30 41 30 41 50 41 50 41 70 41 70 41 90 41 140 41 150 41 150 41 155 41 155 41 175 41 175 41 175 41 175 41 175 41 180



1458 E. 19th Street, Indianapolis, In 46218 TEL:(317)636-6433 FAX:(317)634-9420

# **Nondestructive Test** Certification for Visual Inspection Quality Assurance Documentation for Part ID: SE121-001P 2-5 - Item: 48

<b>Date of Inspection:</b> 0	Type of	Material	l:625 l	NCC	NEL			NDT#	:7985				
Stage of Inspection: [ ] Incoming Inspection [x] In-Process Inspection [ ] After Repair [ ] Final Inspection	s: ] Casting ] Plate ] Other	[ [ [x	rface Co ] Machir ] Rough k] Other S-WELDE	ned	1:		Test Being Run to:  [x] Router Instructions  [] Drawing  [] Test Plan  [] Technique Card  Heat Treate  [] Yes  [x] No			ted:			
Part I MTM Job Number: Resource ID: Part ID: Part Name: Serial Number: Customer P.O.: Customer Unit/Plant:	230-FAB SE121-0 PANEL 2	0 -Sub: RICATI 01P 2-9 2-5 SUE	ON - W 5		Quantit Quantit	Test Re y Inspect ty Accept ty Reject Run Hou	ed: ed: ed:	1 1 0					
Customer Inspection Plan: Test Step: Revision: Material Test Number:					MTM	M Spec N	umber	: N/A	E SECT	ection Criteria: ION V ARTICAL 6 ECTION 6.29.1			
Inspection Magnification Used: Light Source Used:	8X												
Pre-Weld Inspection  Base Material Certs Filler Material Certs PQR/WPS WPC Joint Preparation Fit-up Pre-Weld Cleaning Equip Condition/Calibr	s: [] S: [x] P: [] s: [] s: [] s: []	Rej [] [] [] [] [] [] []	N/A   [x]	Prehea Proper Fill Shielding Welder Co	Fill	Temp: I/Flux: Purge: O WPS: t Pass: I Pass: r Pass: eaning:	[x] [x] [x] [x] [x] [x] [i] [i] [i] [i]	Rej [] [] [] [] [] [] [] [] [] []	N/A [] [] [] [] [] [] [] [] [] [] [] [] []	Post-Weld Inspection  Welds Properly Complet  Weld Surfac  Weld Dimensio  Weld Contou  Post-Weld Cleani  Distortion of Pa	es: [x] ns: [] rs: [] ng: []	[]	N/A   [x]   [x]   [x]   [x]   [x]   [x]   [x]   [x]   [x]
100 % of all acces	sible surfa	aces	[ ] Joi	int Preps	Inspection I  [ ] Root  #1 FILL PAS	t Pass			ck Gouge	e [] Cover Pass	[x] C	ther	
Notes: PERFORMED THE INSPEC THIS PASS. THERE WAS N				_	_				SEMBLY	. WELDER #683 PERFORM	1ED WE	LDING C	)F
This is to certify that the piec shown.	es specif	ied hav	e been	inspected in	accordance	e with the	speci	fication	ıs	Washe Mister &	AWS QC 1 WALTER L MILLER 97/21/701	<u> </u>	

**Inspector:** 712-W.MILLER Date: 02/12/2004





Page: 23 Date: 04/15/04 User ID: DURHAM

Quality Assurance Documentation for Part ID: SE121-001P 2-5 - Item: 49

Workorder: 64880/1-0 Sub:45 Op:60

	D	rawing ID: SE121-001P Rev: 0	INSPECTION INS	TRUC	TIONS	ŀ	RESULTS	INSPECTED BY			
SHEET	HEET ZONE CHARACTERISTIC		GAGE/EQUIP	BY	SAMPL	SER#	DATA/REMARKS	INSP	VERFD	AUDIT	]
*		(g  ,228")		QA		4470	P #2 +0.003 / +0.06	522			A
				ĺ			2 P #5 -0.008 / +0.		ĺ		ĺ
Ì		Profile Tolerance (+.188/040")		İ			051	İ			ĺ
(10)		(tack welded vessel)						02-12-0			
*				QA		J-1165	LESS THAN 1.01	522			A
		Magnetic Permeability 1.01 Max.						Ì	j		ĺ
(20)		Record range (high / low)						02-12-0			

Page: 24 Date: 04/15/04 User ID: DURHAM

Quality Assurance Documentation for Part ID: SE121-001P 2-5 - Item: 50

Workorder: 64880/1-0 Sub:45 Op:70

	D	Prawing ID: SE121-001P Rev: 0	INSPECTION INS	TRUC	TIONS	]	RESULTS	INS	PECTED	BY	
SHEET	ZONE	CHARACTERISTIC	GAGE/EQUIP	BY	SAMPL	SER#	DATA/REMARKS	INSP	VERFD	AUDIT	]
*				QA			GAS SETTING 9 PURG	712			A
	İ	CWI / TEAM LEADER		ĺ	j j		E 20 SHIELDING 40)		j		İ
		VERIFY SHIELDING GAS									
		AND PURGE GAS COMPLIANCE									
		PRIOR TO OPERATION START		ļ							
(10)		AND THROUGH COMPLETION						02-13-0			]
*				QA			.093 DIA WIRE HEAT	712			A
		CWI / TEAM LEADER					# CB7996				
		VERIFY WELD FILLER MATERIAL COMP									
		PRIOR TO OPERATION START		ļ							
(20)		AND THROUGH COMPLETION						02-13-0			
*				QA			300 SERIES SS MATER	712			A
		CWI / TEAM LEADER		]			IAL W/ SS WOOL				
		VERIFY PURGE DAM MATERIAL COMPL		ļ					ļ		ļ
	ļ	PRIOR TO OPERATION START		ļ					ļ		
(30)		AND THROUGH COMPLETION						02-13-0			1
*				QA			WELDER # 683	712			A
		CWI / TEAM LEADER		ļ							
		VERIFY WELDER QUALIFICATIONS CO		ļ					ļ		
		PRIOR TO OPERATION START		ļ							
(40)		AND THROUGH COMPLETION						02-13-0			-
*				QA			WELDED PER WPS 390	712			A
		CWI / TEAM LEADER		ļ			WITH .093 FILLER		ļ		
		VERIFY PARAMETER COMPLIANCE									
		PRIOR TO OPERATION START									
(50)		AND THROUGH COMPLETION						02-13-0			



1458 E. 19th Street, Indianapolis, In 46218 TEL:(317)636-6433 FAX:(317)634-9420

shown.

### Nondestructive Test Certification for Visual Inspection

Quality Assurance Documentation for Part ID: SE121-001P 2-5 - Item: 51

<b>Date of Inspection:</b> 0	2/13/2004	Type of	Material:625	INCO	NEL		NI	)T#: <b>7</b>	996		
Stage of Inspection: [ ] Incoming Inspection [x] In-Process Inspection [ ] After Repair [ ] Final Inspection	Manufacturi [x] Weldmer [ ] Bar Stoo [ ] Forging	ss:  Casting Plate Other	Surface C [ ] Mach [ ] Roug [x] Othe AS-WELL	nined Jh r	:		Test Being Run to:  [x] Router Instructions  [ ] Drawing  [ ] Test Plan  [ ] Technique Card	outer Instructions [ ] Yes awing [x] No st Plan			
MTM Job Number: Resource ID: Part ID:	230-FABRICA SE121-001P PANEL 2-5 S	TION - W 2-5		Test F Quantity Inspe Quantity Acce Quantity Reje Run He	pted: cted:	1 1 0			·		
Customer Inspection Plan: Test Step: Revision: Material Test Number:				MTM Spec	Number	: ASME S : N/A	SEĈTI	ction Criteria: ON V ARTICAL 6 ECTION 6.29.1			
Inspection Magnification Used: Light Source Used:		d:									
Pre-Weld Inspection  Base Material Certs Filler Material Certs PQR/WPS WPC Joint Preparation Fit-up Pre-Weld Cleaning Equip Condition/Calibr	s: [] [] S: [x] [] S: [] [] S: [] [] S: [] [] S: [] [] S: [] []	N/A   [x]	Preheder Fill Shielding Welder Co	cess Inspection at/Interpass Temp: ler Material/Flux: g Gas/Back Purge: onforming to WPS:	[x] [x] [x] [x] [] [x]		/A   -	Post-Weld Inspection  Welds Properly Completed:	Acc [] [x] [] [] []	Rej [] [] [] [] []	N/A
100 % of all acces	sible surfaces	[ ] Jo	int Preps	Inspection Require [ ] Root Pass 2ND FILL PASS	[	] Back (	Gouge	[ ] Cover Pass [	x] Othe	:r	
Notes: PERFORMED THE VISUAL INSPECTION THERE WAS					WELDEF	R #683 PE	ERFO	RMED THE WELDING TO WE	°S390. U	JPON	
This is to certify that the nied	es specified b	ave heen	inspected in	accordance with the	he snecil	ications					

Inspector: 712-W.MILLER Date: 02/13/2004



Page: 25

Date: 04/15/04 **User ID: DURHAM** 

**Quality Assurance Documentation for Part ID: SE121-001P 2-5 - Item: 52** 

Workorder: 64880/1-0 Sub:45 Op:80

	D	Prawing ID: SE121-001P Rev: 0	INSPECTION INS	TRUC	TIONS		RESULTS	INS	PECTED	BY	
SHEET	ZONE	CHARACTERISTIC	GAGE/EQUIP	BY	SAMPL	SER#	DATA/REMARKS	INSP	VERFD	AUDIT	
*		(g  ,248")		QA		4470	P #2 0 +0.021 / +0.	522			A
ĺ				ĺ			085 P #5 +0.009 / +		ĺ		
		Profile Tolerance (+.188/060")					0.081				
(10)		(tack welded vessel)						02-13-0			
*				QA		J-1165	LESS THAN 1.01	522			A
		Magnetic Permeability 1.01 Max.							Ì		
(20)		Record range (high / low)						02-13-0			

Page: 26 Date: 04/15/04 User ID: DURHAM

Quality Assurance Documentation for Part ID: SE121-001P 2-5 - Item: 53

Workorder: 64880/1-0 Sub:45 Op:90

	D	Drawing ID: SE121-001P Rev: 0	INSPECTION INS	TRUC	TIONS	]	RESULTS	INS	PECTED	BY	
SHEET	ZONE	CHARACTERISTIC	GAGE/EQUIP	BY	SAMPL	SER#	DATA/REMARKS	INSP	VERFD	AUDIT	
*				QA			GAS SETTINGS ( PURG	712			A
	İ	CWI / TEAM LEADER		ĺ	j j		E 20 SHIELDING 40)	İ	j		İ
		VERIFY SHIELDING GAS		ĺ					ĺ		ĺ
		AND PURGE GAS COMPLIANCE									
		PRIOR TO OPERATION START		ļ					ļ		
(10)		AND THROUGH COMPLETION						02-13-0			
*				QA			.093 FILLER HEAT #	712			A
		CWI / TEAM LEADER					CB7996				
		VERIFY WELD FILLER MATERIAL COMP									
		PRIOR TO OPERATION START		ļ							
(20)		AND THROUGH COMPLETION						02-13-0			
*				QA			300 SERIES SS MATER	712			A
		CWI / TEAM LEADER		]			IAL W/ SS WOOL				
		VERIFY PURGE DAM MATERIAL COMPL		ļ					ļ		
	ļ	PRIOR TO OPERATION START		ļ				ļ	ļ		ļ
(30)		AND THROUGH COMPLETION						02-13-0			
*				QA			WELDER #683	712			A
		CWI / TEAM LEADER		ļ							
		VERIFY WELDER QUALIFICATIONS CO		ļ					ļ		
		PRIOR TO OPERATION START		ļ							
(40)		AND THROUGH COMPLETION						02-13-0			-
*				QA			ACCEPTED PER WPS 3	712	ļ		A
	ļ	CWI / TEAM LEADER		ļ			0 W/ .093 FILLER	ļ	ļ		
		VERIFY PARAMETER COMPLIANCE		ļ	!!!				ļ		
/ <b>=</b> 0:		PRIOR TO OPERATION START									
(50)		AND THROUGH COMPLETION						02-13-0			



1458 E. 19th Street, Indianapolis, In 46218 TEL:(317)636-6433 FAX:(317)634-9420

# **Nondestructive Test** Certification for Visual Inspection Quality Assurance Documentation for Part ID: SE121-001P 2-5 - Item: 54

Date of Inspection:0	2/13/20	004		Type of	Materia	l:625	INCC	DNEL	-		ND'	Г#:7	997	
Stage of Inspection: [ ] Incoming Inspection [x] In-Process Inspection [ ] After Repair [ ] Final Inspection	Manufa [x] Weld [ ] Bar [ ] For	ldment r Stock	] ]	s: ] Casting ] Plate ] Other	] [ ] [	urface Co ] Machi ] Rough x] Other S-WELD	ned	n:		Test Being Run to:  [x] Router Instructions  [ ] Drawing  [ ] Test Plan  [ ] Technique Card			t Treat Yes No	ed:
MTM Job Number: Resource ID:	230-FAB SE121-0 PANEL 2	0 -Sub RICAT 001P 2- 2-5 SUE	ION - W 5		Quanti	Test Roty Inspectity Accepity Rejec	ted: ted: ted:	1 1 0						
Customer Inspection Plan: Test Step: Revision: Material Test Number:					MT	M Spec N	lumbe	r: N/A	1E SECT	ection Criteria: FION V ARTICAL 6 SECTION 29.1.6				
Inspectio Magnification Used: Light Source Used:	8X		:											
Pre-Weld Inspection  Base Material Cert Filler Material Cert PQR/WP WPC Joint Preparation Fit-up Pre-Weld Cleaning Equip Condition/Calib	s: [] S: [] Q: [] n: [] p: []	Rej [] [] [] [] [] [] [] []	N/A	Prehed Proper Fill Shielding Welder Co	g Gas/Back onforming to Roo Fil	s Temp: nl/Flux: Purge: o WPS: ot Pass: ll Pass: ear Pass:	[x] [x] [x] [i] [i] [i] [i] [i] [i] [i]	Rej [] [] [] [] [] [] [] [] [] [] []	N/A [] [] [x] [x] [x] [x] [x] [x]	Post-Weld Inspection Welds Properly Comple Weld Surfa Weld Dimensi Weld Conto Post-Weld Clean Distortion of F	ted: ces: ons: urs: ing:	Acc [] [x] [] [] []	Rej [] [] [] [] []	N/A [x] [x] [x] [x] [x]
% of all acces	sible surfa	aces	[ ] Joi	int Preps COVER	Inspection [ ] Roo PASS INSI	ot Pass		[]Ba	ck Goug 7 2-5	e [x] Cover Pass	[ ]	] Othe	r	
Notes: PERFROMED THE VISUAL THERE WAS NO REJECTA								2-5) W	ELD OP	ERATOR 683 PERFORME	D THI	S CO\	/ER P/	 ASS.
This is to certify that the piece	es specif	fied hav	ve been	inspected in	accordance	e with the	e spec	ification	ns	ULII. Millel	AME OC 1	antes and a		

**Inspector:** 712-W.MILLER Date: 02/13/2004





Page: 27 Date: 04/15/04

User ID: DURHAM

**Quality Assurance Documentation for Part ID: SE121-001P 2-5 - Item: 55** 

Workorder: 64880/1-0 Sub:45 Op:100

	D	Prawing ID: SE121-001P Rev: 0	INSPECTION INS	TRUC	TIONS		RESULTS	INS	PECTED	BY	
SHEET	ZONE	CHARACTERISTIC	GAGE/EQUIP	BY	SAMPL	SER#	DATA/REMARKS	INSP	VERFD	AUDIT	
*		(g  ,268")		QA		4470	P #2 +0.023 / +0.10	522			A
ĺ				ĺ			0 P #5 +0.034 / +0		ĺ		
İ		Profile Tolerance (+.188/080")			j j		.091		j		ĺ
(10)		(tack welded vessel)						02-13-0			
*				QA		J-1165	LESS THAN 1.01	522			A
ĺ		Magnetic Permeability 1.01 Max.		ĺ	j j				İ		ĺ
(20)		Record range (high / low)						02-13-0			

Page: 28 Date: 04/15/04 User ID: DURHAM

Quality Assurance Documentation for Part ID: SE121-001P 2-5 - Item: 56

Workorder: 64880/1-0 Sub:45 Op:110

	D	Drawing ID: SE121-001P Rev: 0	INSPECTION INS	TRUC	TIONS	]	RESULTS	INS	PECTED	BY	
SHEET	ZONE	CHARACTERISTIC	GAGE/EQUIP	BY	SAMPL	SER#	DATA/REMARKS	INSP	VERFD	AUDIT	
*				QA			GAS SETTINGS ( PURG	712			A
	İ	CWI / TEAM LEADER			j j		E 20 SHIELDING 40)	j		ĺ	Ì
		VERIFY SHIELDING GAS									
		AND PURGE GAS COMPLIANCE									
		PRIOR TO OPERATION START									
(10)		AND THROUGH COMPLETION						02-13-0			
*				QA			.062 FILLER HEAT #	712			A
		CWI / TEAM LEADER					AV8128				
		VERIFY WELD FILLER MATERIAL COMP									
		PRIOR TO OPERATION START									
(20)		AND THROUGH COMPLETION						02-13-0			
*				QA			300 SERIES SS W/ SS	712			A
		CWI / TEAM LEADER					WOOL				
		VERIFY PURGE DAM MATERIAL COMPL						ļ			
	ļ	PRIOR TO OPERATION START								ļ	
(30)		AND THROUGH COMPLETION						02-13-0			
*				QA			WELDER 683	712			A
		CWI / TEAM LEADER									
		VERIFY WELDER QUALIFICATIONS CO									
		PRIOR TO OPERATION START									
(40)		AND THROUGH COMPLETION						02-13-0			
*				QA			ACCEPT PER WPS 390	712			A
	ļ	CWI / TEAM LEADER					W/ .062 WIRE			ļ	
		VERIFY PARAMETER COMPLIANCE									
/ <b>=</b> 0:		PRIOR TO OPERATION START									
(50)		AND THROUGH COMPLETION						02-13-0			1



1458 E. 19th Street, Indianapolis, In 46218 TEL:(317)636-6433 FAX:(317)634-9420

### Nondestructive Test Certification for Visual Inspection

Quality Assurance Documentation for Part ID: SE121-001P 2-5 - Item: 57

Date of Inspection:02/13/2004 Type o	f Material:625 INCONEL	NDT#:8007
Stage of Inspection:  [ ] Incoming Inspection [x] In-Process Inspection [ ] After Repair [ ] Final Inspection    Manufacturing Process: [x] Weldment [ ] Casting [ ] Bar Stock [ ] Plate [ ] Forging [ ] Other	Surface Condition:  [ ] Machined [ ] Rough [x] Other AS-WELDED	Test Being Run to:  [x] Router Instructions  [] Drawing  [] Test Plan  [] Technique Card
Part Information:  MTM Job Number: 64880/1.0 -Sub:45 -Op:110  Resource ID: 230-FABRICATION - WEIDNER  Part ID: SE121-001P 2-5  Part Name: PANEL 2-5 SUB-SET  Serial Number: Customer P.O.: S-04344-F  Customer Unit/Plant:	Test Results: Quantity Inspected: 1 Quantity Accepted: 1 Quantity Rejected: 0  Run Hours: 0.0	
Customer Inspection Plan: Test Step: Revision: Material Test Number:	Insp Customer Specification: ASME SECT MTM Spec Number: N/A Acceptance Standard: AWSD1.6 Sl	
Inspection Methods Used: Magnification Used: 8X Light Source Used: FLASHLIGHT		
Base Material Certs:	Acc   Rej   N/A	Post-Weld InspectionAccRejN/AWelds Properly Completed:[][][x]Weld Surfaces:[x][][]Weld Dimensions:[][][x]Weld Contours:[][][x]Post-Weld Cleaning:[][][x]Distortion of Part:[][][x]
100 % of all accessible surfaces [ ] Joint Preps	Inspection Requirements:  [ ] Root Pass [x] Back Goug ROOT PASS OUTSIDE	e []Cover Pass []Other
Notes: PERFORMED THE INSPECTION ON THE BACK GOUGE PRICE WELDER # 683 PERFORMED THE WELDING TO WPS 390. T		

This is to certify that the pieces specified have been inspected in accordance with the specifications shown.

Inspector: 712-W.MILLER Date: 02/13/2004





Page: 29 Date: 04/15/04

**User ID: DURHAM** 

Quality Assurance Documentation for Part ID: SE121-001P 2-5 - Item: 58

Workorder: 64880/1-0 Sub:45 Op:120

	D	rawing ID: SE121-001P Rev: 0	INSPECTION INS	TRUC	TIONS	F	RESULTS	INS	PECTED	BY	
SHEET	ZONE	CHARACTERISTIC	GAGE/EQUIP	BY	SAMPL	SER#	DATA/REMARKS	INSP	VERFD	AUDIT	]
*		(g  ,288")		QA		4470	P #2 +0.008 / +0.07	522			A
							8 P #5 +0.003 / +0.				
		Profile Tolerance (+.188/100")					067		ĺ		ĺ
(10)		(tack welded vessel)						02-13-0			
*				QA		J-1165	LESS THAN 1.01	522			A
		Magnetic Permeability 1.01 Max.							j		
(20)		Record range (high / low)						02-13-0			

Page: 30 Date: 04/15/04 User ID: DURHAM

**Quality Assurance Documentation for Part ID: SE121-001P 2-5 - Item: 59** 

Workorder: 64880/1-0 Sub:45 Op:130

	D	Prawing ID: SE121-001P Rev: 0	INSPECTION INS	TRUC	TIONS	]	RESULTS	INS	PECTED	BY	
SHEET	ZONE	CHARACTERISTIC	GAGE/EQUIP	BY	SAMPL	SER#	DATA/REMARKS	INSP	VERFD	AUDIT	]
*				QA			GAS SETTINGS (PUR	712			A
		CWI / TEAM LEADER		j			GE 20 SHIELDING 40)				ĺ
	!	VERIFY SHIELDING GAS		ļ							
	!	AND PURGE GAS COMPLIANCE		ļ							
(10)	!!	PRIOR TO OPERATION START		ļ				02.12.0			
(10)		AND THROUGH COMPLETION						02-13-0			┨.
*				QA			.093 DIA HEAT #CB79	712			A
	!	CWI / TEAM LEADER		ļ			96				
	!	VERIFY WELD FILLER MATERIAL COMP									
(20)	!!	PRIOR TO OPERATION START AND THROUGH COMPLETION		}				02-13-0			
(20)		AND THROUGH COMPLETION		0.4			200 GEDIEG GG W/ GG	712			-
"	] 	CWI / TEAM LEADED		QA			300 SERIES SS W/ SS WOOL	/12	<u> </u> 		A
	!!	CWI / TEAM LEADER VERIFY PURGE DAM MATERIAL COMPL		<u> </u> 			WOOL				
	!	PRIOR TO OPERATION START									
(30)	!	AND THROUGH COMPLETION						02-13-0			
*				QA			WELDER 683 PERFOR				$\mathbf{A}$
	! 	CWI / TEAM LEADER					D WELDING				
	!!	VERIFY WELDER QUALIFICATIONS CO			i i						
	: :	PRIOR TO OPERATION START		ĺ	i i						ĺ
(40)		AND THROUGH COMPLETION		ĺ	İ			02-13-0			ĺ
*				QA			ACCEPT PER WPS 390	712			A
İ	İ	CWI / TEAM LEADER		ĺ	i i		WITH .093 DIA WIRE				ĺ
		VERIFY PARAMETER COMPLIANCE									
	!!	PRIOR TO OPERATION START		ļ							
(50)		AND THROUGH COMPLETION						02-13-0			



1458 E. 19th Street, Indianapolis, In 46218 TEL:(317)636-6433 FAX:(317)634-9420

# **Nondestructive Test** Certification for Visual Inspection Quality Assurance Documentation for Part ID: SE121-001P 2-5 - Item: 60

<b>Date of Inspection:</b> 0	2/13/2004		Type of	Material:625	INCC	ONEL	-	NI	)T#:80	010	
Stage of Inspection: [ ] Incoming Inspection [x] In-Process Inspection [ ] After Repair [ ] Final Inspection	Manufacturii [x] Weldmen [ ] Bar Stoc [ ] Forging	t [ < [	ss: ] Casting ] Plate ] Other	Surface Co [ ] Machi [ ] Rough [x] Other AS-WELD	ined n	n:		Test Being Run to:  [x] Router Instructions  [ ] Drawing  [ ] Test Plan  [ ] Technique Card		t Treat Yes No	ed:
MTM Job Number: Resource ID: Part ID:	230-FABRICA SE121-001P 2 PANEL 2-5 SU	ΓΙΟΝ - W -5		Test R Quantity Inspec Quantity Accep Quantity Rejec Run Ho	eted: oted: eted:	1 1 0					
Customer Inspection Plan: Test Step: Revision: Material Test Number:				Customer Specil MTM Spec N Acceptance St	Numbe	r: N/A	1E SECT	ection Criteria: TON V ARTICAL 6 ON 6.29.1			
Inspection Magnification Used: Light Source Used:		<b>l</b> :									
Pre-Weld Inspection  Base Material Certs Filler Material Certs PQR/WPS WPQ Joint Preparation Fit-up Pre-Weld Cleaning Equip Condition/Calibr	: [X] [] : [X] [] : [] [] : [] [] : [] []	N/A   [x]   [ ]   [x]	Prehed Proper Fill Shielding Welder Co	cess Inspection at/Interpass Temp: ler Material/Flux: g Gas/Back Purge: onforming to WPS:	Acc   [x]   [x]   [x]   []   [x]   []   []	Rej [] [] [] [] [] [] [] [] [] []	N/A [] [] [] [x] [x] [x] [x] [x]	Post-Weld Inspection  Welds Properly Completed:     Weld Surfaces:     Weld Dimensions:     Weld Contours:     Post-Weld Cleaning:     Distortion of Part:	Acc [] [x] [] [] []	Rej [] [] [] [] []	N/A [x] [x] [x] [x] [x] [x]
% of all access	sible surfaces	[ ] Jo	int Preps	Inspection Require [ ] Root Pass OVER PASS OUTS		[]Ba	ck Goug	e [x] Cover Pass	[ ] Other	r	
Notes: PERFORMED THE INSPEC POINT.	TION OF THE	COVER	WELD ON T	HE OUTSIDE OF A	SSEMI	BLY 2-5	5 THERE	E WAS NO INDICATION FOUN	D AT IN	SPEC1	TON
This is to certify that the piec shown.  Inspector:	es specified ha		inspected in	accordance with th				Wally Milly Long	L MILLER 21701		

NDT003 User ID: LONAKER Date: 04/15/04  $n:\ \ mtmapps\ \ mtndtlpi.qrp$ Page: 13



Page: 31 Date: 04/15/04 User ID: DURHAM

Quality Assurance Documentation for Part ID: SE121-001P 2-5 - Item: 61

Workorder: 64880/1-0 Sub:45 Op:140

	D	Prawing ID: SE121-001P Rev: 0	INSPECTION INS	TRUC	TIONS	F	RESULTS	INS	PECTED	BY	
SHEET	ZONE	CHARACTERISTIC	GAGE/EQUIP	BY	SAMPL	SER#	DATA/REMARKS	INSP	VERFD	AUDIT	]
*		(g  ,308")		QA		4470	P #2 +0.001 / +0.06	522			A
							1 P #5 -0.023 / +0.				
İ	İ	Profile Tolerance (+.188/120")					051	j	j	İ	ĺ
(10)		(tack welded vessel)						02-13-0			
*				QA		J-1165	LESS THAN 1.01	522			A
	ĺ	Magnetic Permeability 1.01 Max.						Ì	j		
(20)		Record range (high / low)						02-13-0			

64880 PI	PPL NCSX	PVVS INSI	PECTION REC	ORD	····	Inspection	on Drawing	Number:	SE121-001	P-1MTM	Rev: 0B
Inspectio	n type: For	med Panel	Interpass (#	<del>*)                                 </del>	After struct	ural welding	) After w	elding Port	Final Ins	pection	
Part # / F	anel#: SE	E121-001P I	PANEL #2			70 / J-1165			Date of Ins		2/14/04
Point	Profile	Material	Magnetic	Surface	Inspector	Point	Profile	Material	Magnetic		Inspector
Number	Deviation	Thickness	Permeability		Initials	Number	Deviation	Thickness	_		Initials
1	0.018	0.390	LESS THAN 1.01	N/A		44	0.034	0.3.83	LESS THAN 1.01	N/A	(47)
2	0.024	0.387	LESS THAN 1.01	N/A	(26,74)	<b>4</b> 5	0.035	0.385	LESS THAN 1.01	N/A	
3	0.030	0.387	LESS THAN 1.01	N/A	)4	46	0.034	0.387	LESS THAN 1.01	N/A	Ā
4	0.038	0.387	LESS THAN 1.01	N/A	$\Gamma$	47	0.061	0.395	LESS THAN 1.01	N/A	
5	0.047	0.385	LESS THAN 1.01	N/A		48	0.040	0.400	LESS THAN 1.01	N/A	
6	0.058	0.383	LESS THAN 1.01	N/A		49	0.136	0.389	LESS THAN 1.01	N/A	
7	0.067	0.384	LESS THAN 1.01	N/A		50	0.080	0.411	LESS THAN 1.01	N/A	
8	0.073	0.384	LESS THAN 1.01	N/A		51	0.119	0.388	LESS THAN 1.01	N/A	
9	0.083	0.385	LESS THAN 1.01	N/A		52	0.070	0.392	LESS THAN 1.01	N/A	
10	0.091	0.384	LESS THAN 1.01	N/A		53	0.061	0.383	LESS THAN 1.01	N/A	
11	0.093	0.388	LESS THAN 1.01	N/A		54	0.064	0.378	LESS THAN 1.01		T.
12	0.090	0.387	LESS THAN 1.01	N/A		55	0.026	0.379	LESS THAN 1.01	N/A	(32)
13	0.084	0.387	LESS THAN 1.01	N/A		56	0.043	0.380	LESS THAN 1.01	N/A	(8)
14	0.078	0.388	LESS THAN 1.01	N/A		57					
15	0.066	0.389	LESS THAN 1.01	N/A		58		-"			
16	0.051	0.390	LESS THAN 1.01	N/A		59					
17	0.040	0.389	LESS THAN 1.01	N/A	L	60					
18	0.033	0.386	LESS THAN 1.01	N/A		61					
19	0.025	0.383	LESS THAN 1.01	N/A		62					
20	0.020	0.385	LESS THAN 1.01	N/A		63					
21	0.016	0.384	LESS THAN 1.01	N/A		64					
22	0.013	0.383	LESS THAN 1.01	N/A	<u> </u>	65					
23	0.009	0.385	LESS THAN 1.01	N/A		66	ļ		<u></u>		
24	0.007	0.385	LESS THAN 1.01	N/A		67	ļ		<u> </u>		
25	0.008	0.385	LESS THAN 1.01	N/A		68					
26	0.019	0.409	LESS THAN 1.01	N/A		69					
27	0.023	0.410	LESS THAN 1.01	N/A	<b></b>	70	ļ				
28	0.027	0.406	LESS THAN 1.01	N/A		71					
29	0.016	0.402	LESS THAN 1.01	N/A	<u> </u>	72					
30	0.005	0.397	LESS THAN 1.01	N/A	igwdow	73					
31	0.013	0.395	LESS THAN 1.01	N/A	<b></b>	74					
32	0.024	0.394	LESS THAN 1.01	N/A	oxdot	75	ļ				
33	0.057	0.395	LESS THAN 1.01			76	<b></b>				ļ.,
34	0.070	0.398	LESS THAN 1.01		$\vdash$	77			ļ		
35	0.066	0.395	LESS THAN 1.01	N/A	<del>                                     </del>	78	<u> </u>	ļ	ļ <u>.</u>		
36	0.065	0.391	LESS THAN 1.01		<b></b>	79				<u> </u>	
37	0.063	0.390	LESS THAN 1.01		<del></del>	80				ļ	
38	0.058	0.390	LESS THAN 1.01		<del>                                     </del>	81	<del>                                     </del>				
39	0.051	0.389	LESS THAN 1.01			82					
40	0.041	0.385	LESS THAN 1.01			83	ļ			<u> </u>	<del> </del> _
41	0.040	0.387	LESS THAN 1.01	N/A		84				<b>L</b>	
42	0.040	0.385	LESS THAN 1.01			85		<b>.</b>		ļ	
43	0.033	0.384	LESS THAN 1.01	N/A	(4)	86	<u> </u>	<u> </u>		<u> </u>	

64880 P	PPL NCS	( PVVS INS	PECTION REC	ORD		Inspecti	on Drawing	Number:	SE121-001	P-1MTM I	Rev: 0B
Inspectio	n type: Fo	rmed Panel	Interpass (	¥ ) (	After struct	ural welding	After w	elding Port	Final Ins		
		E121-001P		Gage/St	d S/N(s): 44	70 / J-1165	/ J-1009-N	DT	Date of Ins		2/14/04
Point	Profile	Material	Magnetic			Point	Profile	Material	Magnetic		Inspector
Number	Deviation	Thickness	_	Finish	Initials	Number		Thickness			Initials
1	0.034	0.428	LESS THAN 1.01	N/A		44	0.012	0.431	LESS THAN 1.01	N/A	(50)
2	0.022	0.430	LESS THAN 1.01	N/A	(45,77)	45	0.032	0.420	LESS THAN 1.01	N/A	(4,7)
3	0.031	0.426	LESS THAN 1.01	N/A		46	0.096	0.415	LESS THAN 1.01	N/A	
4	0.042	0.428	LESS THAN 1.01	N/A		47	0.085	0.419	LESS THAN 1.01	N/A	† <i>†</i>
5	0.040	0.423	LESS THAN 1.01	N/A		48	0.054	0.420	LESS THAN 1.01	N/A	1 1
6	0.027	0.423	LESS THAN 1.01	N/A	<u> </u>	49	0.010	0.426	LESS THAN 1.01	N/A	1
7	0.009	0.424	LESS THAN 1.01	N/A	<u> </u>	50	-0.035	0.428	LESS THAN 1.01	N/A	
8	-0.002	0.423	LESS THAN 1.01	N/A		51	0.038	0.425	LESS THAN 1.01	N/A	
9	-0.010	0.423	LESS THAN 1.01	N/A		52	0.072	0.408	LESS THAN 1.01	N/A	L
10	-0.014	0.425	LESS THAN 1.01	N/A		53	0.087	0.404	LESS THAN 1.01	N/A	
11	-0.017	0.424	LESS THAN 1.01	N/A		54	0.057	0.415	LESS THAN 1.01	N/A	
12	-0.021	0.428	LESS THAN 1.01	N/A		55	0.064	0.423	LESS THAN 1.01	N/A	
13	-0.020	0.424	LESS THAN 1.01	N/A		56	0.015	0.422	LESS THAN 1.01	N/A	1
14	-0.017	0.424	LESS THAN 1.01	N/A		57	0.061	0.423	LESS THAN 1.01	N/A	
15	-0.014	0.428	LESS THAN 1.01	N/A		. 58	0.086	0.419	LESS THAN 1.01	N/A	
16	-0.009	0.426	LESS THAN 1.01	N/A		59	0.092	0.407	LESS THAN 1.01		
17	0.002	0.422	LESS THAN 1.01	N/A		60	0.060	0.414	LESS THAN 1.01	N/A	<u> </u>
18	0.017	0.423	LESS THAN 1.01	N/A	L	61	0.082	0.420	LESS THAN 1.01	N/A	( Agg )
19	0.028	0.425	LESS THAN 1.01	N/A		62	0.069	0.422	LESS THAN 1.01	N/A	(49,7
20	0.041	0.424	LESS THAN 1.01	N/A	<b>.</b>	63					
21	0.057	0.422	LESS THAN 1.01	N/A	ļ <u>ļ</u>	64					
22	0.021	0.421	LESS THAN 1.01	N/A	<del>                                     </del>	65					
23 24	0.022	0.420	LESS THAN 1.01	N/A		66					ļ <u></u>
25	0.023	0.423	LESS THAN 1.01	N/A		67		ļ			
	0.025	0.424	LESS THAN 1.01	N/A	<b>-</b>	68					
26	0.027	0.424	LESS THAN 1.01	N/A	ļ <u>.</u>	69					
27 28	0.028 0.033	0.420	LESS THAN 1.01	N/A		70		<u> </u>		ļ	
29	0.036	0.422	LESS THAN 1.01	N/A	<del>                                     </del>	71	<u> </u>		ļ		<u> </u>
30	0.039	0.426 0.424	LESS THAN 1.01	N/A	<del>                                     </del>	72	ļ	<u> </u>			<del> </del>
31	0.039	0.424	LESS THAN 1.01	N/A N/A		73 74			<del> </del>		<del> </del>
32	0.042	0.422	LESS THAN 1.01 LESS THAN 1.01	N/A N/A	<del>   </del>	75	<u> </u>	<u> </u>	<del> </del>		<del> </del>
33	0.041	0.420	LESS THAN 1.01			75 76		ļ	<del> </del>	<del>                                     </del>	
34	0.040	0.420		N/A N/A	<del>                                     </del>	77	<del> </del>			-	<del> </del> -
35	0.037	0.422	LESS THAN 1.01		<del>                                     </del>			<u>.</u>		<b></b>	<del>                                     </del>
36	0.082	0.427	LESS THAN 1.01	N/A N/A		78 79					<del> </del>
37	0.066	0.434	LESS THAN 1.01	N/A	<del>                                     </del>	80	<del> </del>				<del> </del>
38	0.087	0.428	LESS THAN 1.01	N/A		81					+
39	0.089	0.422	LESS THAN 1.01	N/A		82		<del></del>	<del> </del>		<u> </u>
40	0.052	0.420	LESS THAN 1.01	N/A		83	<del> </del>	<del>                                     </del>	<del></del>		<del> </del>
41	0.028	0.421	LESS THAN 1.01	N/A		84	<u> </u>			<del> </del>	<del> </del>
42	0.074	0.426	LESS THAN 1.01	N/A	(10)	85				<del>                                     </del>	<del> </del>
43	0.042	0.430	LESS THAN 1.01	N/A	<del>(37)</del>	86				ļ	+
	V.V.12	9,700		. 11/1			<u> </u>		<u> </u>		



Page: 32 Date: 04/15/04

Date: 04/15/04 User ID: DURHAM

Quality Assurance Documentation for Part ID: SE121-001P 2-5 - Item: 64

Workorder: 64880/1-0 Sub:45 Op:160

	D	Prawing ID: SE121-001P Rev: 0	INSPECTION INSTRUCTIONS				RESULTS	INS	PECTED	BY	
SHEET	ZONE	CHARACTERISTIC	GAGE/EQUIP	BY	SAMPL	SER#	DATA/REMARKS	INSP	VERFD	AUDIT	
*		(g  ,328")		QA		4470	P #2 +0.005 / +0.13	522			A
							6 P #5 -0.035 / +0.				
İ	j	Profile Tolerance (+.188/140")		ĺ	j j		096		İ		
(10)		(tack welded vessel)						02-17-0			
*				QA		J-1165	LESS THAN 1.01	522			A
		Magnetic Permeability 1.01 Max.									
(20)		Record range (high / low)						02-17-0			

Page: 33 Date: 04/15/04 User ID: DURHAM

Quality Assurance Documentation for Part ID: SE121-001P 2-5-4 - Item: 65

Workorder: 64880/1-0 Sub:41 Op:10

	D	Prawing ID: SE121-001P Rev: 0	INSPECTION INST	RUC	TIONS	]	RESULTS	INS	PECTED	BY	]
SHEET	ZONE	CHARACTERISTIC	GAGE/EQUIP	BY	SAMPL	SER#	DATA/REMARKS	INSP	VERFD	AUDIT	]
*		Verify Panel Joint Alignment Weld Seam # 4-5	]	MFG			ACCEPT	712	712		A
(10)		(.02" Max)		CWI				02-16-0	02-16-0		İ
*		Verify Panel / Rest Stop Position	]	MFG			.020	712			A
(20)		Panel #4 (009" Gap)						02-16-0			Ĺ
*		Verify Panel / Rest Stop Position		MFG			.080	712			A
(30)		Panel Sub-Set #2-5 (009" Gap)						02-16-0			
*				QA			GAS SETTINGS (PUR GE 20 SHHIELDING 40	712			A
(40)		CWI / TEAM LEADER VERIFY SHIELDING GAS AND PURGE GAS COMPLIANCE PRIOR TO OPERATION START AND THROUGH COMPLETION						02-16-0			
* (50)		CWI / TEAM LEADER VERIFY WELD FILLER MATERIAL COMP PRIOR TO OPERATION START AND THROUGH COMPLETION		QA			.093 DIA HEAT #CB7 996	712			A
*		CWI / TEAM LEADER VERIFY PURGE DAM MATERIAL COMPL PRIOR TO OPERATION START		QA			300 SERIES MATERIAL W/ SS WOOL	712			A
(60)		AND THROUGH COMPLETION		0.4			WELDED #602	02-16-0			┥.
*   *		CWI / TEAM LEADER VERIFY WELDER QUALIFICATIONS CO PRIOR TO OPERATION START AND THROUGH COMPLETION		QA			WELDER #683	712			<b>A</b>



Page: 34 Date: 04/15/04 User ID: DURHAM

*		QA	ACCEPT PER WPS 390	712	A
	CWI / TEAM LEADER		W/ .093 FILLER		
	VERIFY PARAMETER COMPLIANCE				
	PRIOR TO OPERATION START				
(80)	AND THROUGH COMPLETION			02-16-0	

•			PECTION REC					on Drawing		SE121-001	P-1MTM	Rev: 0B
Inspectio	n type: Fo	rmed Panel	Interpass (#	FTACK)	After str	uct	tural welding	After we	Iding Port	Final Ins	pection	
Part # / P	anel#: S	E121-001P I	PANEL #4	Gage/St	d S/N(s)	: 44	170 / J-770-i	NDT / J-116	5	Date of Ins	pection: 02	2/14/04
Point	Profile	Material	Magnetic	Surface				Profile	Material	Magnetic	Surface	Inspector
Number	Deviation	Thickness	Permeability	Finish	Initials		Number	Deviation	Thickness	Permeabili	tFinish	Initials
1	0.013	0.399	LESS THAN 1.01	N/A	(47)	$\mathbf{Z}$	44				Ī	
2	0.031	0.398	LESS THAN 1.01	N/A	9	丆	45					T
3	0.045	0.396	LESS THAN 1.01	N/A	4		46					
4	0.055	0.396	LESS THAN 1.01	N/A			47					
5	0.058	0.396	LESS THAN 1.01	N/A			48					
- 6	0.057	0.395	LESS THAN 1.01	N/A			49					
7	0.054	0.395	LESS THAN 1.01	N/A	<u> </u>		50					
8	0.049	0.398	LESS THAN 1.01	N/A	<u> </u>		51					
9	0.045	0.394	LESS THAN 1.01	N/A			52					
10	0.038	0.393	LESS THAN 1.01	N/A	$\vdash \vdash$		53					
11	0.034	0.393	LESS THAN 1.01	N/A	$\longmapsto$		54				ļ	
12	0.028	0.393	LESS THAN 1.01	N/A	<u> </u>		55		ļ	ļ	<u>]</u>	<u>.</u>
13	0.027	0.394	LESS THAN 1.01	N/A	<b>├</b>		56					+
14	0.025	0.393	LESS THAN 1.01	N/A	<del></del>		57	<u></u>	ļ	ļ	<u> </u>	ļ
15	0.034	0.394	LESS THAN 1.01	N/A	<del>  - </del>		58		<u> </u>		<u> </u>	1
16	0.037	0.394	LESS THAN 1.01	N/A	1		59 60	<del>-</del> -	<u> </u>	<u> </u>	<del>                                     </del>	+
17 18	0.038 0.038	0.397 0.397	LESS THAN 1.01	N/A N/A	<del>                                     </del>		61			-	<u> </u>	+
19	0.038	0.391	LESS THAN 1.01	N/A	<del>  -</del>		62			<del> </del>	1	<del></del>
20	0.040	0.391	LESS THAN 1.01 LESS THAN 1.01	N/A	<del>                                     </del>		63	-		<b> </b>		+
21	0.042	0.395	LESS THAN 1.01	N/A	<del>                                     </del>		64				<del>                                     </del>	+
22	0.043	0.394	LESS THAN 1.01	N/A	<del>                                     </del>		65	<b>-</b>	<del> </del>		1	
23	0.042	0.391	LESS THAN 1.01		<del>                                     </del>		66	<del> </del>	-	1		
24	0.046	0.391	LESS THAN 1.01	N/A	<del>                                     </del>		67			Ì	+	<del></del> -
25	0.049	0.394	LESS THAN 1.01				68			!	<del>                                     </del>	
26	0.052	0.393	LESS THAN 1.01		<del>                                     </del>		69	<del> </del>		<del>                                     </del>		
27	0.055	0.392	LESS THAN 1.01		<del>                                     </del>		70		<b>-</b>	<del> </del>		+
28	0.057	0.393	LESS THAN 1.01	+	<del>                                     </del>		71				<del>                                     </del>	<del>                                     </del>
29	0.054	0.392	LESS THAN 1.01		<del>                                     </del>		72			1	†	<del>- </del>
30	0.049	0.400	LESS THAN 1.01		1 1		73		<u> </u>	T	1	· • · · · · · · · · · · · · · · · · · ·
31	0.030	0.396	LESS THAN 1.01		1 1		74	<del> </del>	<u> </u>		1	
32	0.039	0.397	LESS THAN 1.01		1 1		75				1	1
33	0.044	0.396	LESS THAN 1.01				76				1	
34	0.033	0.393	LESS THAN 1.01		1		77	Ī	<u> </u>		Î	
35	0.061	0.394	LESS THAN 1.01				78	]				
36	0.014	0.389	LESS THAN 1.01	N/A	_ •		79			<u> </u>		
37	0.002	0.394	LESS THAN 1.01	N/A		$\mathbf{Z}$	80					
38	0.012	0.392	LESS THAN 1.01	N/A		1	81					
39				Ĭ			82			1		
40							83					
41				<u> </u>			84					
42		1		1			85			<u> </u>		
43	1						86					



Page: 35 Date: 04/15/04

Date: 04/15/04 User ID: DURHAM

Quality Assurance Documentation for Part ID: SE121-001P 2-5-4 - Item: 67

Workorder: 64880/1-0 Sub:41 Op:20

	D	Prawing ID: SE121-001P Rev: 0	INSPECTION INSTRUCTIONS				RESULTS	INS	PECTED	BY	
SHEET	ZONE	CHARACTERISTIC	GAGE/EQUIP	BY	SAMPL	SER#	DATA/REMARKS	INSP	VERFD	AUDIT	
*		<b>(g</b>  ,188" <b>)</b>		QA		4470	P #5 +0.003 / +0.03	522			A
							5 P #4 +0.004 / +0.				
İ	j	Upper Half Of Bilateral Tolerance			j j		057		İ	ĺ	
(10)		(tack welded vessel)						02-17-0			
*				QA		J-1165	LESS THAN 1.01	522			A
		Magnetic Permeability 1.01 Max.									
(20)		Record range (high / low)						02-17-0			

Page: 36 Date: 04/15/04 User ID: DURHAM

Quality Assurance Documentation for Part ID: SE121-001P 2-5-4 - Item: 68

Workorder: 64880/1-0 Sub:41 Op:30

	D	Drawing ID: SE121-001P Rev: 0	INSPECTION INS	TRUC	CTIONS		RESULTS	INS	PECTED	BY	
SHEET	ZONE	CHARACTERISTIC	GAGE/EQUIP	BY	SAMPL	SER#	DATA/REMARKS	INSP	VERFD	AUDIT	]
*				QA			GAS SETTINGS (PURGE	712			A
	İ	CWI / TEAM LEADER		ĺ	j j		20 SHIELDING 40)		j	İ	İ
		VERIFY SHIELDING GAS									
		AND PURGE GAS COMPLIANCE									
		PRIOR TO OPERATION START		ļ							
(10)		AND THROUGH COMPLETION						02-16-0			
*				QA			WIRE .062 DIA HEAT	712			A
		CWI / TEAM LEADER					# AV8128				
		VERIFY WELD FILLER MATERIAL COMP		ļ							
		PRIOR TO OPERATION START									
(20)		AND THROUGH COMPLETION						02-16-0			_
*				QA			300 SERIES MATERIAL	712	ļ		A
	ļ	CWI / TEAM LEADER		ļ			W/ SS WOOL		ļ	ļ	
		VERIFY PURGE DAM MATERIAL COMPL		ļ							ļ
(20)		PRIOR TO OPERATION START						02.16.0			
(30)		AND THROUGH COMPLETION						02-16-0			4
*	ļ			QA			WELDER 709	712	ļ	ļ	A
		CWI / TEAM LEADER		ļ							
		VERIFY WELDER QUALIFICATIONS CO									
(40)		PRIOR TO OPERATION START						02.16.0		 	
(40)		AND THROUGH COMPLETION						02-16-0			┨.
*				QA			ACCEPTED PER WPS 3	712			A
		CWI / TEAM LEADER		ļ			0 W/ .062 FILLER		ļ		
		VERIFY PARAMETER COMPLIANCE									
(50)		PRIOR TO OPERATION START						02.16.0			
(50)		AND THROUGH COMPLETION						02-16-0	1		



1458 E. 19th Street, Indianapolis, In 46218 TEL:(317)636-6433 FAX:(317)634-9420

# **Nondestructive Test** Certification for Visual Inspection Quality Assurance Documentation for Part ID: SE121-001P 2-5-4 - Item: 69

Date of Inspection:0	Type of	Materia	al:625	NCC	NEL		NDT#:8019						
Stage of Inspection:  [ ] Incoming Inspection [x] In-Process Inspection [ ] After Repair [ ] Final Inspection  Part Information:    Manufacturing Process:   [x] Weldment   [ ] Casting   [ ] Plate   [ ] Forging   [ ] Other   [ ] Other   [ ] Forging   [ ] Other					] ] ] [	urface Co [ ] Machi [ ] Rough [x] Other .S-WELD	ned	n:		Test Being Run to:  [x] Router Instructions  [ ] Drawing  [ ] Test Plan  [ ] Technique Card	[ ]	at Treat Yes No	ed:
Part I MTM Job Number: Resource ID: Part ID: Part Name: Serial Number: Customer P.O.: Customer Unit/Plant:	64880/1. 230-FAB SE121-0 PANEL 2	0 -Sub RICAT 001P 2- 2-5-4 S	ION - W 5-4	/EIDNER	Quant	Test Ro ity Inspec ity Accep tity Rejec Run Ho	ted: ted: ted:	1 1 0 0.0			·		
Customer Inspection Plan: Test Step: Revision: Material Test Number:		MT	M Spec N	lumbe	r: N/A	1E SEĈT	ection Criteria: TON V ARTICAL 6 SECTION 6.29.1						
Inspectio Magnification Used: Light Source Used:	8X		:										
Base Material Certs:					Fi	s Temp: al/Flux: a Purge: to WPS: ot Pass: ill Pass: er Pass: leaning:	[x] [x] [x] [x] [i] [i] [i] [i] [i]	Rej [] [] [] [] [] [] [] [] [] []	N/A [] [] [x] [x] [x] [x] [x] [x] [x]	Post-Weld Inspection  Welds Properly Completed:     Weld Surfaces:     Weld Dimensions:     Weld Contours:     Post-Weld Cleaning:     Distortion of Part:	Acc [] [x] [] []	Rej [] [] [] [] []	N/A   [x]   [x]   [x]   [x]   [x]   [x]   [x]   [x]   [x]
100 % of all acces	sible surf	aces	[ ] Jo	int Preps RO	Inspection [x] Ro	ot Pass		[]Ba	ck Goug	e [] Cover Pass [	] Othe	er	
Notes: PERFORMED THE INSPEC 390. THERE WAS NO INDI						OPERTA	TOR 7	09 PEF	RFORME	ED THE WELDING OF THIS PA	SS UNI	DER W	 PS
This is to certify that the piec shown.	ces speci	fied hav	ve been	inspected in	accordanc	ce with the	e spec	ificatior	ns	1/hlde Milly & Miller	L MILLER		

**Inspector:** 712-W.MILLER Date: 02/16/2004



Page: 37 Date: 04/15/04 User ID: DURHAM

Quality Assurance Documentation for Part ID: SE121-001P 2-5-4 - Item: 70

Workorder: 64880/1-0 Sub:41 Op:50

	D	Drawing ID: SE121-001P Rev: 0	INSPECTION INS	TRUC	TIONS		RESULTS	INS	PECTED	BY	
SHEET	ZONE	CHARACTERISTIC	GAGE/EQUIP	BY	SAMPL	SER#	DATA/REMARKS	INSP	VERFD	AUDIT	]
*				QA			GAS SETTINGS (PUR	712			A
	İ	CWI / TEAM LEADER		ĺ			GE 20 SHIELDING40 )		j		İ
		VERIFY SHIELDING GAS									
		AND PURGE GAS COMPLIANCE									
		PRIOR TO OPERATION START		ļ					ļ		
(10)		AND THROUGH COMPLETION						02-16-0			
*				QA			.062 DIA HEAT # AV	712			A
		CWI / TEAM LEADER					8128				
		VERIFY WELD FILLER MATERIAL COMP									
		PRIOR TO OPERATION START		ļ							
(20)		AND THROUGH COMPLETION						02-16-0			╛
*				QA			300 SERIES MATERIAL	712			A
		CWI / TEAM LEADER		]			W/SS WOOL				
		VERIFY PURGE DAM MATERIAL COMPL		ļ					ļ		
	ļ	PRIOR TO OPERATION START		ļ				ļ	ļ		
(30)		AND THROUGH COMPLETION						02-16-0			1
*				QA			WELDER 709	712			A
		CWI / TEAM LEADER		ļ							ļ
		VERIFY WELDER QUALIFICATIONS CO		ļ					ļ		
		PRIOR TO OPERATION START		ļ							
(40)		AND THROUGH COMPLETION						02-16-0			4
*				QA			ACCEPT PER WPS 390	712	ļ		A
		CWI / TEAM LEADER					WITH .062 DIA WIRE				
		VERIFY PARAMETER COMPLIANCE									
/ <b>=</b> 0:		PRIOR TO OPERATION START									
(50)		AND THROUGH COMPLETION						02-16-0			



1458 E. 19th Street, Indianapolis, In 46218 TEL:(317)636-6433 FAX:(317)634-9420

# **Nondestructive Test** Certification for Visual Inspection Quality Assurance Documentation for Part ID: SE121-001P 2-5-4 - Item: 71

<b>Date of Inspection:</b> 0	2/16/200	)4	Type of	Material:62	5 INC	ONEL	-	NE	T#:8	020	
Stage of Inspection: [ ] Incoming Inspection [x] In-Process Inspection [ ] After Repair [ ] Final Inspection	Manufacti [x] Weldn [ ] Bar S [ ] Forgir	tock	ss: [ ] Casting [ ] Plate [ ] Other	Surface [ ] Mac [ ] Rou [x] Oth AS-WEL	hined gh er	on:		Test Being Run to:  [x] Router Instructions  [ ] Drawing  [ ] Test Plan  [ ] Technique Card	[x] No		
MTM Job Number: Resource ID:	230-FABRI SE121-001 PANEL 2-5	Sub:41 -Op CATION - V P 2-5-4	VEIDNER	Quantity Insp Quantity Acc Quantity Rej	epted:	1 1 0 0.0			•		
Customer Inspection Plan: Test Step: Revision: Material Test Number:				MTM Spec	Numbe	r: N/A	IE SECT	ection Criteria: ION V ARTICAL 6 ECTION 6.29.1			
Inspection Magnification Used: Light Source Used:											
Pre-Weld Inspection  Base Material Certs Filler Material Certs PQR/WPS WPC Joint Preparation Fit-up Pre-Weld Cleaning Equip Condition/Calibr	: [] : [x] : [] : [] : []	Prehe Proper Fil Shieldin Welder Co	cess Inspection at/Interpass Temp ler Material/Flux g Gas/Back Purge onforming to WPS Root Pass Fill Pass Cover Pass nterpass Cleaning Distortion of Part	: [x] : [x] : [] : [] : [x] : []	Rej [] [] [] [] [] [] [] [] [] []	N/A	Post-Weld Inspection  Welds Properly Completed:     Weld Surfaces:     Weld Dimensions:     Weld Contours:     Post-Weld Cleaning:     Distortion of Part:	Acc   [ ]   [ ]   [ ]   [ ]   [ ]	Rej [] [] [] []	N/A   [x]	
100 % of all access	sible surfac	es []Jo	oint Preps FILL	Inspection Requi	<b>;</b>	[]Ba	ck Goug	e []Cover Pass [	] Othe	r	
Notes: PERFORMED THE INSPEC w/ .062 FILLER THERE WA						PERFO	RMED T	HE WELDING OF THIS PASS I	JNDER	WPS:	<del></del> 390.
This is to certify that the piec	es specified	d have beer	n inspected in	accordance with	the spec	cification	ns	NAILE			

shown.

**Inspector:** 712-W.MILLER Date: 02/16/2004



Page: 38 Date: 04/15/04 User ID: DURHAM

**Quality Assurance Documentation for Part ID: SE121-001P 2-5-4 - Item: 72** 

Workorder: 64880/1-0 Sub:41 Op:70

	D	Prawing ID: SE121-001P Rev: 0	INSPECTION INS	TRUC	TIONS	]	RESULTS	INS	PECTED	BY	
SHEET	ZONE	CHARACTERISTIC	GAGE/EQUIP	BY	SAMPL	SER#	DATA/REMARKS	INSP	VERFD	AUDIT	]
*				QA			GAS SETTINGS (PURGE	712			A
Ì		CWI / TEAM LEADER		j			20 SHIELDING 40)	İ	İ		ĺ
ļ	!	VERIFY SHIELDING GAS		ļ				ļ	ļ		
	!	AND PURGE GAS COMPLIANCE		ļ							
(10)	!!!	PRIOR TO OPERATION START		ļ				02.16.0			
(10)		AND THROUGH COMPLETION						02-16-0			┨.
*	ļ,			QA			.093 FILLER HEAT #	712	ļ		A
	!	CWI / TEAM LEADER		ļ			CB7996	ļ	ļ		
	!	VERIFY WELD FILLER MATERIAL COMP									
(20)	! !	PRIOR TO OPERATION START AND THROUGH COMPLETION		ļ				02.16.0	 		
(20)		AND THROUGH COMPLETION		0.4			200 GEDIEG MATERIAL	02-16-0			١.
*		CWI / TEAM LEADED		QA			300 SERIES MATERIAL	/12	<u> </u>		A
	! !	CWI / TEAM LEADER VERIFY PURGE DAM MATERIAL COMPL					W/ SS WOOL	 	 		
	!!!	PRIOR TO OPERATION START		ł				}			
(30)	!	AND THROUGH COMPLETION						02-16-0			
*		THE THROUGH COM ELITOR		QA			WELDER #709	712			$\mathbf{A}$
	] [	CWI / TEAM LEADER		QЛ			WELDER #709	112	ļ 		🔼
	! !	VERIFY WELDER QUALIFICATIONS CO		İ					ļ 		
	: :	PRIOR TO OPERATION START		İ							
(40)	!!!	AND THROUGH COMPLETION		ĺ	j i			02-16-0	İ		İ
*				QA			ACCEPTER PER WPS 3	712			$\mathbf{A}$
	İ	CWI / TEAM LEADER		`			0 W/ .093 FILLER		İ		
İ		VERIFY PARAMETER COMPLIANCE		İ	İ						İ
İ	j	PRIOR TO OPERATION START		j				İ	İ		ĺ
(50)		AND THROUGH COMPLETION		<u> </u>	<u> </u>			02-16-0			



1458 E. 19th Street, Indianapolis, In 46218 TEL:(317)636-6433 FAX:(317)634-9420

**Inspector:** 712-W.MILLER

# **Nondestructive Test** Certification for Visual Inspection Quality Assurance Documentation for Part ID: SE121-001P 2-5-4 - Item: 73

Date of Inspection:02								NEL		NDT#:8021				
Stage of Inspection: [ ] Incoming Inspection [x] In-Process Inspection [ ] After Repair [ ] Final Inspection	Manufa [x] We [ ] Bar [ ] For	dment Stock	] ]	s: ] Casting ] Plate ] Other	[ [ [x]	rface Co ] Machi ] Rough c] Other S-WELD	ned	n:		Test Being Run to: [x] Router Instructions [ ] Drawing [ ] Test Plan [ ] Technique Card	Heat Treated: [ ] Yes [x] No			
Part I MTM Job Number: Resource ID: Part ID: Part Name: Serial Number: Customer P.O.: Customer Unit/Plant:	230-FAB SE121-0 PANEL 2	0 -Sub: RICAT 01P 2-: 2-5-4 SI	ON - W 5-4	EIDNER			ted: ted: ted:	1 1 0 0.0			·			
Customer Inspection Plan: Test Step: Revision: Material Test Number:					MTM	M Spec N	lumbei	: N/A	E SECT	ection Criteria: TION V ARTICAL 6 SECTION 6.29.1				
Inspection Magnification Used: Light Source Used:	8X													
Pre-Weld Inspection	Acc	Rei	N/A	In-Proc	ess Inspecti	ion	Acc	Rej	N/A	Post-Weld Inspection	Acc	Rej	N/A	
Base Material Certs:         [ ]         [ ]         [ x]         Pref           Filler Material Certs:         [ ]         [ ]         [ x]         Proper F           PQR/WPS:         [ x]         [ ]         [ ]         Shieldi					at/Interpass ' ler Material g Gas/Back I onforming to Root Fill	Temp: I/Flux: Purge: OWPS: t Pass: I Pass: r Pass: caning:	[x] [x] [x] [x] [] [] [] [] [] [] [] [] [] [] []		[] [] [X] [X] [X] [X] [X] [X] [X] [X]	Welds Properly Completed Weld Surfaces Weld Dimensions Weld Contours Post-Weld Cleaning Distortion of Part	[] [x] []		[x] [x] [x] [x] [x] [x]	
100 % of all access	sible surf	aces	[ ] Joi	nt Preps FILL	Inspection I  [ ] Root PASS #2 SI	t Pass			ck Goug	e [] Cover Pass	[x] Oth	er		
Notes: PERFORMED THE INSPEC 390. THERE WAS NO INDIC						PERTATO	OR 709	) PERF	ORMED	THE WELDING OF THIS PA	SS UND	ER WP		
This is to certify that the piec	es specil	ied hav	e been	inspected in	accordance	e with the	e spec	fication	ns	US U. A. Misher I.	AND STATE OF THE PARTY OF THE P			

NDT003 User ID: LONAKER Date: 04/15/04  $n:\ \ mtmapps\ \ mtndtlpi.qrp$ Page: 16

Date: 02/16/2004

Page: 39 Date: 04/15/04 User ID: DURHAM

Quality Assurance Documentation for Part ID: SE121-001P 2-5-4 - Item: 74

Workorder: 64880/1-0 Sub:41 Op:90

	D	Drawing ID: SE121-001P Rev: 0	INSPECTION INS	TRUC	TIONS	]	RESULTS	INS	PECTED	BY	
SHEET	ZONE	CHARACTERISTIC	GAGE/EQUIP	BY	SAMPL	SER#	DATA/REMARKS	INSP	VERFD	AUDIT	
*				QA			GAS SETTING (PURGE	712			A
	j	CWI / TEAM LEADER		ĺ			20 SHIELDING 40)		j		İ
		VERIFY SHIELDING GAS									
		AND PURGE GAS COMPLIANCE		]							
		PRIOR TO OPERATION START		ļ					ļ		
(10)		AND THROUGH COMPLETION						02-17-0			
*				QA			.093 DIA HEAT # CB7	712			A
		CWI / TEAM LEADER					996				
		VERIFY WELD FILLER MATERIAL COMP									
	ļ	PRIOR TO OPERATION START		ļ							ļ
(20)		AND THROUGH COMPLETION						02-17-0			
*				QA			300 SERIES MATERIAL	712			A
		CWI / TEAM LEADER		]			W/ SS WOOL				
	ļ	VERIFY PURGE DAM MATERIAL COMPL		ļ					ļ		ļ
	ļ	PRIOR TO OPERATION START		ļ					ļ		
(30)		AND THROUGH COMPLETION						02-17-0			
*				QA			WELDER # 709	712			A
	ļ	CWI / TEAM LEADER		ļ							
	ļ	VERIFY WELDER QUALIFICATIONS CO		ļ					ļ		
		PRIOR TO OPERATION START		ļ							ļ
(40)		AND THROUGH COMPLETION						02-17-0			1
*				QA			ACCEPT PER WPS 390	712	ļ		A
	ļ	CWI / TEAM LEADER		ļ			USINF .093 FILLER		ļ		
	[	VERIFY PARAMETER COMPLIANCE									
( <b>=</b> 0)	ļ	PRIOR TO OPERATION START									
(50)		AND THROUGH COMPLETION						02-17-0			



1458 E. 19th Street, Indianapolis, In 46218 TEL:(317)636-6433 FAX:(317)634-9420

## Nondestructive Test Certification for Visual Inspection

Quality Assurance Documentation for Part ID: SE121-001P 2-5-4 - Item: 75

				Type of	Material:6	25 INC	ONEL	-	NDT#:8031			
Stage of Inspection: [ ] Incoming Inspection [x] In-Process Inspection [ ] After Repair [ ] Final Inspection	[ ] Incoming Inspection [x] Weldment [ ] Castir [x] In-Process Inspection [ ] Bar Stock [ ] Plate [ ] After Repair [ ] Forging [ ] Other				[ ] M [ ] R [x] C		on:		Test Being Run to:  [x] Router Instructions [] Drawing [] Test Plan [] Technique Card  Heat Treated [] Yes [x] No			ed:
	64880/1. 230-FAB SE121-0 PANEL 2	.0 -Sub BRICAT 001P 2- 2-5-4 S	ION - W 5-4	'EIDNER	Quantity In Quantity A Quantity I	ccepted:	1 1 0 0.0	)		·		
Customer Inspection Plan: Test Step: Revision: Material Test Number:					MTM S	Inspection Criteria: Customer Specification: ASME SECTION V ARTICAL 6 MTM Spec Number: N/A Acceptance Standard: AWS D1.6 SECTION 6.29.1						
Inspection Magnification Used: Light Source Used:	8X		:									
Pre-Weld Inspection	Acc	Rej	N/A	In-Proc	ess Inspection	Acc	Rej	N/A	Post-Weld Inspection	Acc	Rej	N/A
Base Material Certs Filler Material Certs PQR/WPS WPQ Joint Preparation Fit-up Pre-Weld Cleaning Equip Condition/Calibr	: [] : [x] : [] : [] : []		[x] [x] [x] [x] [x] [x] [x] [x] [x]	Prehed Proper Fill Shielding Welder Co	at/Interpass Tenter Material/Fl g Gas/Back Pur onforming to W Root Pa Fill Pa Cover Pa nterpass Cleani Distortion of Pa	np: [x] nx: [x] ge: [x] eS: [x] ss: [] ss: [] ng: []		[] [] [] [] [x] [x] [x] [x]	Welds Properly Completed: Weld Surfaces: Weld Dimensions: Weld Contours: Post-Weld Cleaning: Distortion of Part:	[] [x] [] []		[x] [x] [x] [x] [x] [x]
					Inspection Rec	uirement	s:					
100 % of all access	sible surf	faces	[ ] Joi	int Preps	[x] Root Pa	SS	[ ] Ba	ick Goug	ge [ ] Cover Pass	[ ] Other	r	
Notes: PERFORMED THE INSPEC UNDER WPS 390. THERE \( \)							RTATO	R 709 PI	ERFORMED THE WELDING O	THIS F	PASS	
This is to certify that the piece	es speci	fied ha	ve been	inspected in	accordance wi	h the spe	ecificatio	ins	uu Mille P	me c		

This is to certify that the pieces specified have been inspected in accordance with the specifications shown.

Inspector: 712-W.MILLER Date: 02/16/2004





Page: 40 Date: 04/15/04 User ID: DURHAM

Quality Assurance Documentation for Part ID: SE121-001P 2-5-4 - Item: 76

Workorder: 64880/1-0 Sub:41 Op:140

	D	rawing ID: SE121-001P Rev: 0	INSPECTION INS	TRUC	TIONS	ŀ	RESULTS	INSPECTED BY			]
SHEET	ZONE	CHARACTERISTIC	GAGE/EQUIP	BY	SAMPL	SER#	DATA/REMARKS	INSP	VERFD	AUDIT	]
*	(g  ,268")			QA		4470	P #5 +0.003 / +0.03	522			A
							5 P #4 +0.004 / +0.				
İ		Profile Tolerance (+.188/080")			j j		057	j	j		
(10)		(tack welded vessel)						02-17-0			
*				QA		J-1165	LESS THAN 1.01	522			A
ĺ		Magnetic Permeability 1.01 Max.						Ì	j		
(20)		Record range (high / low)						02-17-0			

Page: 41 Date: 04/15/04 User ID: DURHAM

Quality Assurance Documentation for Part ID: SE121-001P 2-5-4 - Item: 77

Workorder: 64880/1-0 Sub:41 Op:150

	D	Prawing ID: SE121-001P Rev: 0	INSPECTION INS	TRUC	CTIONS	I	RESULTS	INS	PECTED	BY	
SHEET	ZONE	CHARACTERISTIC	GAGE/EQUIP	BY	SAMPL	SER#	DATA/REMARKS	INSP	VERFD	AUDIT	
*				QA			GAS SETTINGS ( PURG	712			A
Ì		CWI / TEAM LEADER		j			E 20 SHIELDING 40)		İ		
ļ	!	VERIFY SHIELDING GAS		ļ					ļ		
	!	AND PURGE GAS COMPLIANCE		ļ							
(10)	!!!	PRIOR TO OPERATION START						02 15 0			
(10)		AND THROUGH COMPLETION						02-17-0			┨.
*				QA			.062 DIA HEAT # AV	712	ļ		A
	!	CWI / TEAM LEADER					8128		ļ		ļ
	!	VERIFY WELD FILLER MATERIAL COMP		 							-
(20)	! !	PRIOR TO OPERATION START AND THROUGH COMPLETION		 				02 17 0	 		1
(20)		AND THROUGH COMPLETION		0.4			200 GEDIEG MATERIAL	02-17-0			┨.
*		CWI / TEAM LEADED		QA			300 SERIES MATERIAL	/12	<u> </u>		A
	! !	CWI / TEAM LEADER VERIFY PURGE DAM MATERIAL COMPL		 			W/ SS WOOL		 		1
	!!!	PRIOR TO OPERATION START		 					 		
(30)	!	AND THROUGH COMPLETION		! 				02-17-0			
*		THE THROUGH COM ELITOR		QA			WELDER # 709	712			A
	] [	CWI / TEAM LEADER		l QA			WELDER # 709	112	ļ 		A
	! !	VERIFY WELDER QUALIFICATIONS CO		! 					ļ 		
	: :	PRIOR TO OPERATION START		! 							
(40)	!!!	AND THROUGH COMPLETION						02-17-0	İ		İ
*				QA			ACCEPT PER WPS 390	712			A
İ	İ	CWI / TEAM LEADER			i i		W/ .062 FILLER		İ		İ
İ	İ	VERIFY PARAMETER COMPLIANCE		İ						•	ĺ
İ	j	PRIOR TO OPERATION START		İ	j j				Ì		ĺ
(50)		AND THROUGH COMPLETION			<u> </u>			02-17-0			



1458 E. 19th Street, Indianapolis, In 46218 TEL:(317)636-6433 FAX:(317)634-9420

### Nondestructive Test Certification for Visual Inspection

Quality Assurance Documentation for Part ID: SE121-001P 2-5-4 - Item: 78

Date of Inspection:02	2/17/2	2004		Type of	Material:62	25 INC	ONE	_	NI	)#:8	032	
Stage of Inspection: [ ] Incoming Inspection [x] In-Process Inspection [ ] After Repair [ ] Final Inspection	[x] We	eldment ir Stock	: [	ss: [ ] Casting [ ] Plate [ ] Other	!	her	ion:		Test Being Run to:  [x] Router Instructions  [ ] Drawing  [ ] Test Plan  [ ] Technique Card	[ ]	at Trea   Yes   No	ted:
Part In MTM Job Number: Resource ID: Part ID: Part Name: Serial Number: Customer P.O.: Customer Unit/Plant:	230-FAE SE121-( PANEL	.0 -Sub BRICAT 001P 2- 2-5-4 S	ION - W -5-4	VEIDNER	Quantity Ins Quantity Ac Quantity R	cepted:	s: 1 1 0					
Customer Inspection Plan: Test Step: Revision: Material Test Number:					MTM Sp	ec Numb	er: N/A	ME SEC	pection Criteria: TION V ARTICAL 6 SECTION 6.29.1			
Inspection Magnification Used: Light Source Used:	8X		:									
Pre-Weld Inspection  Base Material Certs Filler Material Certs PQR/WPS WPQ Joint Preparation Fit-up Pre-Weld Cleaning Equip Condition/Calibr	: [] : [x] : [] : [] : []	Rej	N/A   [x]	Prehe Proper Fil Shieldin Welder Co	cess Inspection at/Interpass Ten ler Material/Flu g Gas/Back Pur; onforming to WF Root Pa Fill Pa: Cover Pa nterpass Cleanin		Rej	N/A [] [] [] [] [x] [x] [x] [x]	Post-Weld Inspection Welds Properly Completed: Weld Surfaces: Weld Dimensions: Weld Contours: Post-Weld Cleaning: Distortion of Part:	[x] [] []	Rej [] [] [] [] []	N/A   [x]
100 % of all access	sible sur	faces	[ ] Jo	oint Preps	Inspection Required [x] Root Pa	SS	[x] Ba	ack Gouç	ge [ ] Cover Pass	[]Othe	er	
Notes: PERFORMED THE INSPEC PERFORMED THE WELDIN										ATOR 7	09	

This is to certify that the pieces specified have been inspected in accordance with the specifications shown.

Inspector: 712-W.MILLER Date: 02/16/2004



Page: 42 Date: 04/15/04 User ID: DURHAM

**Quality Assurance Documentation for Part ID: SE121-001P 2-5-4 - Item: 79** 

Workorder: 64880/1-0 Sub:41 Op:155

	D	rawing ID: SE121-001P Rev: 0	INSPECTION INS	TRUC	CTIONS	I	RESULTS	INS	PECTED	BY	
SHEET	ZONE	CHARACTERISTIC	GAGE/EQUIP	BY	SAMPL	SER#	DATA/REMARKS	INSP	VERFD	AUDIT	]
*				QA			GAS SETTINGS (PURG	712			A
Ì		CWI / TEAM LEADER		j			E 20 SHIELDING 40)		İ		ĺ
	!	VERIFY SHIELDING GAS									
	!	AND PURGE GAS COMPLIANCE		ļ							
(10)	!!!	PRIOR TO OPERATION START						02 15 0			
(10)		AND THROUGH COMPLETION						02-17-0			┨.
*				QA			.093 DIA / HEAT #CB	712	ļ		A
	!	CWI / TEAM LEADER					7996		ļ		
	!	VERIFY WELD FILLER MATERIAL COMP		 							
(20)	! !	PRIOR TO OPERATION START AND THROUGH COMPLETION		 				02 17 0	 		
(20)		AND THROUGH COMPLETION		0.4			200 GEDIEG MATERIAL	02-17-0			1
*		CWII / INF A M I E A DED		QA			300 SERIES MATERIAL	/12	<u> </u>		A
	! !	CWI / TEAM LEADER VERIFY PURGE DAM MATERIAL COMPL		 			W/ SS WOOL		 		
	!!!	PRIOR TO OPERATION START		<u>.</u>							
(30)	!	AND THROUGH COMPLETION		! 				02-17-0			
*		THE THROUGH COM LETTOR		QA			WELDER # 709	712			$\mathbf{A}$
	l I	CWI / TEAM LEADER		l QA			WELDEK # 709 	112	ļ 		🔼
	! !	VERIFY WELDER QUALIFICATIONS CO		! 					ļ 		
	: :	PRIOR TO OPERATION START		! 							
(40)	!!!	AND THROUGH COMPLETION						02-17-0	İ		İ
*				QA			ACCEPTED PER WPS 3	712			$\mathbf{A}$
	İ	CWI / TEAM LEADER					0 W/ .093 FILLER		İ		
İ	İ	VERIFY PARAMETER COMPLIANCE									İ
İ	j	PRIOR TO OPERATION START		İ	j j				Ì		ĺ
(50)		AND THROUGH COMPLETION						02-17-0			



1458 E. 19th Street, Indianapolis, In 46218 TEL:(317)636-6433 FAX:(317)634-9420

**Inspector:** 712-W.MILLER

## Nondestructive Test Certification for Visual Inspection

Quality Assurance Documentation for Part ID: SE121-001P 2-5-4 - Item: 80

Date of Inspection:02/17/2004 Typ				Type of	pe of Material:625 INCONEL					NDT#:8036			
Stage of Inspection: [ ] Incoming Inspection [x] In-Process Inspection [ ] After Repair [ ] Final Inspection	Incoming Inspection					Surface Condition:  [ ] Machined [ ] Rough [x] Other AS-WELDED				[x] Router Instructions [ ] \		eat Treated: ] Yes (] No	
MTM Job Number: Resource ID:	64880/1. 230-FAB SE121-0 PANEL 2	0 -Sub RICAT 01P 2- 2-5-4 S	ION - W 5-4	/EIDNER	Quantit Quanti	Test Re y Inspect ty Accept ty Reject Run Hou	ed: ed: ed:	1 1 0 0.0					
Customer Inspection Plan: Test Step: Revision: Material Test Number:					MTN	M Spec N	umbe	r: N/A	IE SEĈT	ection Criteria: FION V ARTICAL 6 SECTION 6.29.1			
Inspectio Magnification Used: Light Source Used:	8X		:										
Pre-Weld Inspection  Base Material Cert Filler Material Cert PQR/WP WPC Joint Preparation Fit-up Pre-Weld Cleaning Equip Condition/Calib	s: [] S: [x] Q: [] n: [] p: []	Rej [] [] [] [] [] [] [] []	N/A   [x]	Preheder Fill Shielding Welder Co	Fil	Temp: l/Flux: Purge: o WPS: ot Pass: l Pass: r Pass: caning:	[x] [x] [x] [i] [i] [i] [i] [i] [i] [i]	Rej [] [] [] [] [] [] [] [] [] [] []	N/A [] [] [x] [x] [x] [x] [x] [x] [x]	Post-Weld Inspection Welds Properly Completed Weld Surfaces Weld Dimensions Weld Contours Post-Weld Cleaning Distortion of Part	: [x] : [] : []	Rej [] [] [] [] []	N/A   [x]   [x]   [x]   [x]   [x]   [x]   [x]   [x]   [x]
100 % of all acces	sible surfa	aces	[ ] Jo	int Preps	Inspection I	t Pass		[]Ba	ck Goug E	e []Cover Pass	[x] Oth	ier	
Notes: PERFORMED THE INSPEC 390. THERE WAS NO INDI						OPERT	ATOR	709 PE	ERFORM	MED THE WELDING OF THIS	PASS L	JNDER '	WPS
This is to certify that the pieceshown.	ces specif	ied hav	/e been	inspected in	accordance	e with the	spec	ificatior	ns	Worked Mittle & was	QC 1		

NDT003 n:\mtmapps\mtmdtlpi.qrp Page: 19 User ID: LONAKER Date: 04/15/04

Date: 02/16/2004

Page: 43 Date: 04/15/04 User ID: DURHAM

Quality Assurance Documentation for Part ID: SE121-001P 2-5-4 - Item: 81

Workorder: 64880/1-0 Sub:41 Op:160

	D	Prawing ID: SE121-001P Rev: 0	INSPECTION INSTRUCTIONS			F	RESULTS	INSPECTED BY			
SHEET	ZONE	CHARACTERISTIC	GAGE/EQUIP	EQUIP BY SAMPL SER# DATA/REMARKS				INSP	VERFD	AUDIT	]
*		(g  ,328")		QA		4470	P #4 -0.016 / +0.02	522			A
							4 P #5 -0.019 / +0.				
İ	İ	Profile Tolerance (+.188/140")					018		j	İ	ĺ
(10)		(tack welded vessel)						02-17-0			
*				QA		J-1165	LESS THAN 1.01	522			A
		Magnetic Permeability 1.01 Max.							Ì		
(20)		Record range (high / low)						02-17-0			

84880 PI	PPL NCS	K PVVS INS	PECTION REC	ORD		Inspecti	on Drawing	Number:	SE121-001	P-1MTM	Rev: 0B
Inspectio	n type: Fo	rmed Panel	interpass (	<b>*</b> } (	After struc	tural welding	After w	elding Port	Final Ins	pection	
		E121-001P				470 / J-770-			Date of Ins	pection: 02	2/17/04
	Profile	Meterial	Magnetic	Surface	Inspector	Point	Profile	Material	Magnetic	Surface	Inspector
Number	Deviation	Thickness	Permeability	Finish	Initials	Number	Deviation	Thickness	Permeabili	tFinish	Initials
1	0.053	0.385	LESS THAN 1.01	N/A	400	44	0.041	0.381	LESS THAN 1.01	N/A	
2	0.060	0.387	LESS THAN 1.01	N/A		45	0.046	0.361	LESS THAN 1.01	N/A	(87)
3	0.067	0.385	LESS THAN 1.01	N/A	A	46	0.047	0.385	LESS THAN 1.01	N/A	
4	0.073	0.383	LESS THAN 1.01	N/A	(	47	0.091				
5	0.079	0.383	LESS THAN 1.01	N/A		48	0.061				
6	0.089	0.387	LESS THAN 1.01	N/A		49	0.164	:			
7	0.097	0.385	LESS THAN 1.01	N/A		50	0.096				
8	0.101	0.385	LESS THAN 1.01	N/A		51	0.140				
9	0.109	0.384	LESS THAN 1.01	N/A		52	0.078				
10	0.117	0.382	LESS THAN 1.01	N/A		53	0.072				
11	0.118	0.384	LESS THAN 1.01	N/A		54	0.071				4
12	0.114	0.386	LESS THAN 1.01	N/A		55	0.034				(4774)
13	0.106	0.387	LESS THAN 1.01	N/A		56	0.058				4,
14	0.099	0.383	LESS THAN 1.01	N/A		57					
15	0.087	0.383	LESS THAN 1.01	N/A		58	l		1		
16	0.070	0.388	LESS THAN 1.01	N/A		59					
17	0.057	0.385	LESS THAN 1.01	N/A	1	60		•			Ţ
18	0.047	0.388	LESS THAN 1.01	N/A		61	.i				
19	0.040	0.383	LESS THAN 1.01	N/A		62	Ī				
20	0.033	0.380	LESS THAN 1.01	N/A		63		E			
21	0.025	0.385	LESS THAN 1.01	N/A	1.	64	1			1	
22	0.019	0.382	LESS THAN 1.01	N/A		65	I		1		
23	0.013	0.381	LESS THAN 1.01	N/A		66	<u></u>				
24	0.012	0.381	LESS THAN 1.01	N/A		67				ŀ	
25	0.009	0.383	LESS THAN 1.01	N/A		68		Ţ			
26	0.030	0.404	LESS THAN 1.01	N/A		69		1			
27	0.031	0.405	LESS THAN 1.01	N/A		70					
28	0.031	0.404	LESS THAN 1.01	N/A		71					
29	0.021	0.401	LESS THAN 1.01	N/A		72					
30	0.013	0.395	LESS THAN 1.01	N/A		73					
31	0.018	0.391	LESS THAN 1.01	N/A		74					
32	0.027	0.393	LESS THAN 1.01			75					
33	0.055	0.394	LESS THAN 1.01	N/A	<u> </u>	76					
34	0.077	0.394	LESS THAN 1.01	N/A		77					
35	0.078	0.392	LESS THAN 1.01	N/A		78					
36	0.076	0.390	LESS THAN 1.01	N/A		79					
37	0.072	0.389	LESS THAN 1.01			80					
38	0.067	0.386	LESS THAN 1.01	N/A		81					
39	0.059	0.386	LESS THAN 1.01	N/A		82					
40	0.052	0.385	LESS THAN 1.01	N/A		83					
41	0.046	0.383	LESS THAN 1.01	N/A		84					
42	0.045	0.383	LESS THAN 1.01	N/A	(472)	85					
43	0.043	0.382	LESS THAN 1.01	N/A	(4)	86					

84880 P	PL NC8X	PVVS INS	PECTION REC					Number:			Rev: 08
		med Panel	interpass (			tural weldin					
Part # / P	enel#: S	E121-001P	PANEL # 5	Gage/St	d S/N(s): 4	470 / J-770-	NDT / J-110	85	Date of Ins		
Point	Profile	Material	Magnetic	Surface	Inspector	Point	Profile	Material	Magnetic	Surface	Inspector
Number	Deviation	Thickness	Permeability	Finish	Initials	Number	Deviation	Thickness	Permeabili	tFinish	Initials
1	0.038	0.428	LESS THAN 1.01	N/A		44	-0.003		1		
2	0.024	0.426	LESS THAN 1.01	N/A		45	0.013				
3	0.026	0.425	LESS THAN 1.01	N/A		46	0.088	"			
4	0.040	0.422	LESS THAN 1.01	N/A		47	0.079				
5	0.044	0.422	LESS THAN 1.01	N/A		48	0.045			<u> </u>	<u> </u>
6	0.035	0.420	LESS THAN 1.01	N/A		49	-0.003	1	[		
7	0.020	0.423	LESS THAN 1.01	N/A		50	0.042		_		1 1 1
8	0.007	0.424	LESS THAN 1.01	N/A		51	0.014				
9	0.001	0.421	LESS THAN 1.01	N/A		52	0.050				+
10	-0.010	0.422	LESS THAN 1.01	N/A		53	0.075	ļ		ļ	+
11	-0.011	0.422	LESS THAN 1.01	N/A	$oxed{oxed}$	54	0.050	ļ			
12	-0.015	0.422	LESS THAN 1.01	N/A		55	0.058	<u> </u>			
13	-0.017	0.424	LESS THAN 1.01	N/A	<b> </b>	56	-0.002		<u> </u>		<del>                                     </del>
14	-0.015	0.423	LESS THAN 1.01	N/A	<del>                                     </del>	57	0.054		<u> </u>		+
15	-0.009	0.426	LESS THAN 1.01	N/A	$\vdash$	58	0.063	<u> </u>	ļ	<u> </u>	<del>                                     </del>
16	-0.002	0.424	LESS THAN 1.01	N/A		59	0.069	-	<del>                                     </del>	<u> </u>	<del></del>
17	0.007	0.420	LESS THAN 1.01	N/A		60	0.048	1	<del> </del>		+
18	0.018	0.421	LESS THAN 1.01	N/A		61	0.079		<del>                                     </del>		(474)
19	0.031	0.423	LESS THAN 1.01	N/A N/A	<del>                                     </del>	62 63	0.069		<del> </del>		<del>  ~~</del>
20	0.044	0.423	LESS THAN 1.01	N/A N/A	<del>                                     </del>	64	+	+	<del>                                     </del>	<del>]</del>	
21 22	0.063	0.422	LESS THAN 1.01 LESS THAN 1.01	N/A N/A	+ +	65	+	+	+	<u> </u>	+
23	0.031 0.028	0.416 0.417	LESS THAN 1.01	N/A	+ +	66		i	1		<del>-  </del>
23	0.028	0.417	LESS THAN 1.01	N/A	+ +	67	+	-	+		
25	0.010	0.417	LESS THAN 1.01	N/A	<del> </del>	68	1	<del> </del>	<del>                                     </del>		-
26	0.003	0.418	LESS THAN 1.01		<del>                                     </del>	69		1	<u> </u>	<del></del>	
27	0.004	0.417	LESS THAN 1.01		+ +	70	<del></del>	<del></del>	<del>†</del>		
28	0.005	0.417	LESS THAN 1.01	<del> </del>	<del>                                     </del>	71	1	<del> </del>			-
29	0.007	0.417	LESS THAN 1.01	-	<del>  " </del>	72	1	1	1	†"	
30	0.009	0.421	LESS THAN 1.01		+ +	73	1	1	1	1	
31	0.013	0.417	LESS THAN 1.01		<del>†</del>	74	1	1	<b>†</b> "		1
32	0.019	0.419	LESS THAN 1.01	-	1	75			1		
33	0.027	0.419	LESS THAN 1.01			76		i i		İ	
34	0.035	0.419	LESS THAN 1.01			77					
35	0.041	0.415	LESS THAN 1.01			78					
36	0.069					79					
37	0.065					80					
38	0.087					81					
39	0.088					82					
40	0.045					83					
41	0.026				*	84			1		
42	0.058					85			1		
43	0.039				(2)	86		<u> </u>	<u> </u>		

64880 PPPL NCSX PVVS INSPECTION RECORD Inspection Drawing Number: SE121-001P-1MTM Rev: 0B											
Inspectio	n type: Fo	rmed Panel	Interpass (a	¥ ) (	After struct	ural welding	. After w	elding Port	Final Ins	pection	··
		E121-001P	PANEL #4		d S/N(8): 44	70 / J-770-l	NDT / J-110	35	Date of Ins		/17/04
	Profil <del>e</del>	Material	Magnetic		Inspector	Point	Profile	Material	Magnetic	Surface	Inspector
Number	Deviation	Thickness	Permeability	Finish	Initia <u>ls</u>	Number	Deviation	Thickness	Permeabili	tFinish	Initials
1	0.034	0.395	LESS THAN 1.01	N/A	4m	44	1	<u> </u>		l	
2	0.044	0.395	LESS THAN 1.01	N/A		45					
3	0.052	0.396	LESS THAN 1.01	N/A		46					
4	0.056	0.394	LESS THAN 1.01	N/A		47					
5	0.052	0.401	LESS THAN 1.01	N/A		48_					
6	0.048	0.398	LESS THAN 1.01	N/A	<u> </u>	49					
7	0.042	0.395	LESS THAN 1.01	N/A		50		<u> </u>			
8	0.037	0.396	LESS THAN 1.01	N/A	<u> </u>	51					
9	0.032	0.394	LESS THAN 1.01	N/A	<u> </u>	52					<b>.</b>
10	0.027	0.394	LESS THAN 1.01	N/A		53		ļ			
11	0.022	0.394	LESS THAN 1.01	N/A	<u> </u>	54				<u> </u>	<u>                                      </u>
12	0.016	0.391	LESS THAN 1.01	N/A		55		ļ	ļ		<u> </u>
13	0.017	0.392	LESS THAN 1.01	N/A		56	<u>.</u>				
14	0.023	0.393	LESS THAN 1.01	N/A	$\vdash$	57	ļ	<del> </del>		<u> </u>	
15 16	0.052	0.398	LESS THAN 1.01	N/A		58		<del> </del>			<b>_</b>
17	0.055	0.397	LESS THAN 1.01	N/A N/A	<del>                                     </del>	59 60				<del> </del> -	<del> </del>
18	0.059 0.062	0.396 0.398	LESS THAN 1.01 LESS THAN 1.01	N/A N/A	<del></del>	61		-			ļ
19	0.064	0.396	LESS THAN 1.01	N/A	<del>  </del>	62	<u> </u>	<del> </del>		<del></del>	<del>                                     </del>
20	0.068	0.399	LESS THAN 1.01	N/A	<del>                                     </del>	63			<del> </del>	<del> </del>	<del> </del>
21	0.069	0.395	LESS THAN 1.01	N/A	<del>                                     </del>	64		<del></del>	<del> </del>		<del> </del>
22	0.071	0.397	LESS THAN 1.01	N/A	<del>! !                                  </del>	65			-	<del> </del>	<del>                                     </del>
23	0.076	0.393	LESS THAN 1.01	N/A	<del>                                      </del>	66	-			<del>                                     </del>	╂
24	0.077	0.396	LESS THAN 1.01	N/A	<del>†                                    </del>	67					<del>                                     </del>
25	0.083	0.394	LESS THAN 1.01	N/A	<del>                                     </del>	68					<del> </del>
26	0.086	0.395	LESS THAN 1.01	N/A	<del>                                     </del>	69	<del>                                     </del>		<u> </u>		<del>                                     </del>
27	0.090	0.396	LESS THAN 1.01	N/A	<del>                                     </del>	70	<del> </del>		<del> </del>		<del>                                     </del>
28	0.088	0.396	LESS THAN 1.01	N/A	<del>                                     </del>	71	<del> </del>	<del>                                     </del>	<u> </u>		<del> </del>
29	0.084	0.398	LESS THAN 1.01	N/A		72			<del>                                     </del>		<del>                                     </del>
30	0.079	0.396	LESS THAN 1.01	N/A		73	· · · · · ·		·	1	<del> </del>
31	0.056	1				74					<del>                                     </del>
32	0.071				<b>\</b>	75	1				<del>                                     </del>
33	0.077	1	1		1	76					<del>                                     </del>
34	0.053	1	j			77		Ť	<u> </u>		<del>-</del>
35	0.069					78					
36	0.041					79					
37	0.021					80					
38	0.023					81					
39						82		_			
40	<u> </u>		<u> </u>			83					
41			1			84					
42						85			L		
43			<u> </u>			86		1			



Page: 44 Date: 04/15/04 User ID: DURHAM

Quality Assurance Documentation for Part ID: SE121-001P 2-5-4 - Item: 85

Workorder: 64880/1-0 Sub:41 Op:175

	D	Prawing ID: SE121-001P Rev: 0	INSPECTION INS	TRUC	TIONS				INSPECTED BY		
SHEET	ZONE	CHARACTERISTIC	GAGE/EQUIP	DATA/REMARKS	INSP	VERFD	AUDIT				
*		(g  ,288")		QA		4470	P #2 +0.009 / +0.16	522			A
							4 P #4 +0.016 / +0			1	
							.090 P #5 -0.017 /			1	
Ì	İ	Profile Tolerance (+.188/140")			j j		+0.088	j	j	ĺ	ĺ
(10)		(tack welded vessel)						02-18-0			
*				QA		J-1165	LESS THAN 1.01	522			A
	İ	Magnetic Permeability 1.01 Max.							ĺ		Ì
(20)		Record range (high / low)						02-18-0			

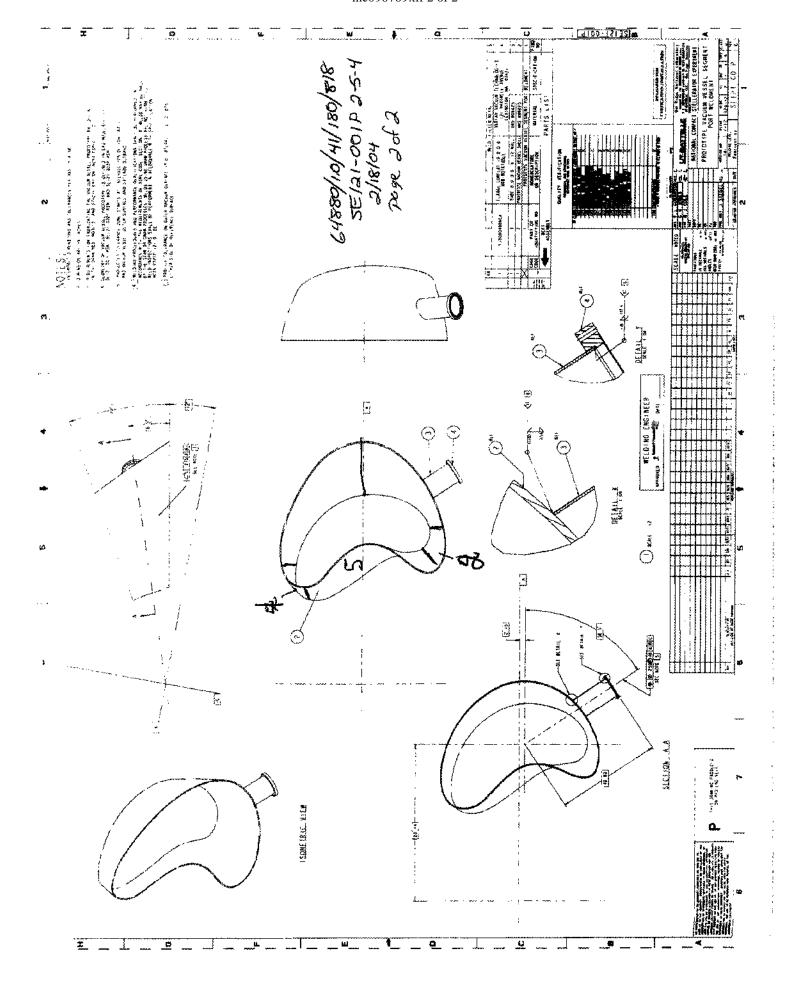
-		
	 <b>133</b> )	

# MQS Inspection, inc. 5307 West 86th Street Indianapolis, IN 46268

Phone: 317-872-8196

MOSW.0.4.371-FO	DOUG BARNA	GRAPHIC RE	DODE Dawn	الحال
Med Mink a 11	DATE:	2/18		C 01
Customer: _	Major		Machine	
Customer: _	1458 E.			<del>-</del>
<del>-</del>	Indole, I		•	<del></del>
Customer's P				
	1: Same			
				<b></b>
Hem Descrip	tion: <u>SE/</u> é	11-001P	2-5-4	
100% Insp	<u></u>	Spoi	INID	

			872-4		<i>1.</i> .		nepSpot Inep
RIAL NO. or PIEC	ENO.: 6	488	30/	1.0	141	/180/818	TECHNIQUE DATA
feld No.	Nog	ACC.	REJ.		CODE	REWARKS	Impection Specification: ASME VIII Div. I UW-
5-4	0-1	X		<del> </del>		<u> </u>	Acceptance Standard: ASME VIII Div. 1 UW-51
2-5	0-1	<del></del>		<del> </del>			RT Procedure No.:
<u>a.J</u>	/-a	<b>*</b>			P		
							<b>⊗ □ □ ⊗ ⊗ SOUR</b>
					ļ		╗╒╬╬╬╬╬╬╬╬╬╬╬╬╬╬╬╬╬╬╬╬╬╬╬╬╬╬╬╬╬╬╬╬╬╬╬╬
	-		-		_		
			<u> </u>		-		
							B > 1 A A
	_		<u> </u>		<del>                                     </del>		
			├				→ © > • → → **source
	-		╁─	<del> </del>			
							FLM 5
				<u> </u>			
<u></u>						·	
· · · · · · · · · · · · · · · · · · ·	-			-			SOURCE PENE.
·—·	+	-					SOURCE POSITIONED PENE.
				<u> </u>	•		IN CENTER OF PIPE
			ļ				MATERIAL: 625 Thoral
<del> </del>							PIPE SIZE: NA WALL THICKNESS: .375"
	+			<del> </del> -	-	·····	WELD PROCESS: SMAWGTAWGMAW SOURCE: ISOTOPE: #28/A32 CLIRER: #26_ KVP/MA: A
-	_			-			DINSICAL SIZE ./54"
							EXPOSURE TIME: 1:45 SFD: /5"
							FLM/OBJECT INCHES: CONTACT
	+			-			GEOMETRIC UNIHARPHESS: \$.000"  PENETRAMETER: TYPE SIZE: ASTM 18
<del></del>	+	-					PENETRAMETER: TYPE SIZE: ASTM /8  MATERIAL: FINANCIAL PLACEMENT: 25
							SHIMS: MATERIAL: NA THICKNESS: NA
							MARKERINO BELT: Pb #5
	-		<u> </u>	-	<del>  </del>		FILM: BRAND: Kodak TYPE: AR SIZE: 4.5" x /7" LOAD: STAYLE EMULSION(S)#: N/A
<u> </u>			$\vdash$		-		SITE: 4.5" x /7" LOAD: Sityle  EMULSION(S)#: N/A
			<del> </del>	<del>                                     </del>			SCREENS: FRONT: ACCO BACK: ACCO BACKING: A
							VIEWING: SINGLE: DOUBLE:
							DENSITY (PEN.)
	4				<u> </u>		DENSITY (WELD) MIN/MAX:
******				ODE			20 4
- Porosity		5	31 - 3	Slag ir	nclusio	ns - Ti — Tungstjen Inclusio	n 1. Kobert Wearen 694371 II
- Crack	Samber	ı	8 <b>7</b> – 18	Burn T	prova	h CV - Roof Concavity	RADIOGRAPHER
- Incomplete i - Incomplete i	rusion Panainoi	tan I	MI — I UC	vivii i Unde	hrouğ Ivori	n CX — Moor Convexury OX — Oxidiation	1. Roboto Wenner Step 371 56 MIERPREIER Deut D. Edward 2/18/
- Surface						,	A





**SE121-001P TEST** 

#### Table of Contents Quality Assurance Documents For Workorder: 64880/1.0

Page: 4 Date: 04/15/04 User ID: DURHAM

Customer: 8780 - PRINCETON PLASMA PHYSICS LAB Customer P.O.: S-04344-F

**Customer Part ID: SE121 - NSCX Vacuum Vessel Prototype** 

Item#	Sub	Op	Pc	Document Description / Material Description / File Name / Heat Lot
88	26	60		Inspection Data Checklist: 8 steps
89	26	70		Inspection Data Checklist: 3 steps
90	26	80		Inspection Data Checklist: 5 steps
91	26	80		Nondestructive Visual Test Certification #7892 - MTM WELD INSPECTION FORM
92	26	90		Inspection Data Checklist: 2 steps
93	26	100		Inspection Data Checklist: 5 steps
94	26	100		Nondestructive Visual Test Certification #7900 - MTM WELD INSPECTION FORM
95	26	110		Inspection Data Checklist: 2 steps
96	26	120		Inspection Data Checklist: 5 steps
97	26	120		Nondestructive Visual Test Certification #7902 - MTM WELD INSPECTION FORM
98	26	130		Inspection Data Checklist: 2 steps
99	26	140		Inspection Data Checklist: 5 steps
100	26	140		Nondestructive Visual Test Certification #7909 - MTM WELD INSPECTION FORM
101	26	150		Inspection Data Checklist: 2 steps
102	26	160		Inspection Data Checklist: 5 steps
103	26	160		Nondestructive Visual Test Certification #7914 - MTM WELD INSPECTION FORM
104	26	170		Inspection Data Checklist: 2 steps

Nondestructive Visual Test Certification #7915 - MTM WELD INSPECTION FORM

Nondestructive Visual Test Certification #7918 - MTM WELD INSPECTION FORM

Test Certification: RADIOGRAPHIC CERTIFICATE - mc096219.tif

Map(s): SE121-001P-1MTM - Same as Item #111

#### SE121-001P - PVVS PRIMARY WELDMENT

Inspection Data Checklist: 5 steps

Inspection Data Checklist: 2 steps

Inspection Data Checklist: 5 steps

Inspection Data Checklist: 2 steps

180

180

190

200

200

210

230

230

26

26

26

26

26

26

26

26

105

106

107

108

109

110

111

112

Item#	Sub	Op	Pc	Document Description / Material Description / File Name / Heat Lot
113	0	10	10	$Material\ Certification:\ Trace\ ID:\ 94881\ /\ INCONEL 625\_062\_GTAW\ -\ WELD\ WIRE/GTAW,\ .062\ DIA\ -\ mc095279.pdf\ /\ 2653-8-4201\ /\ AB8051\ /\ AV8128$
114	0	10	10	$Material\ Certification:\ Trace\ ID:\ 94238\ /\ INCONEL 625\_062\_GTAW\ -\ WELD\ WIRE/GTAW,\ .062\ DIA\ -\ mc094944.pdf\ /\ 2653-8-4201\ /\ AB8051\ /\ AV8128$
115	0	10	10	$Material\ Certification:\ TRACE\ ID:\ 38561\ /\ INCONEL625\_062\_GTAW\ -\ WELD\ WIRE/GTAW,\ .062\ DIA\ -\ MC074409.TIF\ /\ 2653-8-4201\ /\ AB8051\ /\ AV8128$
116	0	10	30	Material Certification: / INCONEL625_093_GTAW - WELD WIRE/GTAW, .093 DIA - MC075552.TIF / CB7996 / CT7519
117	0	10	30	Material Certification: Trace ID: 95570 / INCONEL625_093_GTAW - WELD WIRE/GTAW, .093 DIA - mc095629.pdf / CB7996 / CT7519
118	0	10	30	Material Certification: TRACE ID: 41171 / INCONEL625_093_GTAW - WELD WIRE/GTAW, .093 DIA - MC075605.TIF / CB7996 / CT7519
119	0	10	40	Material Certification: / INCONEL625_035_GMAW - WELD WIRE/GMAW, .035 DIA - mc068650.tif / VX3417AK
120	40	10		Inspection Data Checklist: 6 steps
121	40	40		Inspection Data Checklist: 8 steps

Page: 45 Date: 04/15/04 User ID: DURHAM

Quality Assurance Documentation for Part ID: SE121-001P TEST - Item: 88

Workorder: 64880/1-0 Sub:26 Op:60

	D	Drawing ID: SE121-001P Rev: 0	INSPECTION INS	TRUC	TIONS	]	RESULTS	INS	SPECTED	BY	
SHEET	ZONE	CHARACTERISTIC	GAGE/EQUIP	BY	SAMPL	SER#	DATA/REMARKS	INSP	VERFD	AUDIT	1
*		Verify Panel Joint Alignment Weld Seam # 2-5		MFG			LESS THAN .020 MISM ATCH	791	933		A
(10)		(.02" Max)		CWI				01-28-0	01-28-0	! 	
*		Verify Panel / Rest Stop Position		MFG			LESS THAN .090	791			A
(20)		Panel #2 (009" Gap)			İ			01-28-0			İ
*		Verify Panel / Rest Stop Position		MFG			LESS THAN .090	791			A
(30)		Panel #5 (009" Gap)		İ				01-28-0			İ
*		CWI / TEAM LEADER VERIFY SHIELDING GAS		QA			ACCEPTABLE TO WPS 90 PPPL REV 0 20 CFH FLOW/ARGON GA	İ			A
(40)	!	AND PURGE GAS COMPLIANCE PRIOR TO OPERATION START AND THROUGH COMPLETION						01-28-0			
*		CWI / TEAM LEADER VERIFY WELD FILLER MATERIAL COMP PRIOR TO OPERATION START		QA			HT LOT AV8128 / TRA CE TICKET #94881 6 25 INCO	791			<b>A</b>
(50)		AND THROUGH COMPLETION						01-28-0			Ĺ
*		CWI / TEAM LEADER		QA			STAINLESS STEEL 300 SERIES CONSTRUCTIO N,STAINLESS STEEL W OOL	!			A
(60)		VERIFY PURGE DAM MATERIAL COMPL PRIOR TO OPERATION START AND THROUGH COMPLETION						01-28-0			
*				QA			VERIFED PER WELDE QUALIFICATION CHEC	!			A



Page: 46 Date: 04/15/04 User ID: DURHAM

	CWI / TEAM LEADER		S	SYSTEM			_
	VERIFY WELDER QUALIFICATIONS CO						
	PRIOR TO OPERATION START						
(70)	AND THROUGH COMPLETION				01-28-0		
*		QA	W.	VELDER SET AT 140 M	791	A	ł
			A	X AMPERAGE AT TAC			
	CWI / TEAM LEADER			WELD OP			
	VERIFY PARAMETER COMPLIANCE						
	PRIOR TO OPERATION START					İ	
(80)	AND THROUGH COMPLETION				01-28-0		



Page: 47 Date: 04/15/04 User ID: DURHAM

Quality Assurance Documentation for Part ID: SE121-001P TEST - Item: 89

Workorder: 64880/1-0 Sub:26 Op:70

	D	Prawing ID: SE121-001P Rev: 0	INSPECTION INS	TRUC	TIONS	]	RESULTS	INSPECTED BY			
SHEET	ZONE	CHARACTERISTIC	GAGE/EQUIP	BY	SAMPL	SER#	DATA/REMARKS	INSP	VERFD	AUDIT	]
*		(g  ,188")		QA		4470	+0.003 / +0.096	522			A
İ		Upper Half Of Bilateral Tolerance		j	j j			j			ĺ
		(tack welded vessel)									
(10)		At weld seam only (development panel)						01-27-0			
*				QA		J-1165	LESS THAN 1.01	522			A
İ	İ	Magnetic Permeability 1.01 Max.		j	İ			j			İ
		Record range (high / low)									
(20)		At weld seam only (development panel)						01-27-0			
*				QA		J-770-NDT	0.380-0.389	522			A
İ	İ	Material Thickness		j	İ		İ	İ			İ
(30)		.375 +.04/-0"						01-27-0			

Page: 48 Date: 04/15/04 User ID: DURHAM

Quality Assurance Documentation for Part ID: SE121-001P TEST - Item: 90

Workorder: 64880/1-0 Sub:26 Op:80

	D	Prawing ID: SE121-001P Rev: 0	INSPECTION INSTRUCTIONS			]	RESULTS	INSPECTED BY			
SHEET	ZONE	CHARACTERISTIC	GAGE/EQUIP	BY	SAMPL	SER#	DATA/REMARKS	INSP	VERFD	AUDIT	
*				QA			40 CFH@WELDER / 20	791			A
	!!!	CWI / TEAM LEADER					FH PURGE ARGON GA				
	!	VERIFY SHIELDING GAS									
	!	AND PURGE GAS COMPLIANCE PRIOR TO OPERATION START							<u> </u> 		
(10)	!!	AND THROUGH COMPLETION						01-30-0	ļ 		
*				QA			INCO 625 HT LOT AV8	791			$\mathbf{A}$
	İ	CWI / TEAM LEADER			j j		128				İ
	!	VERIFY WELD FILLER MATERIAL COMP		ļ					ĺ		ĺ
(20)	!!	PRIOR TO OPERATION START						01.20.0	ļ i		
(20)		AND THROUGH COMPLETION		0.4			200 GEDIEG GELDH EG	01-30-0			┤.
*	<u> </u>			QA			300 SERIES STAINLES	791			A
	 	CWI / TEAM LEADED					S STEEL / S.S. WOO		 		
		CWI / TEAM LEADER  VERIFY PURGE DAM MATERIAL COMPL					L 				
	!	PRIOR TO OPERATION START		Ì					!		
(30)		AND THROUGH COMPLETION						01-30-0	ĺ		j
*				QA			VERIFIED TO MTM WE	791			$\mathbf{A}$
	!!	CWI / TEAM LEADER					D QUALIFICATIONS				
}		VERIFY WELDER QUALIFICATIONS CO									
(40)	 	PRIOR TO OPERATION START AND THROUGH COMPLETION						01-30-0	<u> </u> 		
*		AND TIROUGH COMI LETION		QA			75 / 175MPS/ .062	791			$\mathbf{A}$
				QA			FILLER WPS 390 PP	//1	! 		
}	<u> </u>	CWI / TEAM LEADER					REV 0		 		
İ		VERIFY PARAMETER COMPLIANCE			i i				İ		İ
Ì	!!	PRIOR TO OPERATION START		İ					į		İ
(50)		AND THROUGH COMPLETION						01-30-0			



1458 E. 19th Street, Indianapolis, In 46218 TEL:(317)636-6433 FAX:(317)634-9420

# **Nondestructive Test** Certification for Visual Inspection Quality Assurance Documentation for Part ID: SE121-001P TEST - Item: 91

<b>Date of Inspection:</b> 0	Type of	Material:625	INC	ONEL	-	NDT#:7892					
Stage of Inspection: [ ] Incoming Inspection [x] In-Process Inspection [ ] After Repair [ ] Final Inspection	] Incoming Inspection							Test Being Run to:  [x] Router Instructions  [ ] Drawing  [ ] Test Plan  [ ] Technique Card	Router Instructions		
MTM Job Number: Resource ID: Part ID:	230-FABRICAT SE121-001P TE WELD DEVELC	ION - WE ST	IDNER	Test Quantity Insp Quantity Acce Quantity Rejo Run H	epted: ected:	1 1 0 0.0					
Customer Inspection Plan: Test Step: Revision: Material Test Number:				Customer Spec MTM Spec Acceptance	Numbe	r:	-	ction Criteria:			
Inspection Magnification Used: Light Source Used:			.IGHT								
Filler Material Certs PQR/WPS WPQ Joint Preparation Fit-up Pre-Weld Cleaning	Pre-Weld Inspection         Acc         Rej         N/A         In-Proc           Base Material Certs:         []         []         [x]         Prehea           Filler Material Certs:         []         []         [x]         Proper Fill           PQR/WPS:         []         []         [x]         Shielding           WPQ:         []         []         [x]         Welder Co           Joint Preparation:         []         []         [x]           Fit-up:         []         []         [x]           Pre-Weld Cleaning:         []         []         [x]           Equip Condition/Calibr:         []         []         [x]         In				[] [] [x] [] []	Rej [] [] [] [] [] [] [] [] [] [] [] []	N/A   [x]	Post-Weld Inspection  Welds Properly Completed:	Acc [] [] [] [] [] [] [] [] [] [] [] [] []	[x] [x] [x] [x] [x] [x] [x] [x]	
		<u>'</u>		Inspection Requir	ements	:	<u>'</u>				
100 % of all access	sible surfaces	[ ] Join	t Preps	[x] Root Pass		[ ] Bad	ck Gouge	e [] Cover Pass [	] Other		
Notes: Visual inspection of root pas	s on test joint. \	Weld acc	eptable to c	ustomer drawing /	specific	ation re	equireme	nts.			
This is to certify that the piec shown.  Inspector:	es specified hav		nspected in	accordance with t			าร	AWS 1 SME I SME IS SOUTH			



Page: 49 Date: 04/15/04

Date: 04/15/04 User ID: DURHAM

Quality Assurance Documentation for Part ID: SE121-001P TEST - Item: 92

Workorder: 64880/1-0 Sub:26 Op:90

	Drawing ID: SE121-001P Rev: 0		INSPECTION INS	TRUC	TIONS	F	RESULTS	INSPECTED BY			
SHEET	ZONE	CHARACTERISTIC	GAGE/EQUIP	BY	SAMPL	SER#	DATA/REMARKS	INSP	VERFD	AUDIT	]
*		(g  ,208")		QA		4470	+0.016 - +0.094	522			A
		Profile Tolerance (+.188 /020")								İ	ĺ
		(tack welded vessel)									
(10)		At weld seam only (development panel)						01-30-0			
*				QA		J-1165	LESS THAN 1.01	522			A
İ		Magnetic Permeability 1.01 Max.			İ			İ			İ
		Record range (high / low)									
(20)		At weld seam only (development panel)						01-30-0			

Page: 50 Date: 04/15/04 User ID: DURHAM

Quality Assurance Documentation for Part ID: SE121-001P TEST - Item: 93

Workorder: 64880/1-0 Sub:26 Op:100

	D	Prawing ID: SE121-001P Rev: 0	INSPECTION INS	TRUC	TIONS	]	RESULTS	INSPECTED BY			l
SHEET	ZONE	CHARACTERISTIC	GAGE/EQUIP	BY	SAMPL	SER#	DATA/REMARKS	INSP	VERFD	AUDIT	ł
*				QA			40 CFH @WELDER / 2	791			A
	[	CWI / TEAM LEADER		]			0CFH AT PURGE				l
	ļ	VERIFY SHIELDING GAS						ļ	ļ		1
		AND PURGE GAS COMPLIANCE									l
(10)	}	PRIOR TO OPERATION START AND THROUGH COMPLETION						01-30-0		 	i
*	<u> </u>	AND THROUGH COMPLETION		QA			INCO 625 HT AV8128	791			A
	 	CWI / TEAM LEADER		QA			.062 DIAM.	/71	 	 	A
	İ	VERIFY WELD FILLER MATERIAL COMP					.002 DIAWI.	<u> </u>	ļ 	! 	l
İ	İ	PRIOR TO OPERATION START									l
(20)	İ	AND THROUGH COMPLETION		ĺ				01-30-0	İ		l
*				QA			300 SERIES SS / S.S	791			A
	[	CWI / TEAM LEADER		ļ			.WOOL	]	]		ļ
		VERIFY PURGE DAM MATERIAL COMPL						ļ	ļ		
(20)	ļ	PRIOR TO OPERATION START						01 20 0	 		l
(30)		AND THROUGH COMPLETION		0.4			VERIFIED TO WPS 390	01-30-0			
"				QA			PPPL REV 0 PER MTM	/91 		 	A
	 						QUALIFICATION CHEC	 	 	 	i
	 	CWI / TEAM LEADER					K	1 	 	 	i
1	i	VERIFY WELDER QUALIFICATIONS CO								! 	l
İ	İ	PRIOR TO OPERATION START		ĺ				İ	İ		ĺ
(40)		AND THROUGH COMPLETION						01-30-0			l
*				QA			75 TO 175 .062 FIL	791			A
	ļ	CWI / TEAM LEADER					LER	ļ	ļ		
		VERIFY PARAMETER COMPLIANCE									ł
(50)		PRIOR TO OPERATION START						01 20 0			i
(50)		AND THROUGH COMPLETION						01-30-0			ı



1458 E. 19th Street, Indianapolis, In 46218 TEL:(317)636-6433 FAX:(317)634-9420

## Nondestructive Test Certification for Visual Inspection

Quality Assurance Documentation for Part ID: SE121-001P TEST - Item: 94

Date of Inspection:02/02/2004 Type of				Material:625	INC	ONEL	-	NDT#:7900					
Stage of Inspection: [ ] Incoming Inspection [x] In-Process Inspection [ ] After Repair [ ] Final Inspection	[ ] Incoming Inspection       [x] Weldment       [ ] Casting         [x] In-Process Inspection       [ ] Bar Stock       [ ] Plate         [ ] After Repair       [ ] Forging       [ ] Other							Test Being Run to:  [x] Router Instructions [] Drawing [] Test Plan [] Technique Card  Heat Trea [] Yes [x] No			ed:		
MTM Job Number: Resource ID:	705-WELD EI SE121-001P <sup>-</sup>	NGINEEF		Test Quantity Insp Quantity Acce Quantity Rej Run H	epted: ected:	: 1 1 0							
Customer Inspection Plan: Test Step: Revision: Material Test Number:				MTM Spec	Inspection Criteria: Customer Specification: ASME SECTION V ARTICLE 6 MTM Spec Number: N/A Acceptance Standard: AWSD1.6 PARA 6.29.1								
Inspection Magnification Used: Light Source Used:													
Pre-Weld Inspection  Base Material Certs Filler Material Certs PQR/WPS WPQ Joint Preparation Fit-up Pre-Weld Cleaning Equip Condition/Calibr		N/A   [x]	Prehe Proper Fil Shieldin Welder Co	cess Inspection at/Interpass Temp. ler Material/Flux. g Gas/Back Purge. pnforming to WPS.	: [] : [] : [x] : [] : []	Rej [] [] [] [] [] [] [] [] [] [] []	N/A	Post-Weld Inspection Welds Properly Completed: Weld Surfaces: Weld Dimensions: Weld Contours: Post-Weld Cleaning: Distortion of Part:		Rej [] [] [] []	N/A [x] [x] [x] [x] [x] [x]		
% of all access	sible surfaces	[ ] [0	oint Preps	Inspection Requir			ck Goug	ge []Cover Pass	[] Other				
70 Of all access.	Sible Sulfaces	[ ] 30	ли г терз ————	[x] 1100011 833		[ ] Da		e [] Cover i ass					
Notes: Root pass of weld test / dev	elopment pan	el fabricat	ion operation	#3 was inspected	. No re	jectable	indication	ons were noted at the time of in	spection				
This is to certify that the piec shown.  Inspector:	es specified h		ı inspected in	accordance with t			ns	Michael Trosm	ROSEN				

Page: 51 Date: 04/15/04 User ID: DURHAM

Quality Assurance Documentation for Part ID: SE121-001P TEST - Item: 95

Workorder: 64880/1-0 Sub:26 Op:110

Drawing ID: SE121-001P Rev: 0			INSPECTION INSTRUCTIONS			F	INSPECTED BY				
SHEET	ZONE	CHARACTERISTIC	GAGE/EQUIP	BY	SAMPL	SER#	DATA/REMARKS	INSP	VERFD	AUDIT	]
*		(g  ,228")		QA		4470	+0.012 / +0.093	522			A
		Profile Tolerance (+.188/040")								İ	ĺ
		(tack welded vessel)									
(10)		At weld seam only (development panel)						02-02-0			
*				QA		J-1165	LESS THAN 1.01	522			A
ĺ		Magnetic Permeability 1.01 Max.			İ			İ			İ
		Record range (high / low)								İ	Ì
(20)		At weld seam only (development panel)						02-02-0			

Page: 52 Date: 04/15/04 User ID: DURHAM

Quality Assurance Documentation for Part ID: SE121-001P TEST - Item: 96

Workorder: 64880/1-0 Sub:26 Op:120

Drawing ID: SE121-001P Rev: 0			INSPECTION INSTRUCTIONS			I	INSPECTED BY				
SHEET	ZONE	CHARACTERISTIC	GAGE/EQUIP	BY	SAMPL	SER#	DATA/REMARKS	INSP	VERFD	AUDIT	
*				QA			40 CFH @WELDER / 20	791			A
		CWI / TEAM LEADER					CFH @ PURGE				
		VERIFY SHIELDING GAS									
	!!	AND PURGE GAS COMPLIANCE PRIOR TO OPERATION START						}			
(10)	!!	AND THROUGH COMPLETION						02-02-0			
*		THE THROUGH COM ESTION		QA			INCO 625 HT LOT AV	791			A
Ì		CWI / TEAM LEADER					8128 .062 DIAM.				
j j		VERIFY WELD FILLER MATERIAL COMP						İ		İ	
	!!	PRIOR TO OPERATION START									
(20)		AND THROUGH COMPLETION						02-02-0			
*		CWILL/THE AMALE A DED		QA			300 SERIES S.S. / S	791			A
		CWI / TEAM LEADER VERIFY PURGE DAM MATERIAL COMPL					S.WOOL INSERT	}			
		PRIOR TO OPERATION START						! 	<u> </u>		
(30)		AND THROUGH COMPLETION						02-02-0			ĺ
*				QA			ACCEPTABLE TO MTM	791			A
							QUALIFICATION CHEC	İ			
							PER WPS 390 PPPL R				
	!!!	CWI / TEAM LEADER					EV O				
		VERIFY WELDER QUALIFICATIONS CO PRIOR TO OPERATION START									
(40)	 	AND THROUGH COMPLETION						02-02-0	 		
*		AND TIMOCOTI COMI LETION		QA			75- 175 AMPS .062	791			A
				Q 1			FILLER (ALL PARAME		<u> </u>		1.1
		CWI / TEAM LEADER					TERS PER WPS)				
	!!!	VERIFY PARAMETER COMPLIANCE					,	İ			
	!!	PRIOR TO OPERATION START						ļ			
(50)		AND THROUGH COMPLETION						02-02-0			



1458 E. 19th Street, Indianapolis, In 46218 TEL:(317)636-6433 FAX:(317)634-9420

# Nondestructive Test Certification for Visual Inspection

Quality Assurance Documentation for Part ID: SE121-001P TEST - Item: 97

			pe of Ma	aterial:625	INCON	NI	DT#: <b>7902</b>	
Stage of Inspection: [ ] Incoming Inspection [x] In-Process Inspection [ ] After Repair [ ] Final Inspection	Manufacturing [x] Weldment [ ] Bar Stock [ ] Forging	sting te er	Surface Co [ ] Machi [ ] Rough [x] Other AS-WELD	ned 1		Test Being Run to:  [x] Router Instructions  [ ] Drawing  [ ] Test Plan  [ ] Technique Card	Heat Treated: [ ] Yes [x] No	
MTM Job Number: Resource ID: Part ID: Part Name: Serial Number:	Serial Number: Customer P.O.: S-04344-F Customer Unit/Plant:  ustomer Inspection Plan: Test Step: Revision:				esults: .ted: .ted: .ted: .ted: urs:	1 1 0 0.0		
	Test Step: Revision:				Number: N	NSME SEC <sup>.</sup> NA	pection Criteria: TION V ARTICLE 6 PARA 6.29.1	
Inspection Magnification Used: Light Source Used:								
Pre-Weld Inspection  Base Material Certs Filler Material Certs PQR/WPS WPQ Joint Preparation Fit-up Pre-Weld Cleaning Equip Condition/Calibr		[x]   Proj [x]   Sh	oer Filler M ielding Ga der Confor Interp	Inspection terpass Temp: Material/Flux: s/Back Purge: ming to WPS: Root Pass: Fill Pass: Cover Pass: pass Cleaning: ortion of Part:	Acc   Re	[x] [x] [x] [x] [x] [x] [x] [x] [x] [x]	Post-Weld Inspection Welds Properly Completed: Weld Surfaces: Weld Dimensions: Weld Contours: Post-Weld Cleaning: Distortion of Part:	[] [] [x] [] [x] [] [x] [] [] [x] [] [x] [] [x] [x
			Insp	ection Require	ments:			
% of all access	sible surfaces	[ ] Joint Pre		[ ] Root Pass RMEDIATE FILI		Back Goug	ge [] Cover Pass	[x] Other
Notes: Filler pass of weld test / dev	elopment panel	fabrication op	eration #4 v	was inspected.	No rejecta	able indicati	ons were noted at the time of in	spection
This is to certify that the piec shown.  Inspector:	es specified hav		cted in acc		e specifica		Daylor D. Edwards	

NDT003 n:\mtmapps\mtmdtlpi.qrp Page: 22 User ID: LONAKER Date: 04/15/04



Page: 53 Date: 04/15/04

Date: 04/15/04 User ID: DURHAM

Quality Assurance Documentation for Part ID: SE121-001P TEST - Item: 98

Workorder: 64880/1-0 Sub:26 Op:130

	D	Prawing ID: SE121-001P Rev: 0	INSPECTION INS	STRUC	TIONS		RESULTS	INSPECTED BY			]
SHEET	ZONE	CHARACTERISTIC	GAGE/EQUIP	BY	SAMPL	SER#	DATA/REMARKS	INSP	VERFD	AUDIT	
*		(g  ,248")		QA		4470	+0.023 / +0.097	522			A
	Ì	Profile Tolerance (+.188/060")			j j					1	ĺ
		(tack welded vessel)								1	
(10)		At weld seam only (development panel)						02-02-0		1	
*				QA		J-1165	LESS THAN 1.01	522			A
İ	j	Magnetic Permeability 1.01 Max.		İ	İ					Ï	ĺ
		Record range (high / low)			ĺ					ĺ	ĺ
(20)		At weld seam only (development panel)						02-02-0			

Page: 54 Date: 04/15/04 User ID: DURHAM

Quality Assurance Documentation for Part ID: SE121-001P TEST - Item: 99

Workorder: 64880/1-0 Sub:26 Op:140

	D	Prawing ID: SE121-001P Rev: 0	INSPECTION IN	STRUC	TIONS	]	RESULTS	INS	PECTEL	BY	
SHEET	ZONE	CHARACTERISTIC	GAGE/EQUIP	BY	SAMPL	SER#	DATA/REMARKS	INSP	VERFD	AUDIT	
*				QA			40@ WELDER 20CFH A	791			A
		CWI / TEAM LEADER					PURGE				
	!	VERIFY SHIELDING GAS						ļ	ļ		
	!	AND PURGE GAS COMPLIANCE									
(10)		PRIOR TO OPERATION START						00.00.0			
(10)		AND THROUGH COMPLETION						02-02-0			
*				QA			.093 625 INCO. HT	791		-	A
		CWI / TEAM LEADER					LOT CT7519				
		VERIFY WELD FILLER MATERIAL COMP						ļ	ļ		
(20)		PRIOR TO OPERATION START AND THROUGH COMPLETION						02-02-0		 	
(20)		AND THROUGH COMPLETION		0.4			CTAINI ECC CTEELL 20				
, ~				QA			STAINLESS STEELL 30	/91 	 	-	A
							0 SERIES / S.S. WOO		ļ		
		CWI / TEAM LEADER VERIFY PURGE DAM MATERIAL COMPL					L INSERT			 	
	!	PRIOR TO OPERATION START							 		
(30)		AND THROUGH COMPLETION						02-02-0			
*		Involutional Editory		QA			CERTIFIED PER MTM Q				A
				Q11			UALIFICATION SYSTE				
							WPS 390 PPPL REV			 	
		CWI / TEAM LEADER					0			 	
		VERIFY WELDER QUALIFICATIONS CO							ļ 		
i		PRIOR TO OPERATION START						İ	İ	i i	
(40)		AND THROUGH COMPLETION		İ				02-02-0		İ	
*				QA			100 - 210 AMPS .093	791			A
İ							FILLER ALL PARAMET	İ		j j	
İ					i i		ERS PER WPS 390PPPL	İ	ļ	j j	
j i		CWI / TEAM LEADER					REV 0	İ	İ	j i	
į i		VERIFY PARAMETER COMPLIANCE		İ				İ	İ	j i	
		PRIOR TO OPERATION START		Ì				Ì	Ì	j j	
(50)		AND THROUGH COMPLETION						02-02-0			



1458 E. 19th Street, Indianapolis, In 46218 TEL:(317)636-6433 FAX:(317)634-9420

# Nondestructive Test Certification for Visual Inspection

Quality Assurance Documentation for Part ID: SE121-001P TEST - Item: 100

Date of Inspection:0	ype of	Material:625	INCOI	NEL	NDT#:7909					
Stage of Inspection: [ ] Incoming Inspection [x] In-Process Inspection [ ] After Repair [ ] Final Inspection	Incoming Inspection In-Process Inspection After Repair Final Inspection  Part Information:  MTM Job Number: 64880/1.0 -Sub:26 -Op:140					•	Test Being Run to:  [X] Router Instruction  [] Drawing  [] Test Plan  [] Technique Card	ns [	eat Treat ] Yes (] No	ed:
MTM Job Number: Resource ID: Part ID: Part Name: Serial Number:	MTM Job Number: 64880/1.0 -Sub:26 -Op:140 Resource ID: 230-FABRICATION - WEIDNE Part ID: SE121-001P TEST Part Name: Serial Number: Customer P.O.: S-04344-F Customer Unit/Plant:  ustomer Inspection Plan: Test Step: Revision:					1 1 0				
	Test Step: Revision:				Number:	ASME S N/A	nspection Criteria: ECTION V ARTICLE 6 6 PARA 6.29.1			
Magnification Used:										
Filler Material Certs PQR/WPS WPQ Joint Preparation Fit-up Pre-Weld Cleaning	Pre-Weld Inspection				[] [] [] [x] [x] [x] []	Rej         N/           []         [x           []         [x           []         [x           []         [x           []         [x           []         [x           []         [x           []         [x	Welds Properly Com Weld St Weld Dime Weld Co Post-Weld Cl Distortion o	ppleted: [] urfaces: [] nsions: [] ntours: [] eaning: []	Rej [] [] [] [] [] []	N/A
		- '	]	Inspection Require	ments:		'			
% of all access	sible surfaces	[ ] Joint Pr	reps	[ ] Root Pass COVER PAS		] Back G	ouge [ ] Cover Pass	[x] Ot	her	
Notes: Cover pass of weld test / de	velopment pane	el fabrication o	operatior	n #5 was inspected.	No reje	ectable inc	dications were noted at the t	ime of inspec	tion	
This is to certify that the piece shown.  Inspector:	es specified ha		ected in	accordance with th			Daylor D. Edu	ado (1)		

NDT003 n:\mtmapps\mtndtlpi.qrp Page: 23 User ID: LONAKER Date: 04/15/04



Page: 55 Date: 04/15/04

Date: 04/15/04 User ID: DURHAM

Quality Assurance Documentation for Part ID: SE121-001P TEST - Item: 101

Workorder: 64880/1-0 Sub:26 Op:150

	D	Prawing ID: SE121-001P Rev: 0	INSPECTION INS	STRUC	TIONS		RESULTS	INSPECTED BY			]
SHEET	ZONE	CHARACTERISTIC	GAGE/EQUIP	BY	SAMPL	SER#	DATA/REMARKS	INSP	VERFD	AUDIT	
*		(g  ,268")		QA		4470	+0.017 / +0.097	522			A
	Ì	Profile Tolerance (+.188/080")						İ	İ	1	ĺ
		(tack welded vessel)								1	
(10)		At weld seam only (development panel)						02-03-0			
*				QA		J-1165	LESS THAN 1.01	522			A
İ	Ì	Magnetic Permeability 1.01 Max.		İ	j j			j	İ	ĺ	İ
		Record range (high / low)						İ	Ì	ĺ	ĺ
(20)		At weld seam only (development panel)						02-02-0			

Page: 56 Date: 04/15/04 User ID: DURHAM

**Quality Assurance Documentation for Part ID: SE121-001P TEST - Item: 102** 

Workorder: 64880/1-0 Sub:26 Op:160

D	Prawing ID: SE121-001P Rev: 0	INSPECTION INS	TRUC	TIONS	]	RESULTS	INS	PECTED	BY	]
ZONE	CHARACTERISTIC	GAGE/EQUIP	BY	SAMPL	SER#	DATA/REMARKS	INSP	VERFD	AUDIT	]
			QA			20 CFH PURGE / 40CF	791			A
	CWI / TEAM LEADER					H @ WELDER		ļ	ļ	
	!									
	!								 	
	!			 			02.02.0	 	 	
	AND THROUGH COMPLETION		0.4			062 625 INCO HT #				┤,
			QA				/91		 	A
						Į.				
	CWII (TEANALEADED					625 INCO HT # CT/51			 	
						9			 	
	!		İ					ļ	 	
							02-03-0	ļ	! 	
			OA			300 SERIES S.S. /				$\mathbf{A}$
	CWI / TEAM LEADER					ļ.		İ		
	VERIFY PURGE DAM MATERIAL COMPL		Ì	İ				ĺ		İ
								ĺ		ĺ
	AND THROUGH COMPLETION						02-03-0			╛
			QA			QUALIFIED PER MTM	791			A
						ELDER QUALIFICATIO				
	!		ļ			CHECK				
·	l l						02.02.0			
	AND THROUGH COMPLETION		0.1			0.62 55 455 43 500 0				┥.
			QA			!	791		l I	A
						!				
						1				
	!					PPL REV 0				
	!								 	
	AND THROUGH COMPLETION		1				02-03-0		 	
	ZONE	CWI / TEAM LEADER VERIFY SHIELDING GAS AND PURGE GAS COMPLIANCE PRIOR TO OPERATION START AND THROUGH COMPLETION  CWI / TEAM LEADER VERIFY WELD FILLER MATERIAL COMP PRIOR TO OPERATION START AND THROUGH COMPLETION  CWI / TEAM LEADER VERIFY PURGE DAM MATERIAL COMPL PRIOR TO OPERATION START AND THROUGH COMPLETION  CWI / TEAM LEADER VERIFY WELDER QUALIFICATIONS CO PRIOR TO OPERATION START AND THROUGH COMPLETION  CWI / TEAM LEADER VERIFY WELDER QUALIFICATIONS CO PRIOR TO OPERATION START AND THROUGH COMPLETION  CWI / TEAM LEADER VERIFY PARAMETER COMPLIANCE PRIOR TO OPERATION START	CWI / TEAM LEADER VERIFY SHIELDING GAS AND PURGE GAS COMPLIANCE PRIOR TO OPERATION START AND THROUGH COMPLETION  CWI / TEAM LEADER VERIFY WELD FILLER MATERIAL COMP PRIOR TO OPERATION START AND THROUGH COMPLETION  CWI / TEAM LEADER VERIFY PURGE DAM MATERIAL COMPL PRIOR TO OPERATION START AND THROUGH COMPLETION  CWI / TEAM LEADER VERIFY WELDER QUALIFICATIONS CO PRIOR TO OPERATION START AND THROUGH COMPLETION  CWI / TEAM LEADER VERIFY WELDER QUALIFICATIONS CO PRIOR TO OPERATION START AND THROUGH COMPLETION  CWI / TEAM LEADER VERIFY PARAMETER COMPLIANCE PRIOR TO OPERATION START	CWI / TEAM LEADER VERIFY SHIELDING GAS AND PURGE GAS COMPLIANCE PRIOR TO OPERATION START AND THROUGH COMPLETION  CWI / TEAM LEADER VERIFY WELD FILLER MATERIAL COMP PRIOR TO OPERATION START AND THROUGH COMPLETION  QA  CWI / TEAM LEADER VERIFY PURGE DAM MATERIAL COMPL PRIOR TO OPERATION START AND THROUGH COMPLETION  QA  CWI / TEAM LEADER VERIFY WELDER QUALIFICATIONS CO PRIOR TO OPERATION START AND THROUGH COMPLETION  QA  CWI / TEAM LEADER VERIFY WELDER QUALIFICATIONS CO PRIOR TO OPERATION START AND THROUGH COMPLETION  QA  CWI / TEAM LEADER VERIFY PARAMETER COMPLIANCE PRIOR TO OPERATION START	CWI / TEAM LEADER VERIFY SHIELDING GAS AND PURGE GAS COMPLIANCE PRIOR TO OPERATION START AND THROUGH COMPLETION  CWI / TEAM LEADER VERIFY WELD FILLER MATERIAL COMP PRIOR TO OPERATION START AND THROUGH COMPLETION  CWI / TEAM LEADER VERIFY PURGE DAM MATERIAL COMPL PRIOR TO OPERATION START AND THROUGH COMPLETION  QA  CWI / TEAM LEADER VERIFY PURGE DAM MATERIAL COMPL PRIOR TO OPERATION START AND THROUGH COMPLETION  QA  CWI / TEAM LEADER VERIFY WELDER QUALIFICATIONS CO PRIOR TO OPERATION START AND THROUGH COMPLETION  QA  CWI / TEAM LEADER VERIFY WELDER QUALIFICATIONS CO PRIOR TO OPERATION START AND THROUGH COMPLETION  QA  CWI / TEAM LEADER VERIFY PARAMETER COMPLIANCE PRIOR TO OPERATION START	CWI / TEAM LEADER VERIFY PURGE DAM MATERIAL COMPL PRIOR TO OPERATION START AND THROUGH COMPLETION  CWI / TEAM LEADER VERIFY PURGE DAM MATERIAL COMPL PRIOR TO OPERATION START AND THROUGH COMPLETION  CWI / TEAM LEADER VERIFY PURGE DAM MATERIAL COMPL PRIOR TO OPERATION START AND THROUGH COMPLETION  CWI / TEAM LEADER VERIFY PURGE DAM MATERIAL COMPL PRIOR TO OPERATION START AND THROUGH COMPLETION  QA  CWI / TEAM LEADER VERIFY WELDER QUALIFICATIONS CO PRIOR TO OPERATION START AND THROUGH COMPLETION  QA  CWI / TEAM LEADER VERIFY WELDER QUALIFICATIONS CO PRIOR TO OPERATION START AND THROUGH COMPLETION  QA  CWI / TEAM LEADER VERIFY PARAMETER COMPLIANCE PRIOR TO OPERATION START	ZONE   CHARACTERISTIC   GAGE/EQUIP   BY   SAMPL   SER#   DATA/REMARKS	CWI / TEAM LEADER   VERIFY SHIELDING GAS   AND PURGE GAS COMPLIANCE   PRIOR TO OPERATION START   AND THROUGH COMPLETION   QA   QUALIFIED PER MTM   PRIOR TO OPERATION START   AND THROUGH COMPLETION   QA   QUALIFIED PER MTM   PRIOR TO OPERATION START   AND THROUGH COMPLETION   QA   QUALIFIED PER MTM   PRIOR TO OPERATION START   AND THROUGH COMPLETION   QA   QUALIFIED PER MTM   PRIOR TO OPERATION START   AND THROUGH COMPLETION   QA   QUALIFIED PER MTM   PRIOR TO OPERATION START   AND THROUGH COMPLETION   QA   QUALIFIED PER MTM   PRIOR TO OPERATION START   AND THROUGH COMPLETION   QA   QUALIFIED PER MTM   PRIOR TO OPERATION START   AND THROUGH COMPLETION   QA   QUALIFIED PER MTM   PRIOR TO OPERATION START   AND THROUGH COMPLETION   QA   QUALIFIED PER MTM   PRIOR TO OPERATION START   AND THROUGH COMPLETION   QA   QUALIFIED PER MTM   PRIOR TO OPERATION START   AND THROUGH COMPLETION   QA   QUALIFIED PER MTM   PRIOR TO OPERATION START   AND THROUGH COMPLETION   QA   QUALIFIED PER MTM   PRIOR TO OPERATION START   AND THROUGH COMPLETION   QA   QUALIFIED PER MTM   PRIOR TO OPERATION START   QA   QUALIFIED PER MTM   PRIOR TO OPERATION START   QA   QUALIFIED PER MTM   PRIOR TO OPERATION START   QA   QA   QUALIFIED PER MTM   PRIOR TO OPERATION START   QA   QA   QA   QUALIFIED PER MTM   PRIOR TO OPERATION START   QA   QA   QA   QA   QA   QA   QA   Q	CWI / TEAM LEADER   VERIFY SHIELDING GAS   AND PURGE GAS COMPLIANCE   PRIOR TO OPERATION START   AND THROUGH COMPLETION   QA   CWI / TEAM LEADER   VERIFY BY SHIELDING GAS   QA   QUALIFIED PER MTM   RELDER QUALIFICATION   QA   QUALIFIED PER MTM   QA   QUALIFIED PER MTM   QA   QUALIFIED PER MTM   QA   QA   QA   QA   QA   QA   QA   Q	CHARACTERISTIC   GAGE/EQUIP   BY   SAMPL   SER#   DATA/REMARKS   INSP   VERFD   AUDIT



1458 E. 19th Street, Indianapolis, In 46218 TEL:(317)636-6433 FAX:(317)634-9420

# Nondestructive Test Certification for Visual Inspection

Quality Assurance Documentation for Part ID: SE121-001P TEST - Item: 103

Stage of Inspection: Manufacturing Process:				Material:625	INCONE	:L	NDT#:7914			
Stage of Inspection: [ ] Incoming Inspection [x] In-Process Inspection [ ] After Repair [ ] Final Inspection	Incoming Inspection				ondition: ned n		Test Being Run to: [x] Router Instructions [ ] Drawing [ ] Test Plan [ ] Technique Card	Heat Treated [ ] Yes [x] No	:	
MTM Job Number: Resource ID: Part ID: Part Name: Serial Number:	MTM Job Number: 64880/1.0 -Sub:26 -Op:160 Resource ID: 230-FABRICATION - WEIDNE Part ID: SE121-001P TEST Part Name: Serial Number: Customer P.O.: S-04344-F Customer Unit/Plant:				esults: ted: 1 ted: 1 ted: 0	1 )				
Revision:	Test Step: Revision:				fication: AS Number: N/A andard: AV	SME SECT A	ection Criteria: ION V ARTICLE 6 ARA 6.29.1			
Inspectior Magnification Used: Light Source Used:										
Pre-Weld Inspection  Base Material Certs Filler Material Certs PQR/WPS WPQ Joint Preparation Fit-up Pre-Weld Cleaning Equip Condition/Calibr	: [] [] : [] [] : [] [] : [] [] : [] []	N/A	Prehea Proper Fill Shielding Welder Co	tess Inspection at/Interpass Temp: ter Material/Flux: ty Gas/Back Purge: nforming to WPS: Root Pass: Fill Pass: Cover Pass: nterpass Cleaning: Distortion of Part:	Acc Rej []	N/A	Post-Weld Inspection  Welds Properly Completed:     Weld Surfaces:     Weld Dimensions:     Weld Contours:     Post-Weld Cleaning:     Distortion of Part:		N/A [x] [x] [x] [x] [x] [x]	
				Inspection Require	ments:					
% of all access	sible surfaces	[ ] Joir	nt Preps	[ ] Root Pass BACKSIDE ROOT		Back Goug	e [] Cover Pass [	] Other		
Notes: Backside root pass of weld to	est / developm	ent panel	fabrication (	operation #6 was ins	spected. No	o rejectable	indications were noted at the ti	me of inspection		
This is to certify that the piec shown.  Inspector:	es specified ha		nspected in		e specification		Daylor D. Edwards			

NDT003 n:\mtmapps\mtmdtlpi.qrp Page: 24 User ID: LONAKER Date: 04/15/04



Page: 57 Date: 04/15/04 User ID: DURHAM

Quality Assurance Documentation for Part ID: SE121-001P TEST - Item: 104

Workorder: 64880/1-0 Sub:26 Op:170

	Γ	Drawing ID: SE121-001P Rev: 0	INSPECTION INS	TRUC	TIONS		RESULTS	INSPECTED BY			
SHEET	ZONE	CHARACTERISTIC	GAGE/EQUIP	BY	SAMPL	SER#	DATA/REMARKS	INSP	VERFD	AUDIT	
*		(g  ,288")		QA		4470	+0.007 / +0.076	522			A
		Profile Tolerance (+.188/100")		j	İ				İ		ĺ
		(tack welded vessel)								1	
(10)		At weld seam only (development panel)						02-03-0		1	
*				QA		J-1165	LESS THAN 1.01	522			A
İ	İ	Magnetic Permeability 1.01 Max.			İ					Ï	ĺ
		Record range (high / low)									
(20)		At weld seam only (development panel)						02-03-0		1	

Page: 58 Date: 04/15/04 User ID: DURHAM

Quality Assurance Documentation for Part ID: SE121-001P TEST - Item: 105

Workorder: 64880/1-0 Sub:26 Op:180

	D	rawing ID: SE121-001P Rev: 0	INSPECTION INS	STRUC	TIONS	I	RESULTS	INS	PECTED	BY	
SHEET	ZONE	CHARACTERISTIC	GAGE/EQUIP	BY	SAMPL	SER#	DATA/REMARKS	INSP	VERFD	AUDIT	
*				QA			20 CFH AT PURGE/ 40	791			A
	!!	CWI / TEAM LEADER		j	j j		CFH @ WELDER		į	]	ĺ
		VERIFY SHIELDING GAS		ļ					ļ	ļ .	
		AND PURGE GAS COMPLIANCE									
(10)		PRIOR TO OPERATION START						02.02.0			
(10)		AND THROUGH COMPLETION					000000000000000000000000000000000000000	02-03-0			١.
*				QA			.093 INCO 625 HEAT	791			A
		CWI / TEAM LEADER					# CT7519		ļ i		
		VERIFY WELD FILLER MATERIAL COMP PRIOR TO OPERATION START							ļ	 	
(20)		AND THROUGH COMPLETION		] ]				02-03-0	]	] 	
*		AND THROUGH COMPLETION		QA			300 SERIES S.S. /	791			A
		CWI/TEAM LEADER		Į QA	 		S.S. WOOL INSERT		 	] 	A
	!!!	VERIFY PURGE DAM MATERIAL COMPL			i i		S.S. WOOL INSERT		! 	İ	İ
j i		PRIOR TO OPERATION START		İ	i i				İ	j j	İ
(30)		AND THROUGH COMPLETION			j j			02-03-0		İ	
*				QA			VERIFIED PER MTM W	791			A
j j					j j		LDER QUALIFICATION			j j	ĺ
		CWI / TEAM LEADER			j j		CHECK			İ	
		VERIFY WELDER QUALIFICATIONS CO			j j				ĺ	ĺ	İ
	!!!	PRIOR TO OPERATION START		ļ					ļ		ļ
(40)		AND THROUGH COMPLETION						02-03-0			
*				QA	]		100-210 AMPS ALL PA	791			A
					[ ]		RAM. PER WPS 390PPP				ļ
		CWI / TEAM LEADER			[ ]		L REV 0				
	: :	VERIFY PARAMETER COMPLIANCE									
(50)	!!!	PRIOR TO OPERATION START						02.02.0			
(50)		AND THROUGH COMPLETION						02-03-0			



1458 E. 19th Street, Indianapolis, In 46218 TEL:(317)636-6433 FAX:(317)634-9420

# **Nondestructive Test** Certification for Visual Inspection Quality Assurance Documentation for Part ID: SE121-001P TEST - Item: 106

Date of Inspection:0	2/03/2004	Type of Material:625 INCONEL					NDT#:7915			
Stage of Inspection: [ ] Incoming Inspection [x] In-Process Inspection [ ] After Repair [ ] Final Inspection	Manufacturin [x] Weldment [ ] Bar Stock [ ] Forging	]	s: ] Casting ] Plate ] Other	Surface Co [ ] Machi [ ] Rough [x] Other AS-WELD	ned 1	:		Test Being Run to:  [x] Router Instructions  [ ] Drawing  [ ] Test Plan  [ ] Technique Card	Heat Treat [ ] Yes [x] No	ed:
MTM Job Number: Resource ID: Part ID: Part Name: Serial Number:	Serial Number: Customer P.O.: S-04344-F Customer Unit/Plant:  Customer Inspection Plan: Test Step: Revision:					1 1 0 0.0				
		Customer Specif MTM Spec N Acceptance St	Number:	N/A	E SECT	ection Criteria: ION V ARTICLE 6 ARA 6.29.1				
Inspection Magnification Used: Light Source Used:										
Pre-Weld Inspection  Base Material Certs Filler Material Certs PQR/WPS WPQ Joint Preparation Fit-up Pre-Weld Cleaning Equip Condition/Calibr		N/A   [x]   [x]   [x]   [x]   [x]   [x]   [x]   [x]   [x]   [x]   [x]   [x]   [x]   [x]	Prehea Proper Fill Shielding Welder Co	eess Inspection at/Interpass Temp: ler Material/Flux: g Gas/Back Purge: informing to WPS:	[] [] [] [x] [x] [x]	Rej [] [] [] [] [] [] [] [] [] [] []	N/A	Post-Weld Inspection  Welds Properly Completed:     Weld Surfaces:     Weld Dimensions:     Weld Contours:     Post-Weld Cleaning:     Distortion of Part:	Acc Rej [] [] [] [] [] [] [] [] [] []	N/A
				Inspection Require	ments:					
% of all access	sible surfaces	[ ] Joi	nt Preps	[ ] Root Pass BACKSIDE FILL		] Bac	k Goug	e [ ] Cover Pass [	x] Other	
Notes: Backside fill pass of weld te	st / developmen	t panel fa	abrication op	peration #7 was insp	ected. N	No reje	ectable i	ndications were noted at the tim	e of inspection	n
This is to certify that the piec shown.  Inspector:	es specified ha		inspected in	accordance with the			ıs	Daylor D. Edwards		

NDT003 User ID: LONAKER Date: 04/15/04  $n:\ \ mtmapps\ \ mtndtlpi.qrp$ Page: 25



Page: 59 Date: 04/15/04

User ID: DURHAM

Quality Assurance Documentation for Part ID: SE121-001P TEST - Item: 107

Workorder: 64880/1-0 Sub:26 Op:190

	D	Drawing ID: SE121-001P Rev: 0	INSPECTION INS	TRUC	TIONS		RESULTS	INSPECTED BY			
SHEET	ZONE	CHARACTERISTIC	GAGE/EQUIP	BY	SAMPL	SER#	DATA/REMARKS	INSP	VERFD	AUDIT	
*		(g  ,308")		QA		4470	-0.007 / +0.041	522			A
	Ì	Profile Tolerance (+.188/120")			j j			İ	ĺ	l	
		(tack welded vessel)								l	
(10)		At weld seam only (development panel)						02-03-0		<u> </u>	
*				QA		J-1165	LESS THAN 1.01	522			A
İ	Ì	Magnetic Permeability 1.01 Max.			j j			İ	į	l	İ
		Record range (high / low)							Ì		
(20)		At weld seam only (development panel)						02-03-0			

Page: 60 Date: 04/15/04 User ID: DURHAM

Quality Assurance Documentation for Part ID: SE121-001P TEST - Item: 108

Workorder: 64880/1-0 Sub:26 Op:200

	D	rawing ID: SE121-001P Rev: 0	INSPECTION INS	STRUC	TIONS	]	RESULTS	INS	PECTE	BY	l
SHEET	ZONE	CHARACTERISTIC	GAGE/EQUIP	BY	SAMPL	SER#	DATA/REMARKS	INSP	VERFD	AUDIT	l
*				QA			20CFH @PURGE / 40	791			A
	! !	CWI / TEAM LEADER		j	j j		CFH @ WELDER				ŀ
		VERIFY SHIELDING GAS		ļ							
		AND PURGE GAS COMPLIANCE									
(10)		PRIOR TO OPERATION START						02.02.0			i
(10)		AND THROUGH COMPLETION						02-03-0			١.
*		CWW (FFEA) (A FA PER		QA			.093 625 INCO HT #	791			A
		CWI / TEAM LEADER VERIFY WELD FILLER MATERIAL COMP					CT7519				i
		PRIOR TO OPERATION START								 	i
(20)		AND THROUGH COMPLETION						02-03-0		 	ĺ
*		THIS THROUGH COM LETTON		QA			300 SERIES S.S. /	791			A
		CWI / TEAM LEADER		Q 1			S.S. WOOL INSERT			 	1
	!	VERIFY PURGE DAM MATERIAL COMPL			i i		S.B. WOOL INSERT				1
j j		PRIOR TO OPERATION START		İ	j j					j j	1
(30)		AND THROUGH COMPLETION			j j			02-03-0		l l	1
*				QA			PER MTM WELDER QU	791			A
					]		IFICATION CHECK WP				1
	j	CWI / TEAM LEADER			j j		S 390PPPL REV 0				1
		VERIFY WELDER QUALIFICATIONS CO		ļ	[ [						
		PRIOR TO OPERATION START									
(40)		AND THROUGH COMPLETION						02-03-0			
*				QA			.093 FILLER 100-210	791			A
				ļ			AMPS PER WPS 390PP				
		CWI/TEAM LEADER					PL REV 0				ł
	!	VERIFY PARAMETER COMPLIANCE									l
(50)		PRIOR TO OPERATION START						02 03 0			i
(50)		AND THROUGH COMPLETION						02-03-0			ı



**Nondestructive Test** Certification for Visual Inspection
Quality Assurance Documentation for Part ID: SE121-001P TEST - Item: 109

1458 E. 19th Street, Indianapolis, In 46218 TEL:(317)636-6433 FAX:(317)634-9420

Date of Inspection:02	Type of	f Material:625 INCONEL				NDT#:7918					
Stage of Inspection: [ ] Incoming Inspection [x] In-Process Inspection [ ] After Repair [ ] Final Inspection	[ ] Incoming Inspection       [x] Weldment       [ ] Casting         [x] In-Process Inspection       [ ] Bar Stock       [ ] Plate         [ ] After Repair       [ ] Forging       [ ] Other					Surface Condition: [ ] Machined [ ] Rough [x] Other AS-WELDED			Test Being Run to:  [x] Router Instructions  [] Drawing  [] Test Plan  [] Technique Card		ed:
MTM Job Number: Resource ID:	230-FABRIC SE121-001F	Sub:26 -Op CATION - W		Test I Quantity Inspe Quantity Acce Quantity Reje Run H	pted: cted:	1 1 0					
Customer Inspection Plan: Test Step: Revision: Material Test Number:				Customer Spec MTM Spec Acceptance S	Numbe	r: N/A	1E SEĈT	ection Criteria: FION V ARTICLE 6 ARA 6.29.1			
Inspection Magnification Used: Light Source Used:		ICATION									
Pre-Weld Inspection  Base Material Certs Filler Material Certs PQR/WPS WPQ Joint Preparation Fit-up Pre-Weld Cleaning Equip Condition/Calibr		N/A	Prehed Proper Fill Shielding Welder Co	cess Inspection at/Interpass Temp: ler Material/Flux: g Gas/Back Purge: onforming to WPS: Root Pass: Fill Pass: Cover Pass: nterpass Cleaning: Distortion of Part:	Acc	Rej [] [] [] [] [] [] [] [] [] [] [] []	N/A   [x]	Post-Weld Inspection  Welds Properly Completed:     Weld Surfaces:     Weld Dimensions:     Weld Contours:     Post-Weld Cleaning:     Distortion of Part:	Acc [] [] [] [] [] []	Rej [] [] [] [] []	N/A   [x]
% of all access	sible surface	es []Jo	int Preps	Inspection Requir [ ] Root Pass BACKSIDE COVE		[]Ba	ck Goug	e [x] Cover Pass	[ ] Other	-	
Notes: Backside cover pass of weld	l test / deve	lopment pai	nel fabrication	n operation #8 was	inspect	ed. No	rejectal	ole indications were noted at the	e time of	inspec	ztion
This is to certify that the piec shown.	·		·	accordance with the			าร	Daylor D. Edwards			



Page: 61 Date: 04/15/04 User ID: DURHAM

Quality Assurance Documentation for Part ID: SE121-001P TEST - Item: 110

Workorder: 64880/1-0 Sub:26 Op:210

	Drawing ID: SE121-001P Rev: 0		INSPECTION INSTRUCTIONS			I	INSPECTED BY				
SHEET	ZONE	CHARACTERISTIC	GAGE/EQUIP	BY	SAMPL	SER#	DATA/REMARKS	INSP	VERFD	AUDIT	]
*		(g  ,328")		QA		4470	-0.065 / +0.041	522			A
		Profile Tolerance (+.188/140")									ĺ
		(tack welded vessel)									
(10)		At weld seam only (development panel)						02-05-0			
*				QA		J-1165	LESS THAN 1.01	522			A
İ		Magnetic Permeability 1.01 Max.			İ			İ		ĺ	İ
		Record range (high / low)									
(20)		At weld seam only (development panel)						02-05-0			

MG	MQS 530 Indi	7 We kanar xne: 3	st öct oolls, i	h Street N 46268 '2-8196			Customer: Major 7001 + Machine  HSR E. 19th St.  This John TN.  Customer's P.O. No.:  Job Location: Same  Item Description: SE/21-00/Ptest  100% insp.  Spot insp.
SERIAL NO. or PR	CE NO.:	488	9/10	0/24	230/8	18	TECHNIQUE DATA
Weld No.	Film   No.   O   H	лос. V	<del>/</del>			REMARKS	Inspection Specification: ASME VIII Acceptance Standard: ASME VIII Jun 1 UW-51 RT Procedure No.: 20. A. 100 RT Technique Used Below: E  **SOURCE**  **BOURCE**  **
							SOURCE POSITIONED PENE.  SOURCE POSITIONED PENE.  NO CENTER OF PIPE  MATERIAL: 625 Incored

							MATERIAL: 605 Tricond
							PIPE SIZE: NA WALL THICKNESS: 225"
•							WELD PROCESS: SMAW GTAW GMAW
	}						SOURCE: ISOTOPE: ZR #2 CURIER: 28 KVP/MA: N/A
							PHYSICAL SIZE: 154"
							EXPOSURE TIME: SFD: 18"
							I DE A A A CODE ECOT DA CALEDO COCO (COCO) TA COTO
			 $\Box$		• •		GEOMETRIC UNSHARPNESS:
						· · · · · · · · · · · · · · · · · · ·	DENETDANETED TYPE OFF ASTM 18
							MATERIAL: PLACEMENT: 35
							SUBJECT LASTEDIAL N/A TURNALED N/A
	<b></b>						SHIMS: MATERIAL: NA THICKNESS: NA MARKER/NO BELT: P6#4
·	· · · · · · · · · · · · · · · · · · ·						THAT PRAND KE JOE THE MA
	<del>                                     </del>		-				FILM: BRAND: Kodak TYPE: All SZE: 4.5" x 17" LOAD: 5/19/2
	<del> </del>		 $\vdash$	_			EMUSION(S)A: N/A
			 <del></del>			•	SCREENS: FRONT: 2002" BACK: 2003" BACKING: ALIA
	<del> </del>		 <del></del>	_			
	$\vdash$		┝				VIEWING: SINGLE:
·						<del></del>	DENSITY (PEN.)
	├	_	┝╼┿		<u> </u>		DENSITY (WELD) MIN/MAX: 20-4.0

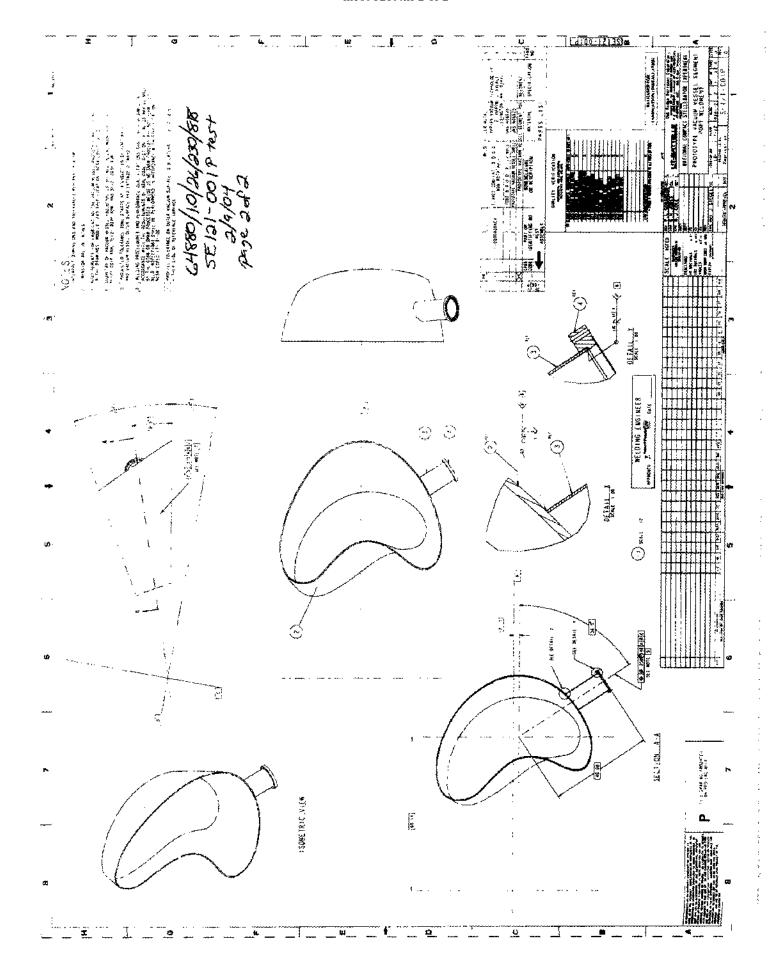
P -- Porcetty SI -- Stag Inclusions
C -- Crack BT -- Burn Through
IF -- Incomplete Fusion IP -- Incomplete Penetration
S -- Surface

CODE

TI — Tungsten Inclusion CV— Root Concavity CX— Root Convexity OX— Oxidation

Robert Wearer OST THE

RADIOGRAPHER



# ARCOS INDUSTRIES, LLC ONE ARCOS DRIVE Mt. Carmel, PA 17851



12/19/03

# **CERTIFICATION OF TESTS**

SOLD TO:

MAJOR TOOL & MACHINE, INC. 1458 EAST 19TH STREET INDIANAPOLIS, IN 46218 SHIP TO:

MAJOR TOOL & MACHINE 1452 EAST 19th Street Indianapolis, IN 46218

79533         P03-05170         N/A         12/19/03           ITEM         SIZE         GRADE         LOT NO./ALLOY NO.         QUANTITY	ARCOS	s.o. T	CUSTOMER ORDER NO.	CONSIGNEE ORDER NO.	DATE SHIPPED	
ITEM SIZE GRADE LOT NO /ALLOY NO. QUANTITY			P03-05170	N/A	12/19/03	
20#		·	GRADE	LOT NO /ALLOY NO.	QUANTITY	
1/18 X 30 ARGOO 020	1	1/16 X 3	36" ARCOS 625	AV8128	30#	

SPECIFICATION:

AWS A5,14/A5,14M-97.

CLASS ERNICrMo-3

ASME SFA 5.14 ASME SECTION II, PART C, 2001 EDITION.

AND ALL PARAS AND ADDENDA THRU 2003.

CHEMICA	L ANALYSIS:		WIRE				<u> </u>		
C	Mn	Si	S	P	Cr	Nì	Mo	Cb	Cb + Ta
0.03	0.05	0.08	0.004	0.00	21.8	64.6	9.1		3.77
Та	Ti	Al	Co	Cu	Fe	V	Total Others		<u> </u>
	0.24	0.26	0.01	0.02	C.1		<.50		

ADDITIONAL TEST RES	ULTS	TENSILE	As Welded	Heat Treater
Ferrite - NB2433.1-1:		Yield	***	
Magna Gage:		Tensile		
X-Ray:		Elongatio	n	
Bends:		Red.of Area		
Hardness:				
OTHER INFORMATION:	LOT CLASSIFICATION - INTENSITY OF TESTING -	S1 Schedule F		
THIS MATERIAL	IS FREE FROM MERCURY, R	ADIUM OR ALPHA PAR	TICLE CONTAM	INATION.

We hereby affirm that the reported results on this certification are correct and accurate. All test and results and operations performed by Arcos or its subcontractors are in compliance with the applicable material/customer specification.

**ARCOS** 

12/23/03

81947 Ined 1 MA TE DEPARTME

P.04

Dec 04 2003 8:18 AM FR ARCOS INDUSTRIES LL0333 5206 TO 13176349420

ARCOS INDUSTRIES, LLC ONE ARCOS DRIVE Mt. Carmel, PA 17851



DATE

11/26/03

# **CERTIFICATION OF TESTS**

SOLD TO:

SHIP TO:

SAME

MAJOR TOOL & MACHINE, INC. 1458 EAST 19TH STREET

1458 EAST 19TH STREET INDIANAPOLIS, IN 46218

ARCO	OS S.O.	CUSTO	MER ORD	ER NO.	CONSI	SNEE ORD	ER NO.	DATE	SHIPPED
	388		P03-04749		N/A		·		26/03
ITEM T	SIZE		GRAL		E LOT NO./ALLO		NO. QUANTI		NTITY
1	1/16 X	36"	ARCOS	625	AB8051				30#
SPECIFIC	ATION:	ASME SF	14/A5.14M A 5.14 AS PARAS AI	ME SEC	TION II, PA	ERNICTM ART C, 200 U 2002.		<b>l.</b>	
CHEMICAL	ANALYSIS:	<del></del> -	WIRE						
С	Mn	Si	S	Р	Cr	Ni Ni	Mo	СР	Cb + Ta
0.02	0.01	90.0	0,001	0.01	22.2	64.3	9.1		3.56
Ta	Τι	Al	Co	Cu	Fe	V	Total Others		
_	0.22	0.12	0.03	0. <u>01</u>	0.4		<.50		
ADDITION Ferrite - NE Magna Gaş		ULTS			•	TENSILE Yield Tensile	As Welded		Heat Treate
X-Ray:						Elongation	ļ	,	· ·
Bends:			····	-		Red,of Area		•	<del></del>
Hardness:									
OTHER IN	FORMATION:		SSIFICATIO Y OF TEST		S1 Schedul	e F			
TH	IIS MATERIAL	IS FREE F	ROM MERC	CURY, RA	DIUM OR A	LPHA PAR	TICLE CON	TAMINAT	ΓΙΦΝ.

We hereby affirm that the reported results on this certification are correct and accurate. All test and results and operations performed by Arcos or its subcontractors are in compliance with the applicable material/customer specification.

ARCOS

QUALITY ASSURANCE DEPARTMENT

8/505 Line 1

12/5/03

\*\* TOTAL PAGE.04 \*\*



Boeing North American, Inc. Rocketdyne Propulsion & Power 6633 Canoga Avenue PO Box 7922 Canoga Park, CA 91309-7922

# Accommodation Sales Order

		Canoga Park, CA 9150	J9-1922		
DATE: 10-00	6-99		ASO	NO. 087 <u>08-</u> 0	20001
CUSTOMER OR	OER NO P9	905389 - P9905441			_
SOLD TO:			REFERENCE G. HARRIS		
MAJOR TOOL &	MACUNIC DIO		NEGO BY CHRISTINE KOZ	TOUGHT	
1458 E. 19TH ST.	MACHINE, INC	•	TERMS NET 30	ADD MOKI	<del></del>
	TNT 46010	,		DEDLET NO M	
INDIANAPOLIS,	114 40219		RESALE YES	PERMIT NO. N	[A
SHIP TO:		<del></del>	F.O.B. OUR PLANT CANOGA:	rakk, ca Citin	<del></del>
SHIP TO:			MONECH, NEG, 1 & D (0)		
CANCELO ADOU	F		ROCKETDYNE ASSY, NO. R052	2079A1, RUS2079	9A2
SAME AS ABOVE	E		DAGUE DA 112 DOGG	15015 MMDD) 4 04	
			ROCKETDYNE P.O. NO. PR993	15316 ITEM: 00	001, 0002,
CHOLES ATT TO	Dave seiben	ETTS TOTAL STREET	0003, 0011		
SHIP VIA AIR FRI	leghi "exped	TIE DELIVERY"			
ITEM QUANTIT	Y UOM	MATERI	AL DESCRIPTION	UNIT PRICE	TOTAL PRICE
1 17	1.24 LBS.	INCO625.062X36" WELD	WIRE		3
	1	(.062" Dia. X 36" WELD V	WIRE RB0170-226 INCO 625)		
		`	,		
j	1	20 LBS REQUESTED		.1	
		_	•		
	<u> </u>	TRAC	EABILITY		
Rocketdyne Tracea Material Certificati Verified By: Dan I	on with mill sour		E and the second	1CT 2 1 1999 56655	
ISSUE TO:		DELIVER TE	RUCKING, SHIPPING	NOTE: A COP	Y OF THIS ASO
CMPANY8708000	001	FILLED BY		MUST ACCOM	RPANY
	-	FILL	ED D/569 MAX/MIN #AX 729 2	EACH SHIPME	
LOCATION OF MA	TERIAL:		749 2	27 873 1100 rs	
MAC/PAC		n	CT 9 199.7	PRUGRES	as <u>——</u>
RELEASED PURC	HASING:	U	or a soul	RS-68	
D/580		QiY	17 EA. TUBOS		
	ŀ	•	777	02741-71934	-41501
	]	ISS	ы ——	02421-72007	
(1907402)		OLLOWING FOR USE OF	SHIPPING AND INSPECTION		
		RE NET	L W	н	CU.
PKGS. 1 CIN.	37		13" 13"	41"	FT. 4.0
CAR NO.	_	MITTADED	DATE SHIPPED	SEAL NO.	
<sup> </sup> BAX GLOBAL€	O/N . P	BAX 729 227 973 110C1	<sup>rea</sup> 990CT11 oy me/us or under my/our supers		andifications
I/we certify that th	e items listed he	erein nave been inspected	by me/us or under my/our superv	rision. Ilwe turti	ter certily that
to the pest of my/d	our knowledge t	nese matenais are as repri	esented in the above description.		
		<del></del>	<del></del>	<del></del>	
ROCKETDYNE IN:	SPECT. ATTA	. 1	GOVT. INSPECT.		
STAMP		0CT1199		ı	
O I WINE	(6)	00117 54	STAMP		
SIMME	697	0011.4.54	STAMP (when required)		
31 VIIII	9				
21 Unit	R	EC'D BY;		DATE: _	



Boeing North American, Inc. Rocketdyne Propulsion & Power 6633 Canoga Avenue PO Box 7922 Canoga Park, CA 91309-7922

# Accommodation Sales Order

DATE: 10-06-99	<u></u>		ASO N	O. 087 <u>08-0</u>	00001
CUSTOMER ORDER NO. P9	 905389 - P9905441				
SOLD TO:		REFERENCE G. HARRIS NEGO. BY CHRISTIN		WONI	
MAJOR TOOL & MACHINE, INC	•	NEGO. BY CHRISTIN TERMS NET 30	E KOZLO	WOVI	
1458 E. 19TH ST. INDIANAPOLIS, IN 46218		RESALE YES	P	ERMIT NO. N	/A
INDIANA ODIO, IN 40210		F.O.B. OUR PLANT CAN INSPECT, REQ. I & D	IQGA PAI	RK, CA	
SHIP TO:	<u> </u>	INSPECT, REQ. I & D	50	· 71	
ALL OF A DATE		ROCKETDYNE ASSY. NO	o. R05267	9A1, KU52675	9A2
SAME AS ABOVE		ROCKETDYNE P.O. NO. I	PR993153	16 ITEM: 00	001, 0002,
		0003, 0011			
SHIP VIA AIR FRIEGHT "EXPER	OTTE DELIVERY"				
ITEM QUANTITY UOM		L DESCRIPTION		UNIT PRICE	TOTAL PRICE
1 17 1.24 LBS.	INCO625.062X36" WELD	WIRE			
	(.062" Dia. X 36" WELD W	TRE RB0170-226 INCO 62	:5)		1
	20 LBS REQUESTED				
	TRACE	ABILITY			
Rocketdyne Traceability number: V Material Certification with mill sou Verified By: Dan Inez Verified By: Dan Inez CMPANY870800001	rce attached: yes	UCKING, SHIPPING		MUST ACCO	Y OF THIS ASO
_	FILLE	D D/569 MAX/MIN		EACH SHIPM ARTICLES	ENT OF
LOCATION OF MATERIAL:	1	CT 9 199.7		PROGRAM:	
MAC/PAC	ป	in ca tieds	l	RS-68	
D/580	QIY.	17/100		02741-7193	4 41 501
	ISS	17 EA. TUBOK BY		02/41-7193 <sup>0</sup> 1 02421-7200	
(1307402)	FOLLOWING FOR USE OF	SHIPPING AND INSPEC	TION		CU.
TOTAL GR. WT.	TARE NET	_ ~~~	13"	41"	FT. 4.0
PKGS. 1 CTN. 37	N. WILLIAMS	DATE SHIPPED		EAL NO.	
BAY GLOBAL O/N  I'we certify that the items listed to the best of my/our knowledge	BAX 728 227 973 11001 herein nave been inspecied these materials are as repre	ov melus ör under mylout	r supervis cription.	ion. I/we fur	ther certify that
	<del></del>	1		<del></del> .	
ROCKETDYNE INSPECT.	ac111 49	GOVT. INSPECT. STAMP (when required)			
		*		DATE	
	REC'D BY:	stomer's Signature		DATE:	
Form R 43-0 REV, 4-97		orginaturo		<u></u>	

Alloys Corporation
Alloys Corporation
Alloys Corporation
Alloys Corporation
Alloys Corporation
Taleshone: (805) 494-3521
Taleshone: (805) 494-3521
Taleshone: (805) 494-3521
Taleshone: (805) 494-3521

ROCKWELL INTL ROCKETDYNE DIV. 6633 CANOGA AVE. CANOGA PARK, CA 91302

OUR ORDER: 31219

YOUR ORDER: R93PUA89291017

ATTENTI	ON	ŀ
---------	----	---

TO SPEC. <u>ABOVE</u> On. <u>Januar</u>		GAINST YOUR ORDER NO. ABOVE IFORMANCE WITH SECURICATIONS AND HAS THE
FOLLOWING CHE	MICAL AND PHYSICAL PR	IOPERTIES:
<u>C</u>	02	MICECETHICTORY
MM	.38	NO EVIDENCE OF DETRIMENTAL SURFACE CONDITIONS
SI .	.10	ACCEPTABLE PER PARA, 4.3.3
P .	.012	
5	.002	WEIDABILITY:
CR	21.71	ACCEPTABLE PER REQ-170-226 REV. P
AH.	64.02	PARA, 4,3,5.1
CO		1
MO	9.01	MANUFACTURER ( STORE STORE CONFIGURATION):
CS & TA	3-68	ASTROLITE ALLOYS
A.L	.17	
<u> </u>		MISUAL INSPECTION: PASSED PER PARA. 4.3.2
FĘ <sup>ii</sup> .	,72	DETAILED INSPECTION: PASSED PER PARA. 4.3.2.2
cบ	,01	•
ZA (		PENETRANT INSPECTION:
\$N		PASSED FER RAD  115-116, TYPE IIA
VY •	•	KREV K, AMME SI
TA	'	
V		
LA		
С,		
H.		
TOR	.50	
TI	.16	
HEARMUN TABH	2653-8-4201	
Physical Properties: Tensile Strenoth:		ASTROLITE ALLOYS CORP.

MILL SCURCE: HAYNES

Yield:

THIS MATERIAL CONTORMS TO ALL REQUIREMENTS OF REOL 10-226 REV. P.

Elongation:

THIS MATERIAL HAS BEEN 1000 ALLOY TYPE TESTED BY ACROMAG.

SWOAN TO AND SUESCIESS BEFORE ME	CERTIFICATE	THE TEST RESULTS SHOWN IN THIS REPORT ARE CORRECT TO THE SEST OF OUR KNOWLEDGE AND SELIEF.
THIS 9 DAY OF JANUARY 1889	OF TEST	AREO EYOJIA STIJDRĪZA
NGTARY FUELIC	<u> </u>	CUALITY ASSURANCE REPRESENTATIVE

18185867141 TO:8185864624

PAGE: 06

		ne Division						
	Fichial		THE DEED	CHIPTION		N. C. C. C. C. C. C. C. C. C. C. C. C. C.		
MAJE	RIALS & P TEST REP	HOCESSES ORT		-1-10 JA	J			
C ALLERA		SWITTED BY	<b>的复数形式 含化</b> 化	D. 1		ALILA		
TUE!		ORRALL	EWATA	D. A	25,	962 X	36	A CONTRACT OF THE CONTRACT OF
-27-8		-27-89	MB	2 <i>170</i>	-226			
3NT/4.5.	AC	7012	S. O. C. 18		The second second			EAT OR LOT NO.
CLE APE	AC	TUAL LAB HIRE	THE RESERVE	SCD C	No. 2. C. N. W.	- 7	<b>WANTED</b>	.53-8-42 <u>61</u>
		الا الحوال الحوال الا الحوال الاستان	19018	027		89	7291017	
				- 19 (4) - 19 (4)	<u> </u>		The Table	:00:571
EMICAL	ANALYSIS		LABUKA	JUHYTE	STS AND R	ESULTS	ing ang tanggan ang tanggan ang tanggan ang tanggan ang tanggan ang tanggan ang tanggan ang tanggan ang tangga Kanggan ang tanggan ang tanggan ang tanggan ang tanggan ang tanggan ang tanggan ang tanggan ang tanggan ang ta	
EMENT.			15/142 12 19 1 1 1 1 1 1 1 1 1 1 1 1 1 1 1 1		Caret All Caret	Language Services	he has been been a look of the	The second
0.0			975.7 · <b>18</b>		1440	Park the park of		11 ( 42 ( 20)
TAINED	<del>                                     </del>	1			•		The state of the s	
				<u> </u>		1		
NSILE TI		110 7124 75	All Tales Tele	Elizabeta.	BEDILATIAL	1 1 2	و ميلاد مقيم ال	1 (1) (1) (1) (1) (1) (1) (1) (1) (1) (1
BAMPLE NO.	STRENGTH KSI	ULTIMATE LOAD LOS.	STRENGTH KGI	ELONGA- TION	REDUCTION OF AREA	HARDNESS	REMARKS	
ARCY D				-			a	2.1
OBTD.	<u> </u>	<del> </del>	ļ.———	¥***	•			
				<u></u>				
<del> </del>	<u> </u>	<u> </u>		,		<u> </u>		
HER TES	STS .							· *
			<del>.</del>			<del></del>		41
			<u></u>					
						CHAL.	ITY ENG. LAB	
	•					Material I	Conforms to	
						Specificat	ion requirement	<u> </u>
		. , ,	`		•	Date	-7-89	<u> </u>
			<del></del>			- <u>- 20 CT</u>	Parts Destroy	ed
						BAL	Parte Return	
	•						en Buhea	
					· · · · · · · · · · · · · · · · · · ·	By JM		·
····	- ,				mero:	RTKO NYI .		
DEDVICA	מיפ פברתו	MENDATIO	M					
- CU Y 13U	n a neuun	UIALETA DA LITO	FW		<del></del>	<u>·</u>		<del></del>
		······································			· · · · · · · · · · · · · · · · · · ·			
				<u>_</u> _	THE		,	DATE
					Initia			
	<u> </u>	•						
PECTION	N DISPOSIT	'ion			10.00		<u>. 1</u> 5	A STATE OF THE STA
PECTIO	N DISPOSIT	TON			10 100	<u> </u>	<u> </u>	DATE
PECTIO	N DISPOSIT	'ION			<u> </u>	<u>**                                   </u>	<u>. 3</u> 8	

SSÒ

CUSTOMER ORDER # P9904144 --11 SALES ORDER 5727389 01 SHIP CTR 51700 SHIPPING LIST 20732 STANDARD STEEL FREIGHT CODE 04 FOB PPD DESIGNATION BURNHAM, PA. 17009 H MAJOR TOOL & MACHINE DWG: HTCT 303701 MTM REV: A MACHINE TO DWG SIZES SPECIFICATION: ASTM A336-98 GRADE F1, QUENCH AND TEMPER. CHARPY V-NOTCH IMPACTS TESTED AT ROOM TEMPERATURE FOR INFORMATION ONLY. ULTRASONIC INSPECTION PER HZLM 603041, TABLE 2B P 1458 E 19TH ST 46218 O INDIANAPOLIS 1 N MECHANICAL TESTS TO BE LOCATED ON ONE END FACE AT THE 1/4T PLANE. TOT NET NO. PALLET TOT SHI TOT SHIP LOADED 100599 WANT 101599 PIECES ON PROM 101599 WI(LBS) PCS WT(LBS) PALLETS WT EACH ORDER 5250 PSAI N 3 8250 3

PIECES SHIP B/L ---FREIGHT---- \$ FOR \$ FOR PREV SHPD DATE NO. \$/CWT ON/LBS STOPOFF PERMIT

TRUCK ORIGINATING-CARRIER DELIVERING-CARRIER
OR CAR CAR-NUMBER CODE DESCRIPTION CODE DESCRIPTION

SHIP: BEST WAY

INS SSD S/L 1 CTR ENV I TAG LOC SELAS AREA SIZE 114 X 7

550

\*\*--HEAT----SERÎAL----HGT--CUST LV4309 911340 2750 \*\*--HEAT----SER (AL----WGT--CUST

\*\*--HEAT----SERIAL----WGT--CUST

LV4309 911340 2750 LV4309 911341 2750 LV4309 911342 2750 ARCOS ALLOYS
A Division of Hoskins Mfg.
Mt. Carmel, PA 17851



DATE	01/10/00

# **CERTIFICATION OF TESTS**

SHIP TO:

MAJOR TOOL & MACHINE 1458 EAST 19TH STREET INDIANAPOLIS, IN 46216 SAME

ARCOS	S.O	O. CUSTOMER ORDER NO.		CONSIGNEE ORDER NO.	DATE SHIPPED	
6982	24	P0000110		N/A	1/10/00	
ITEM	SIZE	GRADE		LOT NO./ALLOY NO.	QUANTITY	
1	1 3/32 × 36"		625	_CT7519	20#	

SPECIFICATION:

AWS A5.14/A5.14M-97.

CLASS ERNICrMo-3

ASME SFA 5.14 ASME SECTION II, PART C, 1998

EDITION, AND ALL PARAS AND ADDENDA THRU 1999.

CHEMICA	L ANALYSIS:		WIRE						
C	Mn	Si	S	Р	Çr	Ni	Mo	Cb	Cb + Ta
0.0	0.01	0.01	0.002	0.00	22.4	63.9	8,8	_	3. <u>6</u> 8
Та	Ti	A1	Co	Cu	Fe	V	Total Others		
	0.35	0,28	0.04	0.05	0.4	ļ	<.50		

ADDITIONAL TEST RES	ULTS	TENSILE As Weld	led Heat Treated
Ferrite - NB2433.1-1:		Yield	<u> </u>
Magna Gage:		Tensile	
X-Ray:		Elongation	
Bends:		Red.of Area	<u> </u>
Hardness:			
OTHER INFORMATION:	LOT CLASSIFICATION - INTENSITY OF TESTING -	S1 Schedule F	

THIS MATERIAL IS FREE FROM MERCURY, RADIUM OR ALPHA PARTICLE CONTAMINATION.

We hereby affirm that the reported results on this certification are correct and accurate. All test and results and operations performed by Arcos Alloys or its subcontractors are in compliance with the applicable material/customer specification.

**ARCOS** 



Eileen Zerly Q.A. CLERK

ARCOS INDUSTRIES, LLC ONE ARCOS DRIVE Mt. Carmel, PA 17851



01/13/04

# **CERTIFICATION OF TESTS**

SOLD TO:

SHIP TO:

SAME

MAJOR TOOL & MACHINE, INC. 1458 EAST 19TH STREET INDIANAPOLIS, IN 46218

ARCOS	S S.O.	CUSTOMER ORDER NO.		R NO.	CONSIGNEE ORDER NO.	DATE SHIPPED
796	98	F	04-00127		N/A	1/13/04
ITEM	SIZE	-	GRA	DE	LOT NO./ALLOY NO	QUANTITY
1	3/32 X	36"	ARCOS	625	CB7996	20#
			444 - 444		01 400 =================================	

SPECIFICATION:

AWS A5.14/A5.14M-97.

CLASS ERNICrMo-3

ASME SFA 5.14 ASME SECTION II, PART C, 2001 EDITION,

AND ALL PARAS AND ADDENDA THRU 2003.

CHEMICA	L ANALYSIS:		WIRE						
С	Mn	Si	S	Р	Cr	Ni	Mio	Cb	Cb + Ta
0.04	0.03	80.0	0.004	0.01	21.9	64.9	8.7		3.64
Та	Ti	Al	Ço	Cu	Fe	V	Total Others		
	0.21	0.16	0.02	0.12	0.2		<.50		

ADDITIONAL TEST RES	BULTS	TENSILE	As Welded	, Heat Treated
Ferrite - NB2433.1-1:		Yleld		
Magna Gage:		Tensile		
X-Ray:		Elongation	1 <u> </u>	
Bends:		Red of Area		
Hardness;				

#### OTHER INFORMATION:

LOT CLASSIFICATION -INTENSITY OF TESTING - **S1** 

Schedule F

THIS MATERIAL IS FREE FROM MERCURY, RADIUM OR ALPHA PARTICLE CONTAMINATION.

We hereby affirm that the reported results on this certification are correct and accurate. All test and results and operations performed by Arcos or its subcontractors are in compliance with the applicable material/customer specification.

**ARCOS** 



Q.A. MANAGER

ARCOS ALLOYS
A Division of Hoskins Mfg.
Mt. Carmel, PA 17851



		_	_	_	
_		-	_	_	
1	ю.			_	

01/10/00

# **CERTIFICATION OF TESTS**

SOLD TO:

SHIP TO:

SAME

MAJOR TOOL & MACHINE 1458 EAST 19TH STREET INDIANAPOLIS, IN 48216

1,		1340 AE 4418E 1484 07	CLASS ERNICTMO-3	
1 3/32 X 3		86" ARCOS 625	CT7519	20#
ITEM	SIZE	GRADE	LOT NO./ALLOY NO.	QUANTITY
69824		P0000110	N/A	1/10/00
ARCOS S.O.		CUSTOMER ORDER NO.	CONSIGNEE ORDER NO.	DATE SHIPPED

SPECIFICATION:

AWS A5.14/A5.14M-97.

CLASS ERNICIMO-3

ASME SFA 5.14 ASME SECTION II, PART C, 1998

EDITION, AND ALL PARAS AND ADDENDA THRU 1999.

CHEMICA	L ANALYSIS:		WIRE						
C	Mn	Si	S	P	Cr	Ni	Mo_	СЬ	Cb + Ta
0.0	0.01	0.01	0.002	0.00	22.4	63.9	8.8		3.68
Ta	Ti	Al	Co	Cu	Fe	V	Total Others	<u>.                                    </u>	<u> </u>
	0.35	0.28	0.04	0.05	0.4		<.50		<u> </u>

ADDITIONAL TEST RESULTS	TENSILE As Welded	Heat Treated		
Ferrite - NB2433.1-1:	Yield	<del></del>		
Magna Gage:	Tensile	<del> </del>		
X-Ray:	Elongation			
Bends:	Red.of Area			
Hardness:				

## OTHER INFORMATION:

LOT CLASSIFICATION - INTENSITY OF TESTING -

୍ଷୀ Schedule F JAN 1421 3977/

THIS MATERIAL IS FREE FROM MERCURY, RADIUM OR ALPHA PARTICLE CONTAMINATION.

We hereby affirm that the reported results on this certification are correct and accurate. All test and results and operations performed by Arcos Alloys or its subcontractors are in compliance with the applicable material/customer specification.

**ARCOS** 

CHALITY ASSURANCE DEPARAMENT

ARCOS ALLOYS
A Division of Hoskins Mfg.
Mt. Carmel, PA 17851



		_	_	_	
_		-	_	_	
1	ю.			_	

01/10/00

# **CERTIFICATION OF TESTS**

SOLD TO:

SHIP TO:

SAME

MAJOR TOOL & MACHINE 1458 EAST 19TH STREET INDIANAPOLIS, IN 48216

1,		1340 AE 4418E 1484 07	CLASS ERNICTMO-3	
1 3/32 X 3		86" ARCOS 625	CT7519	20#
ITEM	SIZE	GRADE	LOT NO./ALLOY NO.	QUANTITY
69824		P0000110	N/A	1/10/00
ARCOS S.O.		CUSTOMER ORDER NO.	CONSIGNEE ORDER NO.	DATE SHIPPED

SPECIFICATION:

AWS A5.14/A5.14M-97.

CLASS ERNICIMO-3

ASME SFA 5.14 ASME SECTION II, PART C, 1998

EDITION, AND ALL PARAS AND ADDENDA THRU 1999.

CHEMICA	L ANALYSIS:		WIRE						
C	Mn	Si	S	P	Cr	Ni	Mo_	СЬ	Cb + Ta
0.0	0.01	0.01	0.002	0.00	22.4	63.9	8.8		3.68
Ta	Ti	Al	Co	Cu	Fe	V	Total Others	<u>.                                    </u>	<u> </u>
	0.35	0.28	0.04	0.05	0.4		<.50		<u> </u>

ADDITIONAL TEST RESULTS	TENSILE As Welded	Heat Treated		
Ferrite - NB2433.1-1:	Yield	<del></del>		
Magna Gage:	Tensile	<del> </del>		
X-Ray:	Elongation			
Bends:	Red.of Area			
Hardness:				

## OTHER INFORMATION:

LOT CLASSIFICATION - INTENSITY OF TESTING -

୍ଷୀ Schedule F JAN 1421 3977/

THIS MATERIAL IS FREE FROM MERCURY, RADIUM OR ALPHA PARTICLE CONTAMINATION.

We hereby affirm that the reported results on this certification are correct and accurate. All test and results and operations performed by Arcos Alloys or its subcontractors are in compliance with the applicable material/customer specification.

**ARCOS** 

CHALITY ASSURANCE DEPARAMENT



Page: 62 Date: 04/15/04 User ID: DURHAM

Quality Assurance Documentation for Part ID: SE121-001P - Item: 120

Workorder: 64880/1-0 Sub:40 Op:10

	D	Prawing ID: SE121-001P Rev: 0	INSPECTION IN	STRUC	TIONS		RESULTS	INS	PECTEL	BY	
SHEET	ZONE	CHARACTERISTIC	GAGE/EQUIP	BY	SAMPL	SER#	DATA/REMARKS	INSP	VERFD	AUDIT	]
*				MFG			.090 GAP OR LESS	791			A
		Verify Panel / Rest Stop Position							İ		ĺ
(30)		Panel Sub-Set 2-5-4 (009" Gap)						02-20-0			]
*				QA			SHIELDING 40 CFH AN	791			A
							D PURGE 20 CFH TYP				
ļ		CWI / TEAM LEADER					E ARGON GAS		ļ	ļ	ļ
	! !	VERIFY SHIELDING GAS							ļ	ļ	
		AND PURGE GAS COMPLIANCE PRIOR TO OPERATION START									-
(50)		AND THROUGH COMPLETION						02-20-0		 	
*		AND THROUGH COMPLETION		QA			.093 625 INCO FILLE	791			┥,
1		CWI / TEAM LEADER		QA			R HT # CB7996	191	}	 	A
	! !	VERIFY WELD FILLER MATERIAL COMP					K 111 # CD/330			 	
		PRIOR TO OPERATION START									
(60)	Ì	AND THROUGH COMPLETION			İ			02-20-0			İ
*				QA			300 SERIES S.S. /	791			A
İ	İ	CWI / TEAM LEADER			j j		S. S. WOOL INSERT		İ		ĺ
		VERIFY PURGE DAM MATERIAL COMPL							]		
	ļ .	PRIOR TO OPERATION START									
(70)		AND THROUGH COMPLETION						02-20-0			↓
*				QA			ACCEPTABLE PER MT	1	ļ	ļ	A
	ļ .						WELDER QUALIFICATI				
	•	CWI / TEAM LEADER					N SYSTEM				
		VERIFY WELDER QUALIFICATIONS CO PRIOR TO OPERATION START							 	 	
(80)		AND THROUGH COMPLETION						02-20-0		 	
*		AND TIMOCOTI COMI LETION		QA			.093 FILLER 100-210	791			$ _{\mathbf{A}}$
		1		QA			AMPS ALL PARAM. PE	1	 	 	
		CWI / TEAM LEADER					R WPS		]	 	
	! !	VERIFY PARAMETER COMPLIANCE					IX 111 D				1
	1	PRIOR TO OPERATION START									
(90)	j j	AND THROUGH COMPLETION			j j			02-20-0	İ	İ	İ

Page: 63 Date: 04/15/04 User ID: DURHAM

Quality Assurance Documentation for Part ID: SE121-001P - Item: 121

Workorder: 64880/1-0 Sub:40 Op:40

	Drawing ID: SE121-001P Rev: 0	INSPECTION	INSTRUC	TIONS		RESULTS	INSPECTED BY		BY	
SHEET	ZONE CHARACTERISTIC	GAGE/EQUIP	BY	SAMPL	SER#	DATA/REMARKS	INSP	VERFD	AUDIT	1
*			CWI		J-1149	ACCEPT .005	712			A
	Verify Panel Joint Alignment									
	Weld Seam # 1-2									
(10)	(.02" Max)						02-20-0			4
*			MFG		J-1149	ACCEPT .005	712	ļ		A
	Verify Panel Joint Alignment					ļ				
(20)	Weld Seam # 3-4						02.20.0			
(20)	(.02" Max)						02-20-0			┥.
*			MFG		J-1149	MAX- GAP .060	712	ļ		A
(20)	Verify Panel / Rest Stop Position						02.20.0			
(30)	Panel Sub-Set 1-3 (009" Gap)					CAR SETTENAGE ( PLIP C	02-20-0			١.
*			QA			GAS SETTINGS (PURG	/12			A
	CWI / TEAM LEADER VERIFY SHIELDING GAS					E 20 SHIELDING 40)		ļ i		
	AND PURGE GAS COMPLIANC	F				ł		<u> </u> 		
	PRIOR TO OPERATION START	l l						]		
(50)	AND THROUGH COMPLETION	<u>!</u>					02-20-0			1
*			QA			ACCEPT .093 DIA. H	712			$ _{\mathbf{A}}$
	CWI / TEAM LEADER					EAT#CB7996				
	VERIFY WELD FILLER MATER	RIAL COMP		i i				!		İ
j j	PRIOR TO OPERATION START	' i	İ	j j				į		İ
(60)	AND THROUGH COMPLETION	I					02-20-0			
*			QA			300 SERIES SS MATER	712			A
	CWI / TEAM LEADER					IAL W/ SS WOOL		Ì		ĺ
	VERIFY PURGE DAM MATERI							ļ		
	PRIOR TO OPERATION START	<u>!</u>								
(70)	AND THROUGH COMPLETION						02-20-0			4
*			QA			WELDER # 709	712			A
	CWI / TEAM LEADER	WONG CO								
	VERIFY WELDER QUALIFICATE PRIOR TO OPERATION START									
(80)	AND THROUGH COMPLETION	<u>!</u>					02-20-0			
(00)	AND THROUGH COMFLETION						02-20-0			┙



Page: 64 Date: 04/15/04 User ID: DURHAM

*		QA	ACCEPT PER WPS 390	712	A
	CWI / TEAM LEADER	ĺ			
	VERIFY PARAMETER COMPLIANCE				
	PRIOR TO OPERATION START				
(90)	AND THROUGH COMPLETION			02-20-0	



# Table of Contents Quality Assurance Documents For Workorder: 64880/1.0

Page: 5 Date: 04/15/04 User ID: DURHAM

# Customer: 8780 - PRINCETON PLASMA PHYSICS LAB Customer P.O.: S-04344-F Customer Part ID: SE121 - NSCX Vacuum Vessel Prototype

122	40	50	Map(s): SE121-001P-1MTM - mc096356.tif
123	40	50	Map(s): SE121-001P-1MTM - mc096353.tif
124	40	50	Map(s): SE121-001P-1MTM - mc096355.tif
125	40	50	Map(s): SE121-001P-1MTM - mc096354.tif
126	40	50	Map(s): SE121-001P-1MTM - mc096357.tif
127	40	50	Inspection Data Checklist: 2 steps
128	40	70	Inspection Data Checklist: 9 steps
129	40	90	Inspection Data Checklist: 5 steps
130	40	90	Nondestructive Visual Test Certification #8065 - MTM WELD INSPECTION FORM
131	40	110	Inspection Data Checklist: 5 steps
132	40	110	Nondestructive Visual Test Certification #8067 - MTM WELD INSPECTION FORM
133	40	130	Inspection Data Checklist: 5 steps
134	40	130	Nondestructive Visual Test Certification #8068 - MTM WELD INSPECTION FORM
135	40	140	Inspection Data Checklist: 2 steps
136	40	150	Inspection Data Checklist: 5 steps
137	40	150	Nondestructive Visual Test Certification #8071 - MTM WELD INSPECTION FORM
138	40	170	Inspection Data Checklist: 5 steps
139	40	170	Nondestructive Visual Test Certification #8077 - MTM WELD INSPECTION FORM
140	40	180	Inspection Data Checklist: 2 steps
141	40	190	Inspection Data Checklist: 5 steps
142	40	200	Map(s): SE121-001P-1MTM - mc096377.tif
143	40	200	Map(s): SE121-001P-1MTM - mc096381.tif
144	40	200	Map(s): SE121-001P-1MTM - mc096378.tif
145	40	200	Map(s): SE121-001P-1MTM - mc096379.tif
146	40	200	Map(s): SE121-001P-1MTM - mc096380.tif
147	40	200	Inspection Data Checklist: 2 steps
148	40	220	Test Certification: RADIOGRAPHIC CERTIFICATE - mc096763.tif
149	40	220	Map(s): SE121-001P-1MTM - Same as Item #148
150	40	230	Inspection Data Checklist: 5 steps
151	40	240	Inspection Data Checklist: 2 steps
152	40	250	Inspection Data Checklist: 5 steps
153	40	250	Nondestructive Visual Test Certification #8165 - MTM WELD INSPECTION FORM
154	40	260	Inspection Data Checklist: 2 steps
155	40	265	Inspection Data Checklist: 5 steps
156	40	265	Nondestructive Visual Test Certification #8164 - MTM WELD INSPECTION FORM
157	40	270	Inspection Data Checklist: 5 steps
158	40	270	Nondestructive Visual Test Certification #8176 - MTM WELD INSPECTION FORM
159	40	280	Inspection Data Checklist: 4 steps
160	40	330	Furnace charts: FURNACE CHART - MC097536.TIF
161	40	350	Test Certification: VACUUM TEST REPORT - mc097267.tif

#### SE121-001P-2 PANEL 1 - DIE FORMED PANEL

Item# Sub Op Pc Document Description / Material Description / File Name / Heat Lot

64860 PF	PL NCS	X PVVS ING	PECTION REC	CORD		inepecti	on Drawing	Number:	SE121-001	P-1MTM F	Rev: 0B		
Inspectio	n type: F	ormed Panel	Interpass (i	<b>明(注</b> )	After struc	ctural welding	ural welding After welding Port			Final Inspection			
		SE121-001P			d S/N(s):4	470 / J-770-I	70 / J-770-NDT / J-1165			Date of inspection: 02/20/04			
	Profile	Meterial	Magnetic		Inspector		Profile	Material	Magnetic	Surface	Inspector		
Number			Permeability	Finish	Initiale	Number	Deviation	-	Permeabili		Initials		
1	0.011	0.384	LESS THAN 1.01	N/A		44	0.030	NVA	LESS THAN 1.01	N/A	4774		
2	0.021	0.365	LESS THAN 1.01	N/A		45	0.026	N/A	LESS THAN 1.01	N/A			
3	0.027	0.383	LESS THAN 1.01	N/A		46	0.023	NA	LESS THAN 1.01	N/A	4		
4	0.035	0.363	LE88 THAN 1.01	N/A		47	0.065	N/A	LESS THAN 1.01	N/A			
5	0.046	0.382	LESS THAN 1.01	N/A		48	0.054	N/A	LESS THAN 1.01	N/A			
6	0.054	0.382	LESS THAN 1.01	N/A		49	0.126	N/A	LESS THAN 1.01	N/A			
7	0.060	0.381	LESS THAN 1.01	N/A		50	0.061	N/A	LESS THAN 1.01	Ñ/A			
8	0.064	0.383	LESS THAN 1.01	N/A		51	0.106	N/A	LESS THAN 1.01	N/A			
9	0.070	0.383	LESS THAN 1.01	N/A		52	0.054	N/A	LESS THAN 1.01	N/A			
10	0.077	0.382	LESS THAN 1.01	N/A		53	0.044	N/A	LESS THAN 1.01	N/A	<del>                                     </del>		
11	0.075	0.382	LESS THAN 1.01	N/A	<del>                                     </del>	54	0.032	N/A	LESS THAN 1.01	N/A	<u> </u>		
12	0.068	0.382	LESS THAN 1.01	N/A	<u> </u>	55	0.010	N/A	LESS THAN 1.01	N/A	(40)		
13	0.058	0.382	LESS THAN 1.01	N/A	<b></b>	56	0.017	N/A	LESS THAN 1.01	N/A	201		
14	0.048	0.383	LESS THAN 1.01	N/A	<del>                                     </del>	57		<b>.</b>	<b>.</b>		<b>—</b>		
15	0.034	0.383	LESS THAN 1.01	N/A	<del>                                     </del>	58			<u> </u>		ļ		
16	0.022	0.382	LESS THAN 1.01	N/A	+	59	-	<del></del>	<u> </u>	<u> </u>	<del> </del>		
17	0.011	0.381	LESS THAN 1.01	N/A	<del>                                     </del>	60	<del> </del>		<del> </del>	ļ			
18	0.005	0.381	LESS THAN 1.01	N/A	<del>                                     </del>	61	1		<del> </del>	ļ <u></u>	<del> </del>		
19	-0.001	0.381	LESS THAN 1.01	N/A	<del>                                     </del>	62 63			<u> </u>				
20 21	-0.004	0.383	LESS THAN 1.01	N/A	╀	_*			<u> </u>		1		
	-0.004	0.382	LESS THAN 1.01	N/A N/A	<del>                                     </del>	64 65		1	<del> </del>	<u> </u>			
22	-0.007	0.381 0.382	LESS THAN 1.01	N/A	<del>                                     </del>	66	<del> </del>	<del> </del> -	<del>                                     </del>	1			
23 24	-0.006 -0.004	0.383	LESS THAN 1.01	N/A	+	67		<del> </del>	<del>                                     </del>	<del> </del>			
25	-0.004	0.381	LESS THAN 1.01	N/A	+-	68	+	<del> </del>	<del> </del>	<del> </del>	+		
26	0.031	N/A	LESS THAN 1.01	N/A	+	69	!	!	+	<del> </del>			
27	0.033	N/A	LESS THAN 1.01	N/A	+	70		<del>[</del>	+		1		
28	0.033	N/A	LESS THAN 1.01	N/A	+ + -	71		<del> </del>					
29	0.031	N/A	LESS THAN 1.01	N/A	+ + -	72	+			<del>                                     </del>	-		
30	0.018	N/A	LESS THAN 1.01	N/A	<del>                                     </del>	73	+	<del>                                     </del>	1	<del> </del>			
31	0.007	N/A	LESS THAN 1.01	N/A	+ + -	74	<del>                                     </del>	1	1	<del>                                     </del>	1		
32	0.013	N/A	LESS THAN 1.01	N/A	+	75	†	<del>                                     </del>	1	<del>                                     </del>	1		
33	0.050	N/A	LESS THAN 1.01	N/A	<del>                                     </del>	76	<del> </del>	<del> </del>		†	<del> </del>		
34	0.067	N/A	LESS THAN 1.01	2 2 4 2	† †	77	1		1	1			
35	0.066	N/A	LESS THAN 1.01		+ + -	78	1	<u> </u>		<del>                                     </del>			
36	0.062		LESS THAN 1.01	-	+-1	79	<del> </del>	1		†	1		
37	0.058	N/A	LESS THAN 1.01	+	<del>                                     </del>	80			1	1			
38	0.054	N/A	LESS THAN 1.01	N/A	<del>                                      </del>	81		<del>†                                      </del>	<del> </del>	†			
39	0.048	N/A	LESS THAN 1.01			82	1	1					
40	0.043		LESS THAN 1.01			83	1		1				
41	0.040		LESS THAN 1.01	<del></del>	<b>₩</b>	84							
42	0.038		LESS THAN 1.01	<del>•</del>		85							
43	0.034		LESS THAN 1.01			86		<u> </u>					

64880 PI	PL NCSX	PVVS INS	PECTION REC	ORD			Inspection	on Drawing	Number:	SE121-001	P-1MTM	Rev: 0B	
Inspectio	n type: For	med Panel	Interpass (	<b>#</b> ) (	(Afte	r struct	ural welding	After w	eldina Port	Final Inspection			
		E121-001P						NDT / J-116		Date of Inspection: 02/20/04			
Point	Profile	Material	Magnetic	Surface				Profile	Material	Magnetic		Inspector	
Number	Deviation		Permeability		Initi		Number	Deviation		Permeabili		initials	
1	0.045	N/A	LESS THAN 1.01	N/A	<b>7</b>	MTW.	44	0.004	N/A	LESS THAN 1.01	N/A	1000	
2	0.032	N/A	LESS THAN 1.01	N/A	1		45	0.002	N/A	LESS THAN 1.01	N/A	(3/1)	
<sup></sup> 3	0.037	N/A	LESS THAN 1.01	N/A		4	46	0.073	N/A	LESS THAN 1.01	N/A		
4	0.046	N/A	LESS THAN 1.01	N/A		7	47	0.069	N/A	LESS THAN 1.01	N/A	<del>  7  </del>	
5	0.044	N/A	LESS THAN 1.01	N/A		I	48	0.040	N/A	LESS THAN 1.01	N/A	<del>1 (</del>	
6	0.031	N/A	LESS THAN 1.01	N/A		L	49	0.014	N/A	LESS THAN 1.01	N/A		
7	0.014	N/A	LESS THAN 1.01	N/A			50	-0.045	N/A	LESS THAN 1.01	N/A		
8	-0.002	N/A	LESS THAN 1.01	N/A			51	0.014	N/A	LESS THAN 1.01	N/A		
9	-0.011	N/A	LESS THAN 1.01	N/A	$\Box$		52	0.035	N/A	LESS THAN 1.01	N/A	T (	
10	-0.018	N/A	LESS THAN 1.01	N/A			53	0.063	N/A	LESS THAN 1.01	N/A		
11	-0.020	N/A	LESS THAN 1.01	N/A			54	0.042	N/A	LESS THAN 1.01	N/A	<del>                                     </del>	
12	-0.021	N/A	LESS THAN 1.01	N/A	$\Box$		55	0.049	N/A	LESS THAN 1.01	N/A	1	
13	-0.023	N/A	LESS THAN 1.01	N/A			56	-0.015	N/A	LESS THAN 1.01	N/A		
14	-0.020	N/A	LESS THAN 1.01	N/A			57	0.062	N/A	LESS THAN 1.01	N/A		
15	-0.017	N/A	LESS THAN 1.01	N/A	$\Box$		58	0.062	N/A	LESS THAN 1.01	N/A	1 1	
16	-0.009	N/A	LESS THAN 1.01	N/A			59	0.047	N/A	LESS THAN 1.01	N/A		
17	0.001	N/A	LESS THAN 1.01	N/A		-	60	0.047	N/A	LESS THAN 1,01	N/A	*	
18	0.017	N/A	LESS THAN 1.01	N/A	П		61	0.058	N/A	LESS THAN 1.01	N/A		
19	0.029	N/A	LESS THAN 1.01	N/A			62	0.065	N/A	LESS THAN 1.01	N/A	(25,41)	
20	0.043	N/A	LESS THAN 1.01	N/A			63						
21	0.063	N/A	LESS THAN 1.01	N/A			64						
22	-0.001	N/A	LESS THAN 1.01	N/A			65			1	<u>'''</u>		
23	-0.010	N/A	LESS THAN 1.01	N/A	<u> </u>	I	66			]		1	
24	-0.017	N/A	LESS THAN 1.01	N/A		<u> </u>	67						
25	-0.021	N/A	LESS THAN 1.01	N/A		T	68			· ·			
26	-0.023	N/A	LESS THAN 1.01	N/A			69		·				
27	-0.025	N/A	LESS THAN 1.01	N/A		1	70		İ				
28	-0.019	N/A	LESS THAN 1.01	N/A			71		L			1	
29	-0.014	N/A	LESS THAN 1.01	N/A			72					1	
30	-0.012	N/A	LESS THAN 1.01	N/A			73						
31	-0.007	N/A	LESS THAN 1.01	N/A			74						
32	0.004	N/A	LESS THAN 1.01	N/A			75		L		<u>"</u>		
33	0.013	NA	LESS THAN 1.01	N/A			76		<u>L</u>			1	
34	0.019	NA	LESS THAN 1.01	N/A			77					1	
35	0.029	N/A	LESS THAN 1.01	N/A			78					1	
36	0.077	NA	LESS THAN 1.01	NA			79					1	
37	0.050	N/A	LESS THAN 1.01	N/A			80					1	
38	0.057	N/A	LESS THAN 1.01	NVA			81				Ī	<u> </u>	
39	0.060	N/A	LESS THAN 1.01	N/A			82					1	
40	0.034	N/A	LESS THAN 1.01	N/A			83				L	· · · · · · · · ·	
41	0.010	N/A	LESS THAN 1.01	N/A		4	84	L .					
42	0.062	N/A	LESS THAN 1.01	N/A			85						
43	0.020	N/A	LESS THAN 1.01	N/A		46,4	86					<del>-</del>	

				<b>OND</b>			ALI CIERDIS	idenimi.	8E121-001P-1MTM Rev: 0B			
W.A	n type: For	med Panel	Interpass (	After struc	tural welding	After w	siding Port	Final Inspection				
Part # / P	anel#: Si	E121-001P	PANEL #4	Gara/St	d S/N(s):4	470 / J-770-I	NDT / J-116	5	Date of Inspection: 02/20/04			
Point	Profile	Material	Magnetic	Surface	Inspector	Point	Profile	Material	Magnetic	Surface	Inspector	
Number	Devietion	Thickness	Permeability	Finish	Initials	Number	Deviation	Thickness	Permeebill	tFinish	Initials	
1	-0.007	N/A	LESS THAN 1.01	N/A		44						
2	0.002	N/A	LESS THAN 1.01	NA		45						
3	0.013	N/A	LESS THAN 1.01	N/A	Ā	46			<b></b>			
4	0.021	NA	LESS THAN 1.01	N/A		47	<u> </u>					
5	0.020	NA	LESS THAN 1.01	N/A	<del></del>	48						
6	0.015	N/A	LESS THAN 1.01	N/A		49	<u> </u>				∔	
7	0.014 0.012	N/A N/A	LESS THAN 1.01	N/A N/A	$\vdash$	50					<del>                                     </del>	
8 9	0.012	N/A N/A	LESS THAN 1.01	N/A N/A	<del>                                     </del>	51 52	<u> </u>		1	<u> </u>	+	
10	0.005	N/A N/A	LESS THAN 1.01 LESS THAN 1.01	N/A N/A	<del>  </del>	53	╁		-	<del>                                     </del>	+	
11	0.003	N/A	LESS THAN 1.01	N/A	<del>                                     </del>	54					+	
12	0.000	N/A	LESS THAN 1.01	N/A	<del>  </del>	55	†		<del> </del>	+	+	
13	0.003	N/A	LESS THAN 1.01	N/A	<del>                                     </del>	56					+	
14	0.011	N/A	LESS THAN 1.01	N/A		57				<u> </u>	1	
15	0.042	0.391	LESS THAN 1.01	N/A		58	<del> </del>	<u> </u>			1	
16	0.043	0.391	LESS THAN 1.01	N/A		59						
17	0.044	0.392	LESS THAN 1.01	N/A		60						
18	0.046	0.389	LESS THAN 1.01	N/A		61						
19	0.044	0.391	LESS THAN 1.01	N/A		62						
20	0.045	0.390	LESS THAN 1.01	N/A		63						
21	0.045	0.391	LESS THAN 1.01	N/A	$oxed{oxed}$	64				ļ		
22	0.045	0.391	LESS THAN 1.01	N/A	<del>                                     </del>	65			ļ		+	
23 24	0.046	0.391	LESS THAN 1.01	N/A N/A	<del></del>	66 67	+		1		+	
25	0.046 0.049	0.390	LESS THAN 1.01 LESS THAN 1.01	N/A	<del>                                     </del>	68	<del> -</del>	<b></b>	-	1	+	
26	0.052	0.391	LESS THAN 1.01	N/A	<del>                                     </del>	69		<del>                                     </del>	<del> </del> -	<u>:</u>	+	
27	0.052	0.393	LESS THAN 1.01	N/A	<del>                                     </del>	70	1	<del>                                     </del>	<del> </del>		+	
28	0.052	0.391	LESS THAN 1.01	N/A	<del>                                     </del>	71	<del> </del>	<del>                                     </del>	† · · · · · · · · · · · · · · · · · · ·	†	+	
29	0.051	0.391	LESS THAN 1.01	N/A		72	1					
30	0.052	0.392	LESS THAN 1.01	N/A		73	1	<u> </u>	<u> </u>	1		
31	0.017	N/A	LESS THAN 1.01	N/A		74					1	
32	0.046	N/A	LESS THAN 1.01	N/A		75						
33	0.052	N/A	LESS THAN 1.01			76						
34	0.038	N/A	LESS THAN 1.01			77						
35	0.043	N/A	LESS THAN 1.01	N/A	<u></u>	78						
36	0.028	N/A	LESS THAN 1.01	N/A	1	79	<u> </u>	<u> </u>	ļ	Ļ		
37	0.020	N/A	LESS THAN 1.01	N/A		80			ļ	ļ		
38	0.016	N/A	LESS THAN 1.01	N/A	(a)	81	<del>                                     </del>	-	<del> </del>	<del> </del>	+	
39 40				-	<del>                                     </del>	82 83			<del>                                     </del>			
41	<del>                                     </del>	-	-	<del> </del>	<del> </del>	84		+	<del>                                     </del>	<del> </del> -	+	
42				-	<del> </del>	85			<del>                                     </del>		+	
43	<del>                                     </del>	<del> </del>		<del> </del>		86		+	<del>                                     </del>	+	+	

64880 Pf	PPL NCS	X PVVS INS	PECTION REC	OND		Inspecti	on Drawing	Number:	SE121-091	P-1MTM P	Rev: 0B	
Inspectio	n type: F	ormed Panel	Interpass (a	(A)	After struct	ural welding After welding Port			Final inspection			
Part # / P	anei #: 3	SE121-001P			d S/N(s):44	70 / J-770-N	NDT / J-116	5	Date of Ins	pection: 02	/20/04	
Point	Proffie	Material	Magnetic		nspector	Point	Profile	Material	Magnetic	Surface	Inspector	
			Permeability		Initials	Number	Deviation		Permeabili		Initials	
1	0.072	0.363	LESS THAN 1.01	N/A	100	44	-0.025	N/A	LESS THAN 1.01	N/A	10	
2	0.074	0.383	LESS THAN 1.01	NA	1	45	-0.022	NA	LESS THAN 1.01	N/A		
3	0.074	0.383	LESS THAN 1.01	N/A	*	46	-0.016	NVA	LESS THAN 1.01	N/A		
4	0.075	0.362	LESS THAN 1.01	N/A		47	-0.009	N/A	LESS THAN 1.01	N/A	T	
5	0.075	0.382	LESS THAN 1.01	N/A		48	-0.001	N/A	LESS THAN 1.01	N/A		
6	0.079	0.383	LESS THAN 1.01	N/A		49	0.010	N/A	LESS THAN 1.01	N/A	1	
7	0.079	0.382	LESS THAN 1.01	N/A	igwdot	50	0.026	N/A	LESS THAN 1.01	NA	+-	
. 8	0.078	0.382	LESS THAN 1.01	N/A		51	0.072	N/A	LESS THAN 1.01	N/A	<del>                                     </del>	
9	0.075	0.383	LESS THAN 1.01	N/A	<u> </u>	52	0.042	N/A	LESS THAN 1.01	N/A		
10	0.074	0.382	LESS THAN 1.01	N/A	igwdow	53	0.041	N/A	LESS THAN 1.01	N/A	<del>                                     </del>	
11	0.071	0.381	LESS THAN 1.01	N/A	<del>                                     </del>	54	0.035	N/A	LESS THAN 1.01	N/A	<del>                                     </del>	
12	0.069	0.381	LESS THAN 1.01	N/A	$\vdash$	55	0.027	N/A	LESS THAN 1.01	N/A	1	
13	0.066	0.381	LESS THAN 1.01	N/A	1 (	56	0.072	N/A	LESS THAN 1.01	N/A	<del>                                     </del>	
14	0.062	0.381	LESS THAN 1.01	N/A	<u> </u>	57	0.019	N/A	LESS THAN 1.01	N/A	+ +	
15	0.060	0.382	LESS THAN 1.01	N/A	<del>                                     </del>	58	0.057	N/A	LESS THAN 1.01	N/A	+ - /	
16 17	0.057	0.380	LESS THAN 1.01	N/A	+	59 60	0.086	N/A N/A	LESS THAN 1.01	N/A N/A	+ + -	
18	0.052	0.380	LESS THAN 1.01	N/A	<del>                                     </del>	61	0.076	N/A N/A	LESS THAN 1.01	N/A	+ +	
19	0.020	N/A N/A	LESS THAN 1.01	N/A N/A	<del>                                     </del>	62	0.083	N/A N/A	LESS THAN 1.01 LESS THAN 1.01	N/A	+ +	
20	0.012	N/A	LESS THAN 1.01	N/A	<del>┤┈</del> ┼───	63	0.079	N/A	LESS THAN 1.01	N/A	+ 1	
21	-0.012	N/A	LESS THAN 1.01	N/A	<del>                                     </del>	64	0.007	N/A	LESS THAN 1.01	N/A	+ + -	
22	-0.012	N/A	LESS THAN 1.01	N/A	<del>}                                    </del>	65	0.089	N/A	LESS THAN 1.01	N/A	<del>  </del>	
23	-0.027	N/A	LESS THAN 1.01	N/A	<del>                                     </del>	66	0.082	N/A	LESS THAN 1.01	N/A	+ + -	
24	-0.027	N/A	LESS THAN 1.01	N/A	<del>                                      </del>	67	0.064	N/A	LESS THAN 1.01	N/A	+ + -	
25	-0.028	N/A	LESS THAN 1.01	N/A	<del>                                     </del>	68	0.041	N/A	LESS THAN 1.01	N/A	+ +	
26	-0.027	N/A	LESS THAN 1.01	N/A	<del>                                     </del>	69	0.092	N/A	LESS THAN 1.01	N/A	+ 1	
27	-0.024	N/A	LESS THAN 1.01	N/A	1 1	70	0.070	N/A	LESS THAN 1.01	Ñ/A	11	
28	-0.021	N/A	LESS THAN 1.01	N/A	<del>                                     </del>	71	0.046	N/A	LESS THAN 1,01	N/A	11	
29	-0.020	N/A	LESS THAN 1.01	N/A		72	-0.012	N/A	LESS THAN 1.01	N/A	1	
30	-0.016		LESS THAN 1.01	N/A		73	0.079	N/A	LESS THAN 1.01	N/A	11	
31	-0.013	N/A	LESS THAN 1.01	N/A		74	0.059	N/A	LESS THAN 1.01	N/A		
32	-0.010	N/A	LESS THAN 1.01	N/A		75	0.009	N/A	LESS THAN 1.01			
33	-0.011	N/A	LESS THAN 1.01	Ñ/A		76	0.012	N/A	LESS THAN 1.01	N/A		
34	-0.010	N/A	LESS THAN 1.01	N/A		77	0.057	N/A	LESS THAN 1.01			
35	-0.006	N/A	LESS THAN 1.01	N/A		78	0.057	N/A	LESS THAN 1.01	N/A		
36	-0.005	N/A	LESS THAN 1.01	N/A		79	0.043	Ñ/A	LESS THAN 1.01	N/A		
37	-0.008		LESS THAN 1.01	N/A		80	-0.021	N/A	LESS THAN 1.01			
38	-0.008		LESS THAN 1.01	N/A		81	0.003	N/A	LESS THAN 1.01			
39	-0.009		LESS THAN 1.01	<del></del>		82	-0.013	N/A	LESS THAN 1.01			
40	-0.016		LESS THAN 1.01	N/A	1	83	0.015	N/A	LESS THAN 1.01		<del>  </del>	
41	-0.020		LESS THAN 1.01	+		84	0.055	N/A	LESS THAN 1.01		<del></del>	
42	-0.022	1919 9 .	LESS THAN 1.01	+	<del>  (**)</del>	85	0.050	N/A	LESS THAN 1.01	-	<del>  (20)</del>	
43	-0.023	N/A	LESS THAN 1.01	N/A	1 (4)	86	-0.018	N/A	LESS THAN 1.0	N/A		

64860 PI	PPL NCS)	PVVS INS	PECTION REC	ONO.	<del>-</del>		Inspection Drawing Number: \$2121-001P-1MTM Rev: 0B						
			interpass (a	#)	After s	ruci	ural welding	After w	elding Port				
Part # / P	anel#: S	E121-001P	PANEL #3	Gege/Std S/N(s):447			70 / J-770-NDT / J-1165			Date of Inspection: 02/20/04			
Point	Profile	Material	Magnetic		e inspector			Profile	Material	Magnetic	Surface	inspector	
Number	Deviation	Thickness	Permeability	Finish	Initiale		Number	Deviation	Thickness	Permeebilit	Finish	Initials	
87	0.170	NA	LESS THAN 1.01	NVA		7	126			]			
88	0.045	NA	LESS THAN 1.01	N/A	C	<i>—</i>	127						
89	-0.007	NA	LESS THAN 1.01	N/A	Ŧ		128						
90	0.013	NA	<b>LES</b> S THAN 1.01	N/A			129						
91	0.014	N/A	LESS THAN 1.01	N/A			130						
92	0.018	N/A	LESS THAN 1.01	N/A			131						
93	0.027	N/A	LESS THAN 1.01	N/A			132						
94	0.021	N/A	LESS THAN 1.01				133						
95	0.008	N/A	LESS THAN 1.01		+		134						
96	0.024	N/A	LESS THAN 1.01			\	135						
97	0.024	N/A	LESS THAN 1.01	N/A	4	<u> </u>	136						
98							137						
99		<u> </u>					138						
100							139	ļ					
101					ļ		140	<u> </u>		<u> </u>			
102							141		<u></u>				
103							142					<u></u>	
104		<b>1</b>					143	<u> </u>	<u> </u>				
105							144	ļ				<u> </u>	
106		ļ	<b></b>				145		1				
107							146						
108							147						
109	<u> </u>						148			<u> </u>			
110			ļ				149			1	<u> </u>		
111					-		150	<u> </u>	1	<u> </u>	<u> </u>		
112							151				<u> </u>		
113	ļ						152						
114			<b>.</b>				153		ļ		ļ		
115	<u> </u>		ļ	<b>.</b>			154		ļ				
116	ļ			<del> </del>	-		155		<u> </u>	<del>                                     </del>	ļ	<del>-</del>	
117		ļ	1	<u> </u>	ļ		156	ļ	<del>                                     </del>			-	
118	ļ			<u> </u>	1		157	ļ		<u> </u>	<del>                                     </del>	-	
119			<del> </del> -	<b>}</b>	<del></del>		158	<del>                                     </del>	<b>}</b>	<u> </u>	ļ	-	
120	<u> </u>	ļ			-		159	<del> </del>	<del>                                     </del>	<u> </u>		-	
121		ļ	-	<del> </del>	<del> </del>		160		<del> </del>	<del> </del>	ļ		
122	<del>                                     </del>	1	-	1	<del>                                     </del>		161	<u> </u>		1	-		
123	<del>                                     </del>	+	<u> </u>	<u> </u>	<del> </del>		162	-			<u> </u>	<del>-  </del>	
124				<del> </del>	<del> </del>		163	<del> </del>	<del>                                     </del>				
125				<u> </u>		·	1 <u>64</u>	1	1		<u> </u>		

64880 PI	PPL NCS	X PVVS INS	PECTION REC	ORD	· ·	Inspection	on Drawing	Number:	SE121-001	P-1MTM	Rev: 0B
Inspectio	n type: Fo	rmed Panel	Interpass (	FIX K	After struct	tural welding	After w	elding Port	Final Ins	pection	
Part # / F	anel #: S	E121-001P			d S/N(s):44	70 / J-770-N	NDT / J-118	5	Date of Ins	pection: 02	2/20/04
Point	Profile	Material	Magnetic			Point	Profile	Material	Magnetic	Surface	nspector
Number	Deviation	-	Permeability	Finish	initials	Number	Deviation	Thickness	Permeabil		initials
1	0.002	N/A	LESS THAN 1.01	N/A		44	0.070	0.385	LESS THAN 1.01	N/A	(40)
2	0.008	NA	LESS THAN 1.01	N/A		45	0.065	0.365	LESS THAN 1.01	N/A	7
3	-0.017	N/A	LESS THAN 1.01	N/A	Ā	46	0.054	0.385	LESS THAN 1.01	N/A	
4	-0.025	N/A	LESS THAN 1.01	N/A		47	0.043	0.387	LESS THAN 1.01	N/A	T 7
5	-0.033	N/A	LESS THAN 1.01	N/A		48	0.032	0.386	LESS THAN 1.01	N/A	
6	-0.039	N/A	LESS THAN 1.01	N/A		49	0.023	0.385	LESS THAN 1.01	N/A	
7	-0.044	N/A	LESS THAN 1.01	N/A		50	0.014	0.385	LESS THAN 1.01	N/A	
8	-0.045	N/A	LESS THAN 1.01	N/A		51	0.006	0.385	LESS THAN 1.01	N/A	
9	-0.045	N/A	LESS THAN 1.01	N/A		52	0.000	0.383	LESS THAN 1.01	N/A	
10	-0.043	N/A	LESS THAN 1.01	N/A		53	-0.002	0.383	LESS THAN 1.01	N/A	
11	-0.039	N/A	LESS THAN 1.01	N/A		54	0.003	0.384	LESS THAN 1.01	N/A	
12	-0.032	N/A	LESS THAN 1.01	N/A		55	0.008	0.385	LESS THAN 1.01	N/A	
13	-0.020	N/A	LESS THAN 1.01	N/A		56	0.007	0.386	LESS THAN 1.01	N/A	
14	0.000	N/A	LESS THAN 1.01	N/A		57	0.003	0.385	LESS THAN 1,01	N/A	
15	0.019	N/A	LESS THAN 1.01	N/A		58	-0.002	0.385	LESS THAN 1.01	N/A	
16	0.028	N/A	LESS THAN 1.01	N/A		59	-0.011	0.384	LESS THAN 1.01	N/A	T
17	0.030	N/A	LESS THAN 1.01	N/A		60	E	N/A	LESS THAN 1.01	N/A	Т Т
18	0.023	N/A	LESS THAN 1.01	N/A		61	E	N/A	LESS THAN 1.01	N/A	177
19	0.013	N/A	LESS THAN 1.01	N/A	1	62	E	N/A	LESS THAN 1.01	N/A	
20	0.008	N/A	LESS THAN 1.01	N/A	1	63	E	N/A	LESS THAN 1.01	N/A	
21	0.007	N/A	LESS THAN 1.01	N/A		64	0.002	N/A	LESS THAN 1,01	N/A	7 7
22	0.007	N/A	LESS THAN 1.01	N/A		65	0.082	N/A	LESS THAN 1.01	N/A	
23	0.004	N/A	LESS THAN 1.01	N/A		66	0.098	N/A	LESS THAN 1.01	N/A	<u> </u>
24	0.004	N/A	LESS THAN 1.01	N/A	<b>i</b>	67	0.089	N/A	LESS THAN 1.01	N/A	
25	0.004	N/A	LESS THAN 1.01	N/A		68	-0.008	N/A	LESS THAN 1.01	N/A	
26	0.006	N/A	LESS THAN 1.01	N/A		69	0.097	N/A	LESS THAN 1.01	N/A	
27	0.006	N/A	LESS THAN 1.01	N/A		70	0.079	N/A	LESS THAN 1.01	N/A	
28	0.000	N/A	LESS THAN 1.01	N/A	1	71	0.082	N/A	LESS THAN 1.01	N/A	
29	-0.011	N/A	LESS THAN 1.01	N/A		72	0.115	N/A	LESS THAN 1.01	N/A	
30	-0.021	N/A	LESS THAN 1.01	N/A		73	0.042	N/A	LESS THAN 1.01	N/A	
31	-0.027	N/A	LESS THAN 1.01	N/A		74	0.087	N/A	LESS THAN 1.01	N/A	
32	-0.020	N/A	LESS THAN 1.01	N/A	1 1	75	0.075	N/A	LESS THAN 1.01	N/A	1
33	-0.010	N/A	LESS THAN 1.01	N/A		76	0.085	N/A	LESS THAN 1.01	N/A	
34	0.050	0.384	LESS THAN 1.01		<del>                                     </del>	77	0.069	N/A	LESS THAN 1.01		
35	0.049	0.384	LESS THAN 1.01			78	0.045	N/A	LESS THAN 1.01		<b>T</b>
36	0.049	0.385	LESS THAN 1.01		Ţ	79	0.008	N/A	LESS THAN 1.01	2442	1
37	0.053	0.386	LESS THAN 1.01			80	0.049	N/A	LESS THAN 1.01	2212	
38	0.059	0.386	LESS THAN 1.01			81	0.093	N/A	LESS THAN 1.0		
39	0.067	0.384	LESS THAN 1.01		T	82	0.046	N/A	LESS THAN 1.0		
40	0.072	0.385	LESS THAN 1.01			83	0.055	N/A	LESS THAN 1.0	1.440	7
41	0.074	0.385	LESS THAN 1.01		1	84	0.040	N/A	LESS THAN 1.0	1111	<del>-   •</del>
42	0.072	0.387	LESS THAN 1.01			85	0.028	N/A	LESS THAN 1.0	1 1114	(4)
43	0.071	0.385	LESS THAN 1.01		<del>(\$5</del> )	86	0.069	N/A	LESS THAN 1.0	<del></del>	(AC)

64880 PF	PPL NCS	( PVVS INS	PECTION REC	ORD	·	Inspecti	on Drawing	Number:	SE121-001	P-1MTM	Rev: 0B
			Interpass (	#)	After struct	ural <b>weldi</b> ng	After w	elding Port	Final Ins	pection	
*****		E121-001P	PANEL #1		d S/N(s):44	70 / J-770-N	NDT / J-116		Date of ins	pection: 0	2/20/04
	Profile	Material	Magnetic			Point	Profile	Material	Magnetic		Inspector
	Deviation	Thickness	Permeability		Initials	Number	Deviation	Thickness	Permeabili	tFinish_	Initials
87	0.023	N/A	LESS THAN 1.01	N/A	474	126					
88	0.010	N/A	LESS THAN 1.01	NA		127					
89	0.044	N/A	LESS THAN 1.01	N/A	<b>A</b>	128					Ī
90	0.023	N/A	LESS THAN 1.01	N/A		129					
91	0.005	N/A	LESS THAN 1.01			130					
92	0.011	N/A	LESS THAN 1.01			131					
93	0.019	N/A	LESS THAN 1.01	N/A	*	132					
94	0.019	N/A	LESS THAN 1.01	N/A		133	ļ				
95	0.010	N/A	LESS THAN 1.01	N/A	(4)	134		<u> </u>			
96	<u> </u>					135			ļ		
97		ļ				136					
98	_					137					<b>_</b>
99						138					
100			ļ			139					
101						140	ļ				
102		<del> </del>	ļ			141			ļ <u>.</u>		
103	<del></del>	<del> </del>		<u> </u>		142	ļ				
104			<u> </u>			143			ļ		<b>_</b>
105			<u> </u>		-	144	<b>!</b>				
106		<u> </u>				145		ļ			<del></del>
107 108		<del> </del>			<u> </u>	146					
109		<del> </del>	<u> </u>		<u> </u>	147	<del> </del>				
110		<u></u>	<del> </del>	<u> </u>		148 149			1	<del>                                     </del>	
111		1				150			<del> </del>		
112			<u> </u>			151			<del> </del>		<del></del>
113		1		<del>                                     </del>		152			<del>                                     </del>	<del> </del>	+
114		<del>                                     </del>			-	153	†			<del>                                     </del>	_
115		†		1		154			i.		
116		<del>                                     </del>	<del></del>	f	<u> </u>	155			<u> </u>	<del> </del>	<del>+</del>
117		1 -				156		<del>                                     </del>		<del>                                     </del>	<del></del>
118			<u> </u>			157	<u> </u>	†	1	<del>                                     </del>	<del> </del>
119				<del>                                     </del>		158		†		<u> </u>	<del></del>
120			<u> </u>			159	<b>—</b>			<del>                                     </del>	<del></del>
121		<u> </u>		<u> </u>	<u> </u>	160	· · · · · · · · · · · · · · · · · · ·				<del> </del>
122		<del>-</del>		<del>-</del>	<del>                                     </del>	161		<b>-</b>	†	<del>                                     </del>	<del></del>
123		1		<del>-</del>	<del></del>	162	†		<del>                                     </del>		-
124		1				163	Ť		<del> </del>	†	1
125			1	1		164			<b>†</b>	1	<del></del>



Page: 65 Date: 04/15/04 User ID: DURHAM

Quality Assurance Documentation for Part ID: SE121-001P - Item: 127

Workorder: 64880/1-0 Sub:40 Op:50

	Drawing ID: SE121-001P Rev: 0	INSPECTION INS	STRUC	TIONS		INSPECTED BY				
SHEET	ZONE CHARACTERISTIC	GAGE/EQUIP	BY	SAMPL	SER#	DATA/REMARKS	INSP	VERFD	AUDIT	
*	<b>(g</b>  ,188"}		QA		4470	P #1 -0.011/0.074,	522			R
İ			ĺ	j j		P #2 -0.007/+0.077,	İ			ĺ
j j			İ	j j		P #3 0.052/0.079,	İ			İ
i i			ĺ	j j		P#4 0.042/0.054 [N/	İ			İ
i i	Upper Half Of Bilateral Tolerance		İ	İ		C:15123]				İ
(10)	(tack welded vessel)						02-20-0			
*			QA		J-1165	LESS THAN 1.01	522			A
j	Magnetic Permeability 1.01 Max.		İ	į į			İ			
(20)	Record range (high / low)						02-20-0			



Page: 66 Date: 04/15/04 User ID: DURHAM

Quality Assurance Documentation for Part ID: SE121-001P - Item: 128

Workorder: 64880/1-0 Sub:40 Op:70

	D	Prawing ID: SE121-001P Rev: 0	INSPECTION IN	STRUC	TIONS		RESULTS	INS	SPECTED	BY	
SHEET	ZONE	CHARACTERISTIC	GAGE/EQUIP	BY	SAMPL	SER#	DATA/REMARKS	INSP	VERFD	AUDIT	
* (10)		Verify Panel Joint Alignment Weld Seam # 1-2 (.02" Max)		CWI		J-1149	.005	712			A
*		(.02 Max)		CWI		J-1149	.005	712			$\mathbf{A}$
(20)		Verify Panel Joint Alignment Weld Seam # 3-4 (.02" Max)		CWI		J-1149	.003	02-20-0			
*		(.02 Max)		MFG		J-1149	MAX GAP .060	712			$\mathbf{A}$
(30)		Verify Panel / Rest Stop Position Panel #1 (009" Gap)		MING		J-1149	WAX GAF .000	02-20-0		   	A
*		•		MFG		J-1149	MAX. GAP .060	712			A
(40)		Verify Panel / Rest Stop Position Panel #3 (009" Gap)						02-20-0			
*   *	<u> </u> 	CWI / TEAM LEADER VERIFY SHIELDING GAS AND PURGE GAS COMPLIANCE PRIOR TO OPERATION START AND THROUGH COMPLETION		QA			GAS SETTINGS (PUR GE 20 SHIELDING 40 ) ARGON	712			<b>A</b>
*	İ	CWI / TEAM LEADER VERIFY WELD FILLER MATERIAL COMP PRIOR TO OPERATION START		QA			.093 HEAT # CB7996 & .062 HEAT # AV812 8 625 INCONEL	712			A
(60)		AND THROUGH COMPLETION						02-20-0			
*   *     (70)	Ì	CWI / TEAM LEADER VERIFY PURGE DAM MATERIAL COMPL PRIOR TO OPERATION START AND THROUGH COMPLETION		QA			300 SERIES MATERIAL W/ SS WOOL	712			<b>A</b>



Page: 67 Date: 04/15/04

	Tool & Machine, Inc.		Us	ser ID: DURHAM
*		QA	WELDERS 709 # 683 712	A
	CWI / TEAM LEADER			
	VERIFY WELDER QUALIFICATIONS CO			
	PRIOR TO OPERATION START			
(80)	AND THROUGH COMPLETION		02-20-0	
*		QA	ACCEPT PER WPS 390 712	A
İ	CWI / TEAM LEADER			
	VERIFY PARAMETER COMPLIANCE			
	PRIOR TO OPERATION START			
(90)	AND THROUGH COMPLETION		02-20-0	

Page: 68 Date: 04/15/04 User ID: DURHAM

Quality Assurance Documentation for Part ID: SE121-001P - Item: 129

Workorder: 64880/1-0 Sub:40 Op:90

	D	Prawing ID: SE121-001P Rev: 0	INSPECTION INS	STRUC	TIONS	]	RESULTS	INS	PECTED	BY	
SHEET	ZONE	CHARACTERISTIC	GAGE/EQUIP	BY	SAMPL	SER#	DATA/REMARKS	INSP	VERFD	AUDIT	
*				QA			40 CFH SHIELDING /	791	581	A	L
		CWI / TEAM LEADER					20 CFH PURGE				
		VERIFY SHIELDING GAS		ļ			ļ				
		AND PURGE GAS COMPLIANCE									
(10)		PRIOR TO OPERATION START		CVV				00.01.0			
(10)		AND THROUGH COMPLETION		CWI					02-21-0		
*				QA			.062 625 INCO HT AV	791	581	A	Ł
ļ							8128 .093 625 INC				
		CWI / TEAM LEADER					O HT # CB7996				
	!!!	VERIFY WELD FILLER MATERIAL COMP									
(20)		PRIOR TO OPERATION START		CVV				02.21.0	02 21 0		
(20)		AND THROUGH COMPLETION		CWI			200 277772 2 2 4 2		02-21-0		
*				QA			300 SERIES S.S. / S	791	581	A	L
		CWI / TEAM LEADER					.S. WOOL INSERT				
		VERIFY PURGE DAM MATERIAL COMPL									
(30)		PRIOR TO OPERATION START AND THROUGH COMPLETION		CWI				02 21 0	02-21-0		
(30)		AND THROUGH COMPLETION					(02 /700 A CCEDTA DI E		581		
7				QA			683 /709 ACCEPTABLE	/91	381	A	L
							TO MTM WELDER QU				
	!!!	CWI / TEAM LEADER					IFICATION CHECK				
		VERIFY WELDER QUALIFICATIONS CO PRIOR TO OPERATION START									
(40)		AND THROUGH COMPLETION		CWI	 			02 21 0	02-21-0		
*		AND THROUGH COMI LETION		QA			.062 FILLER 75-175	791	581	A	
				QA			.093 FILLER 100-2	1 3 1	J01 	A	i.
		CWI / TEAM LEADED					10 ALL PARAM. PER				
	!!!	CWI / TEAM LEADER VERIFY PARAMETER COMPLIANCE		 			WPS		 		
		PRIOR TO OPERATION START									
(50)		AND THROUGH COMPLETION		CWI				02-21-0	02-21-0		
(30)		THE THROUGH COMMEDITION		CVVI				02-21-0	02-21-0		



1458 E. 19th Street, Indianapolis, In 46218 TEL:(317)636-6433 FAX:(317)634-9420

# **Nondestructive Test** Certification for Visual Inspection Quality Assurance Documentation for Part ID: SE121-001P - Item: 130

Date of Inspection:02/21/2004 Type				Material:625	INCON	EL	NDT#:8065			
Stage of Inspection: [ ] Incoming Inspection [x] In-Process Inspection [ ] After Repair [ ] Final Inspection	] Incoming Inspection [x] Weldment [] Casting [x] In-Process Inspection [] Bar Stock [] Plate [] Forging [] Other [] Part Information:						Test Being Run to:  [x] Router Instructions  [ ] Drawing  [ ] Test Plan  [ ] Technique Card		t Treat Yes No	ed:
MTM Job Number: Resource ID: Part ID:	64880/1.0 -Sub 230-FABRICAT SE121-001P PVVS PRIMAR	ION - WI	EIDNER	Test R Quantity Inspec Quantity Accep Quantity Rejec Run Ho	ted: ted: ted:	1 1 0				
Customer Inspection Plan: Test Step: Revision: Material Test Number:				Customer Specif MTM Spec N Acceptance St	Number: N	ASME SEC <sup>®</sup> N/A	pection Criteria: TION V ARTICLE 6 PARA 6.29.1			
Inspection Magnification Used: Light Source Used:		TION								
Pre-Weld Inspection  Base Material Certs Filler Material Certs PQR/WPS WPQ Joint Preparation Fit-up Pre-Weld Cleaning Equip Condition/Calibr	Preher Proper Fill Shielding Welder Co	eess Inspection at/Interpass Temp: ler Material/Flux: g Gas/Back Purge: informing to WPS:	Acc   R	[x] [x] [] [] [] [] [] [x] [] [x] [x] [x	Post-Weld Inspection Welds Properly Completed: Weld Surfaces: Weld Dimensions: Weld Contours: Post-Weld Cleaning: Distortion of Part:	Acc [] [] [] [] []	Rej [] [] [] [] []	N/A		
% of all access	sible surfaces	[ ] Joii	nt Preps	Inspection Require [ ] Root Pass RMEDIATE FILLER	[]	Back Gouç	ge [] Cover Pass [	[x] Othe	er	
Notes: Inspect intermediate-pass w	elds on joining	1-3 to 2-5	5-4, 100% e	ach weld. No reject	able indica	ations were	noted at the time of inspection.			
This is to certify that the piec shown.  Inspector:	es specified hav		inspected in	accordance with the	·		Daylor D. Edwards			

NDT003 User ID: LONAKER Date: 04/15/04  $n:\ \ mtmapps\ \ mtndtlpi.qrp$ Page: 27

Page: 69 Date: 04/15/04 User ID: DURHAM

Quality Assurance Documentation for Part ID: SE121-001P - Item: 131

Workorder: 64880/1-0 Sub:40 Op:110

	D	Prawing ID: SE121-001P Rev: 0	INSPECTION INS	STRUC	TIONS	J	RESULTS	INS	PECTED	BY	
SHEET	ZONE	CHARACTERISTIC	GAGE/EQUIP	BY	SAMPL	SER#	DATA/REMARKS	INSP	VERFD	AUDIT	
*		CWI / TEAM LEADER VERIFY SHIELDING GAS AND PURGE GAS COMPLIANCE		QA			40 CFH SHIELDING / 20 CFH PURGE	791		,	A
(10)		PRIOR TO OPERATION START AND THROUGH COMPLETION						02-21-0			
*		CWI / TEAM LEADER VERIFY WELD FILLER MATERIAL COMP PRIOR TO OPERATION START		QA			.062 625 INCO HT AV   8128   .093 625 INC   O HT # CB7996	791   			A
(20)		AND THROUGH COMPLETION						02-21-0			
*		CWI / TEAM LEADER VERIFY PURGE DAM MATERIAL COMPL PRIOR TO OPERATION START		QA			300 SERIES S.S. / S .S. WOOL INSERT	791   			A
(30)		AND THROUGH COMPLETION		0.4			602 /700 A GCEDTA DI E	02-21-0			
**************************************		CWI / TEAM LEADER VERIFY WELDER QUALIFICATIONS CO PRIOR TO OPERATION START		QA			683 /709 ACCEPTABLE TO MTM WELDER QU IFICATION CHECK	/91     			A
(40)		AND THROUGH COMPLETION						02-21-0			
*		CWI / TEAM LEADER VERIFY PARAMETER COMPLIANCE PRIOR TO OPERATION START		QA			.062 FILLER 75-175   .093 FILLER 100-2   10 ALL PARAM. PER   WPS	791		,	A
(50)		AND THROUGH COMPLETION						02-21-0			



1458 E. 19th Street, Indianapolis, In 46218 TEL:(317)636-6433 FAX:(317)634-9420

# Nondestructive Test Certification for Visual Inspection

Quality Assurance Documentation for Part ID: SE121-001P - Item: 132

Date of Inspection:0	of Materia	1:625 INCC	NEL	NDT#:8067			
Stage of Inspection: [ ] Incoming Inspection [x] In-Process Inspection [ ] After Repair [ ] Final Inspection	Manufacturing [x] Weldment [ ] Bar Stock [ ] Forging	g Process: [ ] Casti [ ] Plate [ ] Other	g [	urface Conditio ] Machined ] Rough x] Other S-WELDED	n:	Test Being Run to:  [x] Router Instructions  [ ] Drawing  [ ] Test Plan  [ ] Technique Card	Heat Treated: [ ] Yes [x] No
MTM Job Number: Resource ID: Part ID:	230-FABRICAT SE121-001P PVVS PRIMAR	ION - WEIDNE	Quanti Quanti	Test Results: ty Inspected: ty Accepted: ity Rejected: Run Hours:	1 1 0 0.0		
Customer Inspection Plan: Test Step: Revision: Material Test Number:			MT	er Specification M Spec Number ptance Standard	ı: ASME SEC <sup>T</sup> r: N/A	ection Criteria: TION V ARTICLE 6 ARA 6.29.1	
Inspection Magnification Used: Light Source Used:		TION					
Pre-Weld Inspection  Base Material Certs Filler Material Certs PQR/WPS WPQ Joint Preparation Fit-up Pre-Weld Cleaning Equip Condition/Calibn		[x] Prope [x] Shie	Fil	Temp:	Rej         N/A           []         [x]           []         []           []         []           []         [x]           []         [x]           []         [x]           []         [x]	Post-Weld Inspection Welds Properly Completed: Weld Surfaces: Weld Dimensions: Weld Contours: Post-Weld Cleaning: Distortion of Part:	Acc         Rej         N/A           []         []         [x]           []         []         [x]           []         []         [x]           []         []         [x]           []         []         [x]
% of all access	sible surfaces	[ ] Joint Prep 2N	-		[ ] Back Goug	ge [ ] Cover Pass [	x] Other
Notes: Inspect 2nd intermediate-pa	ss welds on join	ing 1-3 to 2-5-4	100% each we	eld. No rejectab	le indications v	vere noted at the time of inspect	ion.
This is to certify that the piece shown.  Inspector:	es specified hav	·		e with the spec		Daylor D. Edwards	

NDT003 n:\mtmapps\mtndtlpi.qrp Page: 28 User ID: LONAKER Date: 04/15/04

Page: 70 Date: 04/15/04 User ID: DURHAM

**Quality Assurance Documentation for Part ID: SE121-001P - Item: 133** 

Workorder: 64880/1-0 Sub:40 Op:130

	D	rawing ID: SE121-001P Rev: 0	INSPECTION INS	STRUC	TIONS	]	RESULTS	INSPECTED BY			]
SHEET	ZONE	CHARACTERISTIC	GAGE/EQUIP	BY	SAMPL	SER#	DATA/REMARKS	INSP	VERFD	AUDIT	
*				QA			40 CFH SHIELDING /	791			A
		CWI / TEAM LEADER					20 CFH PURGE		ĺ		ļ
		VERIFY SHIELDING GAS							ļ		
		AND PURGE GAS COMPLIANCE									
(10)		PRIOR TO OPERATION START						02-21-0	 	 	1
(10)		AND THROUGH COMPLETION		0.4			.093 625 INCO HT #	791			┤.
*		CWI / TEAM LEADED		QA				/91	 	 	A
		CWI / TEAM LEADER VERIFY WELD FILLER MATERIAL COMP					CB7996		 	 	
		PRIOR TO OPERATION START							! 	ļ 	
(20)		AND THROUGH COMPLETION			j			02-21-0	! 		İ
*				QA			300 SERIES S.S. / S	791			$\mathbf{A}$
i i		CWI / TEAM LEADER			j j		.S. WOOL INSERT		ļ	į į	İ
j j		VERIFY PURGE DAM MATERIAL COMPL			j j				ĺ	į į	j
		PRIOR TO OPERATION START									
(30)		AND THROUGH COMPLETION						02-21-0			_
*				QA			683 / 709 ACCEPTABL	791			A
							E TO MTM WELDER Q				ļ
		CWI / TEAM LEADER					LIFICATION CHECK				
		VERIFY WELDER QUALIFICATIONS CO									
(40)		PRIOR TO OPERATION START AND THROUGH COMPLETION						02-23-0	<u> </u>	!	
(40)		AND THROUGH COMPLETION		QA			.093 FILLER 100-210	791			$\mathbf{A}$
, ,				QA			ALL PARAM. PER WP	191	ļ Ī	!	A
		CWI / TEAM LEADER					c ALL FARAIVI. FER WF		]	!	
		VERIFY PARAMETER COMPLIANCE					S 				
		PRIOR TO OPERATION START									
(50)		AND THROUGH COMPLETION			j j			02-21-0	İ	į į	



1458 E. 19th Street, Indianapolis, In 46218 TEL:(317)636-6433 FAX:(317)634-9420

# Nondestructive Test Certification for Visual Inspection

Quality Assurance Documentation for Part ID: SE121-001P - Item: 134

Date of Inspection:0	2/21/2004	Typ	e of Material:625 INCONEL	NDT#:8068			
Stage of Inspection: [ ] Incoming Inspection [x] In-Process Inspection [ ] After Repair [ ] Final Inspection	Manufacturin [x] Weldment [ ] Bar Stock [ ] Forging	[ ] Casti	ng [ ] Machined [ ] Rough r [x] Other	Test Being Run to:  [x] Router Instructions [] Drawing [] Test Plan [] Technique Card  [Heat Treated:  [] Yes [x] No			
MTM Job Number: Resource ID: Part ID:	230-FABRICAT SE121-001P PVVS PRIMAR	:40 -Op:130 ION - WEIDNEI Y FABRICATIOI	Quantity Rejected: 0				
Customer Inspection Plan: Test Step: Revision: Material Test Number:			Inspect Customer Specification: ASME SECTION MTM Spec Number: N/A Acceptance Standard: AWSD1.6 PAF				
Inspection Magnification Used: Light Source Used:		TION					
Pre-Weld Inspection  Base Material Certs Filler Material Certs PQR/WPS WPQ Joint Preparation Fit-up Pre-Weld Cleaning Equip Condition/Calibr	: [] [] : [] [] : [] [] : [] [] : [] []	[x] P [x] Prope [x] Shie	Process Inspection	Post-Weld Inspection     Acc     Rej     N/A       Welds Properly Completed:     [x]     []     []       Weld Surfaces:     [x]     []     []       Weld Dimensions:     [x]     []     []       Weld Contours:     [x]     []     []       Post-Weld Cleaning:     [x]     []     []       Distortion of Part:     []     []     [x]			
		<u>'</u>	Inspection Requirements:				
% of all access	sible surfaces	[ ] Joint Prep	s [ ] Root Pass [ ] Back Gouge FINAL COVERPASS WELDS	[x] Cover Pass [ ] Other			
Notes: Inspect final coverpass welc	ls on joining 1-3	to 2-5-4, 100%	each weld. No rejectable indications were noted	d at the time of inspection.			
shown.	es specified ha		ed in accordance with the specifications  Date: 02/21/2004	Daylor D. Edwards			

NDT003 n:\mtmapps\mtmdtlpi.qrp Page: 29 User ID: LONAKER Date: 04/15/04



Page: 71 Date: 04/15/04 User ID: DURHAM

Quality Assurance Documentation for Part ID: SE121-001P - Item: 135

Workorder: 64880/1-0 Sub:40 Op:140

	Drawing ID: SE121-001P Rev: 0		INSPECTION INS	TRUC	TIONS	I	INSPECTED BY				
SHEET	ZONE	CHARACTERISTIC	GAGE/EQUIP	BY	SAMPL	SER#	DATA/REMARKS	INSP	VERFD	AUDIT	
*	(g  ,248'	3		QA		4470	P #1 +0.015/+0.085,	522			A
Ì							P #2 +0.008/+0.067				ĺ
ĺ	ĺ				İ		, P #3 +0.022/+0.05				ĺ
ĺ	j j				j j		5, P #4 -0.018/+0.0	İ			İ
Ì	Profile T	Solerance (+.188/060")			İ		53				ĺ
(10)	(tack wel	lded vessel)						02-21-0			
*				QA		J-1165	LESS THAN 1.01	522			A
ĺ	Magnetic	e Permeability 1.01 Max.			j j						ĺ
(20)	Record ra	ange (high / low)						02-21-0			

Page: 72 Date: 04/15/04 User ID: DURHAM

Quality Assurance Documentation for Part ID: SE121-001P - Item: 136

Workorder: 64880/1-0 Sub:40 Op:150

	D	Prawing ID: SE121-001P Rev: 0	INSPECTION INS	STRUC	TIONS	]	RESULTS	INS	PECTED	) BY	]
SHEET	ZONE	CHARACTERISTIC	GAGE/EQUIP	BY	SAMPL	SER#	DATA/REMARKS	INSP	VERFD	AUDIT	]
*				QA			40 CFH SHIELDING /	791			A
	!!	CWI / TEAM LEADER					20 CFH PURGE		Ì		ļ
	!!!	VERIFY SHIELDING GAS								ļ	
	!!	AND PURGE GAS COMPLIANCE									
(10)	 	PRIOR TO OPERATION START						02-23-0	 	l i	
(10)		AND THROUGH COMPLETION		0.4			.093 625 INCO HT #	791			-
, T		CWI / TEAM LEADED		QA			.093 625 INCO H1 #   CB7996	/91	 	l i	A
	!!	CWI / TEAM LEADER VERIFY WELD FILLER MATERIAL COMP					CB /990 		 	l İ	
	!!!	PRIOR TO OPERATION START							! 	l İ	
(20)		AND THROUGH COMPLETION						02-23-0	! 	İ	i
*				QA			300 SERIES S.S. / S	791			$\mathbf{A}$
		CWI / TEAM LEADER			j j		.S. WOOL INSERT		ļ	ļ	İ
j j	j	VERIFY PURGE DAM MATERIAL COMPL			j j				ĺ	j	İ
		PRIOR TO OPERATION START									
(30)		AND THROUGH COMPLETION						02-23-0			
*				QA				791			A
							MTM WELDER QUALIF				
	!!	CWI / TEAM LEADER					ATION CHECK			ļ	
		VERIFY WELDER QUALIFICATIONS CO								ļ	
(40)	!!!	PRIOR TO OPERATION START AND THROUGH COMPLETION						02-23-0	 	l I	
(40)		AND THROUGH COMPLETION		QA			.093 FILLER 100-210	791			$\mathbf{A}$
,	 			QA			ALL PARAM. PER WP	/91 	ļ Ī	l İ	A
	 	CWI / TEAM LEADER					c ALL FARAIM. FER WF		]	] ]	
		VERIFY PARAMETER COMPLIANCE					S				
		PRIOR TO OPERATION START									
(50)	!!!	AND THROUGH COMPLETION						02-23-0	j	İ	İ



1458 E. 19th Street, Indianapolis, In 46218 TEL:(317)636-6433 FAX:(317)634-9420

# **Nondestructive Test** Certification for Visual Inspection Quality Assurance Documentation for Part ID: SE121-001P - Item: 137

Date of Inspection:02/	23/2004	Type of	Material:625	INCON	NEL	ND	T#:8071
[x] Incoming Inspection [ ] In-Process Inspection [	Manufacturing Proc [x] Weldment [ ] Bar Stock [ ] Forging	ess: [ ] Casting [ ] Plate [ ] Other	Surface Co [ ] Machi [ ] Rough [x] Other AS-WELD	ned 1		Test Being Run to:  [x] Router Instructions [x] Drawing [ ] Test Plan [ ] Technique Card	Heat Treated: [ ] Yes [x] No
MTM Job Number: 64 Resource ID: 23 Part ID: SE	80-FABRICATION - E121-001P /VS PRIMARY FAB	WEIDNER	Test Ro Quantity Inspec Quantity Accep Quantity Rejec Run Ho	ted: ted: ted:	1 1 0 0.0		
Customer Inspection Plan: Test Step: Revision: Material Test Number:			Customer Specif MTM Spec N Acceptance St	Number:	ASME SECT. N/A		
Inspection Magnification Used: 10 Light Source Used: AM		HLIGHT					
Pre-Weld Inspection  Base Material Certs: Filler Material Certs: PQR/WPS: WPQ: Joint Preparation: Fit-up: Pre-Weld Cleaning: Equip Condition/Calibr:	Acc         Rej         N/A           []         []         [x]           []         []         [x]           []         []         [x]           []         []         [x]           []         []         [x]           []         []         [x]           []         []         [x]	Prehee Proper Fill Shielding Welder Co	eess Inspection at/Interpass Temp: ler Material/Flux: g Gas/Back Purge: onforming to WPS:	[] [] [] [] [] [] [] [] [] [] [] [] [] [	Rej N/A	Post-Weld Inspection  Welds Properly Completed:     Weld Surfaces:     Weld Dimensions:     Weld Contours:     Post-Weld Cleaning:     Distortion of Part:	Acc         Rej         N/A           []         []         [x]           []         []         [x]           []         []         [x]           []         []         [x]           []         []         [x]
			Inspection Require	ments:			
100 % of all accessib	ole surfaces [ ] J	oint Preps	[] Root Pass	[x]	] Back Gouge	e [] Cover Pass [	] Other
Notes: Performed visual inspection to requirements.	the backgrinding o	f Seam 1-2 an	d Seam 3-4. Backg	round joi	nts acceptable	e to customer drawing / specific	cation
This is to certify that the pieces shown.  Inspector: 93	specified have bee	n inspected in	accordance with the	•		Carify desplay SCIII	

Page: 73 Date: 04/15/04 User ID: DURHAM

Quality Assurance Documentation for Part ID: SE121-001P - Item: 138

Workorder: 64880/1-0 Sub:40 Op:170

	D	rawing ID: SE121-001P Rev: 0	INSPECTION INS	STRUC	TIONS	]	RESULTS	INS	PECTED	) BY	]
SHEET	ZONE	CHARACTERISTIC	GAGE/EQUIP	BY	SAMPL	SER#	DATA/REMARKS	INSP	VERFD	AUDIT	]
*				QA			40 CFH SHIELDING /	791			A
	!!!	CWI / TEAM LEADER					20 CFH PURGE		Ì		ļ
		VERIFY SHIELDING GAS		ļ					ļ	ļ	
		AND PURGE GAS COMPLIANCE								 	
(10)		PRIOR TO OPERATION START						02.22.0			
(10)		AND THROUGH COMPLETION						02-23-0			┨.
*				QA			.093 625 INCO HT #	791	ļ	 	A
	!!!	CWI / TEAM LEADER					CB7996		ļ		
		VERIFY WELD FILLER MATERIAL COMP PRIOR TO OPERATION START							ļ	l i	
(20)		AND THROUGH COMPLETION		] ]	 			02-23-0	 	 	
*		THE THROUGH COMPLETION		QA			300 SERIES S.S. / S	791			$\mathbf{A}$
		CWI / TEAM LEADER		Į QA	 		S. WOOL INSERT		 	 	🔼
		VERIFY PURGE DAM MATERIAL COMPL					S. WOOL INSERT		! 	l İ	
		PRIOR TO OPERATION START							Ì	İ	
(30)		AND THROUGH COMPLETION			İ			02-23-0		İ	İ
*				QA			709 / ACCEPTABLE TO	791			A
j j					j j		MTM WELDER QUALI			İ	İ
j i		CWI / TEAM LEADER			İ		CATION CHECK			İ	İ
		VERIFY WELDER QUALIFICATIONS CO			]				ĺ	ĺ	ĺ
		PRIOR TO OPERATION START		ļ					ļ	ļ	
(40)		AND THROUGH COMPLETION						02-23-0			
*				QA			.093 FILLER 100-210	791			A
							ALL PARAM. PER WP			ļ	
		CWI / TEAM LEADER					S				
		VERIFY PARAMETER COMPLIANCE									
(50)		PRIOR TO OPERATION START						02.22.0			
(50)		AND THROUGH COMPLETION						02-23-0			_



1458 E. 19th Street, Indianapolis, In 46218 TEL:(317)636-6433 FAX:(317)634-9420

# **Nondestructive Test** Certification for Visual Inspection Quality Assurance Documentation for Part ID: SE121-001P - Item: 139

Date of Inspection:02/23	3/2004	Type of	Material:625	INCONE	EL.	ND	T#:8077
[x] Incoming Inspection [x] [ ] In-Process Inspection [ ]	Bar Stock [	ss: ] Casting ] Plate ] Other	Surface Co [ ] Machi [ ] Rough [x] Other AS-WELD	ned 1		Test Being Run to:  [x] Router Instructions [x] Drawing [] Test Plan [] Technique Card	Heat Treated: [ ] Yes [x] No
Part Inform MTM Job Number: 6488 Resource ID: 230- Part ID: SE12 Part Name: PVV3 Serial Number: Customer P.O.: S-04 Customer Unit/Plant:	30/1.0 -Sub:40 -Op: FABRICATION - W 21-001P S PRIMARY FABR	/EIDNER	Test R Quantity Inspec Quantity Accep Quantity Rejec Run Ho	ted: ted: ted:	1 1 0 0 0 0 0 0 0 0 0 0 0 0 0 0 0 0 0 0		
Customer Inspection Plan: Test Step: Revision: Material Test Number:			Customer Specil MTM Spec N Acceptance St	Number: N/	SME SEĈT. 'A		
Inspection Met Magnification Used: 10X Light Source Used: AMB		.IGHT					
Base Material Certs: Filler Material Certs: PQR/WPS: WPQ: Joint Preparation: Fit-up: Pre-Weld Cleaning:	Acc         Rej         N/A           []         []         [x]           []         []         [x]           []         []         [x]           []         []         [x]           []         []         [x]           []         []         [x]           []         []         [x]	Prehea Proper Fill Shielding Welder Co	eess Inspection at/Interpass Temp: ler Material/Flux: g Gas/Back Purge: informing to WPS:	Acc Re  []	[x]   [x]	Post-Weld Inspection  Welds Properly Completed:	Acc         Rej         N/A           [x]         []         []           [x]         []         []           [x]         []         []           [x]         []         [x]           []         []         [x]
		1	Inspection Require	ments:	'		
100 % of all accessible	surfaces [ ] Jo	int Preps	[] Root Pass	[ ]E	Back Gouge	[x] Cover Pass [	] Other
Notes: Performed visual inspection to the	ne cover pass weld	in Seam 1-2	and in Seam 3-4.	Welds both	acceptable	to customer drawing / specifica	tion requirements.
This is to certify that the pieces sp shown.  Inspector: 933		inspected in		e specificat		AWS OCT SANGER SCHOOL	<b>&gt;</b>



Page: 74 Date: 04/15/04 User ID: DURHAM

Quality Assurance Documentation for Part ID: SE121-001P - Item: 140

Workorder: 64880/1-0 Sub:40 Op:180

	Drawing ID: SE121-001P Rev: 0	INSPECTION INST	TRUC'	TIONS	]	RESULTS	INS	PECTED	BY	
SHEET	T ZONE CHARACTERISTIC	GAGE/EQUIP	BY	SAMPL	SER#	DATA/REMARKS	INSP	VERFD	AUDIT	
*	<b>(g</b>  ,288" <b>)</b>		QA		4470	P #1 -0.013/+0.060,	522			A
Ì						P #2 -0.040/+0.021		ĺ		ĺ
Ì						, P #3 -0.006/+0.04				ĺ
Ì						2, P #4 -0.16/+0.04		j		İ
Ì	Profile Tolerance (+.188/100")					8		j		İ
(10)	(tack welded vessel)						02-23-0			
*			QA		J-1165	LESS THAN 1.01	522			A
	Magnetic Permeability 1.01 Max.							İ		
(20)	Record range (high / low)						02-23-0			

Page: 75 Date: 04/15/04 User ID: DURHAM

Quality Assurance Documentation for Part ID: SE121-001P - Item: 141

Workorder: 64880/1-0 Sub:40 Op:190

	D	Prawing ID: SE121-001P Rev: 0	INSPECTION INS	TRUC	TIONS	I	RESULTS	INS	PECTED	BY	
SHEET	ZONE	CHARACTERISTIC	GAGE/EQUIP	BY	SAMPL	SER#	DATA/REMARKS	INSP	VERFD	AUDIT	
*				QA			40 CFH SHIELDING /	791			A
		CWI / TEAM LEADER					20 CFH PURGE		ļ		
		VERIFY SHIELDING GAS							ļ		
		AND PURGE GAS COMPLIANCE PRIOR TO OPERATION START							ļ i		
(10)		AND THROUGH COMPLETION		 				02-24-0	 	] 	
*		AND TIMOUGH COMILETION		QA			.093 625 INCO HT #	791			A
		CWI / TEAM LEADER		Q/1			CB7996		<u> </u>	] 	**
		VERIFY WELD FILLER MATERIAL COMP			i i				ļ		İ
İ		PRIOR TO OPERATION START		j	j j				j	j j	İ
(20)		AND THROUGH COMPLETION						02-24-0			
*				QA			300 SERIES S.S. / S	791	ļ		A
		CWI / TEAM LEADER		ļ			.S. WOOL INSERT				
		VERIFY PURGE DAM MATERIAL COMPL PRIOR TO OPERATION START							ļ		
(30)		AND THROUGH COMPLETION		<u> </u> 				02-24-0	ļ Ī	 	
*		THE THROUGH COM LETION		QA			683 / ACCEPTABLE TO				A
				Q/1			MTM WELDER QUALI			] 	**
		CWI / TEAM LEADER		ļ 			CATION CHECK		<u> </u> 	! 	
		VERIFY WELDER QUALIFICATIONS CO			j j				İ		İ
İ		PRIOR TO OPERATION START		İ				İ	į	j	İ
(40)		AND THROUGH COMPLETION						02-24-0			
*				QA			.093 FILLER 100-210	791			A
				ļ			ALL PARAM. PER WP				ļ
		CWI / TEAM LEADER					S				
		VERIFY PARAMETER COMPLIANCE									
(50)		PRIOR TO OPERATION START AND THROUGH COMPLETION		 				02-24-0	 	 	
(30)		AND THROUGH COMILECTION		l				02-24-0	L		]

64880 PI	PPL NCS	X PVVS INS	PECTION RE	CORD	······································	Inspect	on Drawing	Number:	S£121-001	P-1MTM	Rev: 0B
Inspectio	n type: Fo	ormed Panel	Interpass (	# )	After struct	ural welding		elding Port			
Part # / F	anel #: 5	€121-001P			d S/N(s):44			<u> </u>	Date of Ins		2/23/04
Point	Profile	Material	Magnetic		Inspector	Point	Profile	Materia!	Magnetic		Inspector
Number	Deviation	Thickness	-	Finish	initials	Number	Deviation		Permesbili		Initials
1	0.011	N/A	LESS THAN 1.01	N/A	The same of	44	1				T
2	0.023	N/A	LESS THAN 1.01	N/A	(W)	45					<del>†</del>
3	0.032	N/A	LESS THAN 1.01	N/A		46		<u> </u>	· · · ·		1
4	0.035	N/A	LE88 THAN 1.01	N/A	4	47					
5	0.033	N/A	LESS THAN 1.01	N/A		48					<del>† -</del>
6	0.030	N/A	LESS THAN 1.01	N/A		49					<u> </u>
7	0.025	N/A	LESS THAN 1.01	N/A		50					†
8	0.020	N/A	LESS THAN 1.01	N/A		51				-	<del>                                     </del>
9	0.013	N/A	LESS THAN 1.01	N/A		52				""	
10	0.009	N/A	LESS THAN 1.01	N/A		53					1 -
11	0.004	N/A	LESS THAN 1.01	N/A		54				_	<b>T</b>
12	0.000	N/A	LESS THAN 1.01	N/A		55					<del>'</del>
13	-0.002	N/A	LESS THAN 1.01	N/A		56			· · · · · · · · · · · · · · · · · · ·		
14	0.005	N/A	LESS THAN 1.01	N/A		57			-		1
15	0.024	N/A	LESS THAN 1.01	N/A		58					<del>                                     </del>
16	0.012		LESS THAN 1.01	N/A		59					
17	0.004		LESS THAN 1.01	N/A		60	-	-		•	<u> </u>
18	0.002	N/A	LESS THAN 1.01	N/A		61				****	
19	0.002	N/A	LESS THAN 1.01	N/A	}	62	` <del>`</del>				
20	0.008	N/A	LESS THAN 1.01	N/A		63	<u> </u>	<u> </u>			1
21	0.016	N/A	LESS THAN 1.01	N/A		64					1
22	0.027	N/A	LESS THAN 1.01	N/A		65					1
23	0.036	N/A	LESS THAN 1.01	N/A		66		· · ·	_		
24	0.045	N/A	LESS THAN 1.01	N/A	<u> </u>	67				-	1
25	0.055	N/A	LESS THAN 1.01	N/A		68					<u> </u>
26	0.062	N/A	LESS THAN 1.01	N/A		69					
27	0.064	N/A	LESS THAN 1.01	N/A		70					
28	0.066	N/A	LESS THAN 1.01	N/A		71			· -		
29	0.070	N/A	LESS THAN 1.01	N/A		72				- "	
30	0.079	N/A	LESS THAN 1.01	N/A		73	<u> </u>				1
31	0.033		LESS THAN 1.01	N/A		74	L. "				<u> </u>
32	0.044	N/A	LESS THAN 1.01	N/A		75				-	
33	0.050		LESS THAN 1.01	N/A		76					-
34	0.017	N/A	LESS THAN 1.01	N/A		77		1			
35	0.046	N/A	LESS THAN 1.01	N/A		78		_	<u>"=</u> -		_
36	0.017	N/A	LESS THAN 1.01	N/A		79			·		<del>                                     </del>
37	0.001	N/A	LESS THAN 1.01	N/A	(10)	80					1
38	0.011	N/A	LESS THAN 1.01	N/A		81					<b>-</b>
39						82			Ì		<del>                                     </del>
40						83	_		- "	<del></del>	<del>                                     </del>
41						84					<del>'</del>
42						85		,			<del></del>
43						86		T .		<del>-</del>	<del>                                     </del>

		•	PECTION RE	CORD		Inspection	on Drawing	Number:	SE121-001	P-1MTM	Rev: 0B
		ormed Panel		#)	After struct	ural welding	After w	elding Port	Final Ins	ection	
Part # / P		SE121-001P	PANEL #1	Gage/St	d SM(s):44	70 / J-1165			Date of Ins		2/23/04
Point	Profile	Material	Magnetic	Surface	Inapector	Point	Profile	Material	Magnetic	Surface	Inspector
Number	Deviation	Thickness	Permeability	Finish	initials	Number	Deviation	Thickness	Permeabilit	tFinish	Initials
1	0.021	N/A	LESS THAN 1,01	N/A		44	0.060	N/A	LESS THAN 1.01	N/A	
2	0.010	N/A	LESS THAN 1.01	N/A		45	0.058	N/A	LESS THAN 1.01	N/A	(4)
3	0.000	N/A	LESS THAN 1.01	N/A		46	0.052	N/A	LESS THAN 1.01	N/A	1
4	-0.007	N/A	LESS THAN 1.01	N/A		47	0.045	N/A	LESS THAN 1,01	N/A	1 7
5	-0.015	N/A	LESS THAN 1.01	N/A		48	0.038	N/A	LESS THAN 1.01	N/A	17
6	-0.023	N/A	LESS THAN 1.01	N/A		49	0.034	N/A	LESS THAN 1.01	N/A	1 (
7	-0.028	N/A	LESS THAN 1.01	N/A		50	0.027	N/A	LESS THAN 1.01	N/A	
8	-0.031	N/A	LESS THAN 1.01	N/A		51	0.022	N/A	LESS THAN 1.01	N/A	
9	-0.033	N/A	LESS THAN 1.01	N/A		52	0.019	N/A	LESS THAN 1.01	N/A	1
10	-0.034	N/A	LESS THAN 1.01	N/A		53	0.019	N/A	LESS THAN 1.01	N/A	
11	-0.033	N/A	LESS THAN 1.01	N/A		54	0.022	N/A	LESS THAN 1.01	N/A	
12	-0.029	N/A	LESS THAN 1.01	N/A		55	0.030	N/A	LESS THAN 1.01	N/A	
13	-0.020	N/A	LESS THAN 1.01	N/A		56	0.035	N/A	LESS THAN 1.01	N/A	
14	-0.005	N/A	LESS THAN 1.01	N/A		57	0.037	N/A	LESS THAN 1.01	N/A	
15	0.013	N/A	LESS THAN 1.01	N/A		58	0.036	N/A	LESS THAN 1.01	N/A	
16	0.026	N/A	LESS THAN 1.01	N/A		59	0.035	N/A	LESS THAN 1.01	N/A	
17	0.029	N/A	LESS THAN 1.01	N/A		60	0.039	N/A	LES\$ THAN 1.01	N/A	
18	0.023	N/A	LESS THAN 1.01	N/A	<u> </u>	61	0.069	N/A	LESS THAN 1.01	N/A	
19	0.014	N/A	LESS THAN 1.01	N/A	<u> </u>	62	0.084	N/A	LESS THAN 1.01	N/A	
20	800.0	N/A	LESS THAN 1.01	N/A		63	0.054	N/A	LESS THAN 1.01	N/A	
21	0.007	N/A	LESS THAN 1.01	N/A		64	0.000	N/A	LESS THAN 1.01	N/A	
22	0.008	N/A	LESS THAN 1.01	N/A		65	0.074	N/A	LESS THAN 1.01	N/A	
23	0.006	N/A	LESS THAN 1.01	N/A		66	0.092	N/A	LESS THAN 1.01	N/A	
24	0.003	N/A	LESS THAN 1.01	N/A		67	0.080	N/A	LESS THAN 1.01	N/A	
25	0.004	N/A	LESS THAN 1.01	N/A		68	-0.007	N/A	LESS THAN 1.01	N/A	
26	0.007	N/A	LESS THAN 1.01	N/A		69	0.095	N/A	LESS THAN 1,01	N/A	
27	0.007	N/A	LESS THAN 1.01	N/A		70	0.078	N/A	LESS THAN 1.01	N/A	<u> </u>
28	0.003	N/A	LESS THAN 1.01	N/A	<del>  </del>	71	0.083	N/A	LESS THAN 1.01	N/A	
29	-0.006	N/A	LESS THAN 1.01	N/A		72	0.116	N/A	LESS THAN 1.01	N/A	
30	-0.019	N/A	LESS THAN 1.01	N/A	ļ	73	0.042	N/A	LESS THAN 1.01	N/A	
31 32	-0.026	N/A	LESS THAN 1.01	N/A	<u> </u>	74	0.087	N/A	LESS THAN 1.01	N/A	
33	-0.023 -0.012	N/A	LESS THAN 1.01	N/A		75	0.076	N/A	LESS THAN 1.01	N/A	+
			LESS THAN 1.01	N/A	<del>  </del>	76	0.091		LESS THAN 1.01	N/A	
34	0.047	N/A	LESS THAN 1.01	N/A	<b></b> _	77	0.080	N/A	LESS THAN 1.01	N/A	
35	0.044	N/A	LESS THAN 1.01	N/A	<u> </u>	78	0.069	N/A	LESS THAN 1.01	N/A .	
36	0.042	N/A	LESS THAN 1.01	N/A	ļ. ļ	79	0.035	N/A	LESS THAN 1.01	N/A	
37	0.041	N/A	LESS THAN 1.01	N/A	<del>  </del>	80	0.048	N/A	LESS THAN 1.01	N/A	<del> </del>
38 39	0.046	N/A	LESS THAN 1.01	N/A	<del></del>	81	0.092	N/A	LESS THAN 1.01	N/A	
	0.056	N/A	LESS THAN 1.01	N/A	<del>                                     </del>	82	0.046	N/A	LESS THAN 1.01	· N/A	
40 41	0.063	N/A	LESS THAN 1.01	N/A		83	0.050	N/A	LESS THAN 1.01	N/A	<u> </u>
42	0.067	N/A	LESS THAN 1.01	N/A		84	0.049	N/A	LESS THAN 1,01	N/A	<b>_</b>
42	0.065	N/A	LESS THAN 1.01	N/A	( M77ar)	85 86	0.025	N/A	LESS THAN 1.01	N/A	(1724)
40	0.062	N/A	LESS THAN 1.01	N/A		86	0.072	N/A	LESS THAN 1.01	N/A	(a)

64880 PI	PL NCS	X PVVS INS	PECTION REC	ORD	·····	Inspection	on Drawing	Number:	SE121-001	P-1NTM	Rev: 0B
			interpass (	¥}	After struct	ural welding		elding Port			
Part#/P	Panel #: S	E121-001P	PANEL #1	Gage/St	d S/N(s):44	70 / J-1165			Date of Ins		02/23/04
Point	Profile	Material	Megnetic		Inspector		Profile	Material	Magnetic		Inspector
Number		Thickness	Permeability	Finish	Initials	Number	Deviation	Thickness	Permeabili		Initials
87	0.028	N/A	LESS THAN 1.01	NA	MTM	126					
88	0.013	N/A	LESS THAN 1.01	N/A		127					
89	0.053	N/A	LESS THAN 1.01	N/A	1	128					
90	0.027	N/A	LESS THAN 1.01	N/A		129					
91	0.009	N/A	LESS THAN 1.01	N/A	1	130		ļ.,			
92	0.006	N/A	LESS THAN 1.01	N/A		131			I		
93	0.034	N/A	LESS THAN 1.01	N/A	<b>*</b>	132					
94	0.053	N/A	LESS THAN 1.01	N/A		133					
95	0.053	N/A	LESS THAN 1.01	N/A	061	134					
96						135					
97						136					
98						137					
99						138				ì	
100		<u> </u>				139					
101		<u> </u>	<u>.</u>			140					
102		<u> </u>				141					
103					"	142					
104		1				143					
105		<u> </u>				144					
106						145					
107				<u> </u>		146					
108						147					
109						148					
110						149			·		
111	1 107	<u> </u>				150					
112		ļ <u></u>			<u> </u>	151					
113						152					
114						153					
115				<u> </u>		154					
116			L			155					
117						156					
118						157					
119		<u> </u>				158					
120						159				1	
121			<u> </u>			160					
122						161					
123		.	1			162					
124	ļ	1				163					
125						164					

64860 P	PL NO	X PVVS INS	PECTION RE	CORD		Inepection	on Drawing	Number:	S€121-001	P-1MTM	Rev: 0B
Inspectio	n type: F	ormed Panel	Interpass (	#)	After struct	ural welding		elding Port	Final ins		···
Part # / F	anel#: 3	SE121-001P	PANEL #3	Gege/8t	d S/N(s):44	70 / J-1165			Date of Ins		2/23/04
Point	Profile	Material	Magnetic			Point	Profile	Meterial	Magnetic	Surface	Inspector
Number	Deviation	1 Thickness	Permeability	Finish	Initials	Number	Deviation	Thickness	-		Initials
1	0.039	N/A	LE88 THAN 1.01	N/A		44	-0.030	N/A	LESS THAN 1.01	N/A	
2	0.029	N/A	LESS THAN 1.01	N/A		45	-0.027	N/A	LESS THAN 1.01	N/A	
3	0.024	N/A	LESS THAN 1.01	N/A		46	-0.020	N/A	<b>LESS THAN</b> 1.01	NA	
4	0.026	N/A	LESS THAN 1.01	N/A	III	47	-0.011	N/A	LESS THAN 1.01	NA	7
5	0.034	N/A	LESS THAN 1.01	N/A		48	-0.005	N/A	LESS THAN 1.01	N/A	
6	0.044	N/A	LESS THAN 1.01	NA		49	0.003	N/A	LESS THAN 1.01	N/A	
7	0.052	N/A	LESS THAN 1.01	N/A		50	0.019	N/A	LESS THAN 1.01	N/A	
8	0.061	N/A	LESS THAN 1.01	N/A	l l	51	0.078	N/A	LESS THAN 1.01	N/A	
9	0.065	N/A	LESS THAN 1.01	N/A		52	0.078	N/A	LESS THAN 1.01	N/A	1
10	0.069	N/A	LESS THAN 1.01	N/A		53	0.083	N/A	LESS THAN 1.01	N/A	
11	0.071	N/A	LESS THAN 1.01	N/A		54	0.043	N/A	LESS THAN 1.01	N/A	
12	0.069	N/A	LESS THAN 1.01	N/A		55	0.027	N/A	LESS THAN 1.01	N/A	
13	0.069	N/A	LESS THAN 1.01	N/A	ļ <u> </u>	56	0.085	N/A	LESS THAN 1.01	N/A	
14	0.070	N/A	LESS THAN 1.01	N/A	-	57	0.047	N/A	LESS THAN 1.01	N/A	
15	0.077	N/A	LESS THAN 1.01	N/A		58	0.076	N/A	LESS THAN 1.01	N/A	
16	0.082	N/A	LESS THAN 1.01	N/A	<del>                                     </del>	59	0.118	N/A	LESS THAN 1.01	N/A	
17	0.087	N/A	LESS THAN 1.01	N/A	<b></b>	60	0.096	N/A	LESS THAN 1.01	N/A	
18	0.042	N/A	LESS THAN 1.01	N/A		61	0.089	N/A	LESS THAN 1.01	N/A	
19	0.032	N/A	LESS THAN 1.01	N/A	<b></b>	62	0.094	N/A	LESS THAN 1.01	N/A	
20	0.020	N/A	LESS THAN 1.01	N/A	<del>                                     </del>	63	0.087	N/A	LESS THAN 1.01	N/A	<u> </u>
21	0.007	N/A	LESS THAN 1.01	N/A	<u> </u>	64	0.029	N/A	LESS THAN 1.01	N/A	
22	-0.006	N/A	LESS THAN 1.01	N/A	<del>                                      </del>	65	0.010	N/A	LESS THAN 1.01	N/A	<u> </u>
23	-0.013	N/A	LESS THAN 1.01	N/A	<del>                                     </del>	66	0.112	N/A	LESS THAN 1.01	N/A	<u> </u>
24	-0.017	N/A	LESS THAN 1.01	N/A	<del>                                     </del>	67	0.092	N/A	LESS THAN 1.01	N/A	<del>                                     </del>
25 26	-0.019	N/A	LESS THAN 1.01	N/A	<del>                                     </del>	68	0.060	N/A	LESS THAN 1.01	N/A	
27	-0.019	N/A	LESS THAN 1.01	N/A		69	0.101	N/A	LESS THAN 1.01	N/A	
28	-0.018 -0.016	N/A N/A	LESS THAN 1.01	N/A	<del>                                     </del>	70	0.082	N/A	LESS THAN 1.01	N/A	
29	-0.016	<del></del>	LESS THAN 1.01	N/A	<del>     </del>	71	0.063	N/A	LESS THAN 1.01	N/A	+
30	-0.016	N/A N/A	LESS THAN 1.01	N/A	<del>                                     </del>	72	0.003	N/A	LESS THAN 1.01	N/A	<del>                                     </del>
31	-0.016	N/A N/A	LESS THAN 1.01	N/A	<del>   </del>	73	0.113	N/A	LESS THAN 1.01	N/A	<del>                                     </del>
32	-0.015	N/A N/A	LESS THAN 1.01	N/A N/A	<del>                                     </del>	74	0.092	N/A	LESS THAN 1.01	N/A	<del>                                     </del>
33	-0.009		LESS THAN 1.01 LESS THAN 1.01	N/A N/A		75	0.033	N/A	LESS THAN 1.01	N/A	<del> </del>
34					<del>                                     </del>	76	0.028	N/A	LESS THAN 1.01	N/A	<del>  </del>
35	-0.010 -0.006	N/A	LESS THAN 1.01	N/A	<del> </del>	77	0.073	N/A	LESS THAN 1.01	N/A	<del>                                     </del>
36	-0.006	N/A N/Ä	LESS THAN 1.01	N/A	<del>                                     </del>	78	0.073	N/A	LESS THAN 1.01	N/A	<del>                                     </del>
37	-0.005	N/A	LESS THAN 1.01	N/A	<del>                                     </del>	79	0.060	N/A	LESS THAN 1.01	N/A	+
38	-0.006	N/A	LESS THAN 1.01	N/A N/A	<del>                                     </del>	80	-0.010	N/A	LESS THAN 1.01	N/A	<del>                                     </del>
39	-0.010	N/A	LESS THAN 1.01		<del>                                     </del>	81	0.024	N/A	LESS THAN 1.01	N/A	<del>                                     </del>
40	-0.018	N/A	LESS THAN 1.01 LESS THAN 1.01	N/A N/A	<del> </del>	82	-0.004	N/A	LESS THAN 1.01	N/A	<del>                                     </del>
41	-0.018	N/A		N/A N/A	-	83	0.027	N/A	LESS THAN 1.01	N/A	<del>   </del>
42	-0.024	N/A	LESS THAN 1.01 LESS THAN 1.01	N/A		84 85	0.072	N/A	LESS THAN 1.01	N/A	+ —
43	-0.028	N/A	LESS THAN 1.01	N/A N/A	( M24)	1	0.060	N/A	LESS THAN 1.01	N/A	<del>  (\$;\)</del>
73	-0.020	<u> </u>	LEGO IMAN 1.01	1 IN/A		86	0.014	N/A	LESS THAN 1.01	N/A	(d)

64880 PI	PPL NC8X	PVV\$ INS	PECTION REC	ORD		Inepection	on Drawing	Number:	8E121-001	P-1MTM	tev: OB
Inspectio	n type: Fo	med Panel	Interpess (i	¥)	After struct	ural welding	After w	elding Port	Final Ins	pection	
Part#/F	anel#: S	E121-001P	PANEL #3	Gage/St	d S/N(s):44	70 / J-1165			Date of ins		/23/04
Point	Profile	Material	Magnetic	Surface	Inspector	Point	Profile	Material	Magnetic	Surface	Inspector
Number	Devistion	Thickness	<b>Permeability</b>	Finish	Initials	Number	Deviation	Thickness	Permeabili	tFinish	Initials
87	0.037	N/A	LESS THAN 1.01	N/A		126					
88	0.046	N/A	LESS THAN 1.01	N/A		127					
89	0.010	N/A	LESS THAN 1.01	NA	4	128	<u> </u>				
90	0.051	N/A	LESS THAN 1.01	N/A		129	,				
91	0.048	N/A	LESS THAN 1.01	N/A		130		_			
92	0.026	N/A	LESS THAN 1.01	N/A		131					
93	0.037	N/A	LESS THAN 1,01	N/A		132					
94	0.047	N/A	LESS THAN 1.01	N/A		133			<u></u>		
95	0.025	N/A	LESS THAN 1,01			134					
96	0.020	N/A	LESS THAN 1.01		(m)	135					
97	0.020	N/A	LESS THAN 1.01	N/A		136					<u>.</u>
98						137					
99						138					
100		<u> </u>	<u> </u>			139					
101						140					1
102		<u></u>				141					
103						142					
104						143		1			
105						144					<u> </u>
106						145					
107						146					
108		<u> </u>				147					
109						148					
110			<u> </u>			149					
111						150					
112						151					
113						152					
114						153					
115						154					
116						155				<u> </u>	
117				}		156					
118						157					
119						158					
120						159					
121_						160					
122						161					
123						162					
124						163					<u> </u>
125						164					

64880 PI	PPL NCSX	PVVS INSI	PECTION REC	CORD			Inspection	on Drawing	Number:	SE121-001	P-1MTM	Rev: 0B
		rmed Panel	Interpass (	#)	After s	truc	tural welding	After w	elding Port	Final Ins	pection	
Part # / F	Panel #: S	E121-001P	PANEL #2	Gage/St	d S/N(s	<del>s):44</del>	70 / J-1165			Date of Ins	pection: 0	2/23/04
Point	Profile	Material	Magnetic	Surface	Inspec	tor	Point	Profile	Material	Magnetic	Surface	Inspector
Number	Deviation	Thickness	Permeability	Finish	Initials		Number	Deviation	Thickness	Permeabili	tFinish	Initials
1	-0.003	N/A	LESS THAN 1.01	N/A		$\overline{\mathcal{L}}$	44	0.029	N/A	LESS THAN 1.01	N/A	
2	-0.001	N/A	LESS THAN 1.01	N/A	10		45	0.026	N/A	LESS THAN 1.01	N/A	<del>( ****)</del>
3	0.004	N/A	LESS THAN 1.01	N/A			46	0.017	N/A	LESS THAN 1.01	N/A	
4	0.011	N/A	LESS THAN 1.01	N/A	7		47	0.058	N/A	LESS THAN 1.01	N/A	7
5	0.019	N/A	LESS THAN 1.01	N/A			48	0.047	N/A	LESS THAN 1.01	N/A	
6	0.027	N/A	LESS THAN 1.01	N/A			49	0.119	N/A	LESS THAN 1.01	N/A	
7	0.032	N/A	LESS THAN 1.01	N/A			50	0.086	N/A	LESS THAN 1.01	N/A	
8	0.037	N/A	LESS THAN 1.01	N/A			51	0.113	N/A	LESS THAN 1.01	N/A	
9	0.042	N/A	LESS THAN 1.01	N/A			52	0.086	N/A	LESS THAN 1.01	N/A	
10	0.047	N/A	LESS THAN 1.01	N/A			53	0.085	N/A	LESS THAN 1.01	N/A	
11	0.045	N/A	LESS THAN 1.01	N/A			54	0.077	N/A	LESS THAN 1.01	N/A	•
12	0.037	N/A	LESS THAN 1.01	N/A			55	0.051	N/A	LESS THAN 1.01	N/A	(27)
13	0.030	N/A	LESS THAN 1.01	N/A	\		56	0.062	N/A	LESS THAN 1.01	N/A	8
14	0.026	N/A	LESS THAN 1.01	N/A			57					
15	0.017	N/A	LESS THAN 1.01	N/A			58					
16	0.010	N/A	LESS THAN 1.01	N/A			59				•	
17	0.005	N/A	LESS THAN 1.01	N/A		<u> </u>	60					
18	0.002	N/A	LESS THAN 1.01	N/A			61					
19	0.000	N/A	LESS THAN 1.01	N/A			62					
20	0.000	N/A	LESS THAN 1.01	N/A			63					
21	0.003	N/A	LESS THAN 1.01	N/A			64					
22	0.006	N/A	LESS THAN 1.01	N/A			65					
23	0.013	N/A	LESS THAN 1.01	N/A			66					
24	0.022	N/A	LESS THAN 1.01	N/A			67					
25	0.037	N/A	LESS THAN 1.01	N/A			68					
26	0.036	N/A	LESS THAN 1.01	N/A			69					
27	0.038	N/A	LESS THAN 1.01	N/A			70					
28	0.043	N/A	LESS THAN 1.01				71					
29	0.034	N/A	LESS THAN 1.01	N/A			72					
30	0.024	N/A	LESS THAN 1.01	N/A			73					
31	0.027	N/A	LESS THAN 1.01	N/A			74					
32	0.033	N/A	LESS THAN 1.01				75					
33	0.058	N/A	LESS THAN 1.01				76			_		
34	0.081	N/A	LESS THAN 1.01	N/A			77					
35	0.082	N/A	LESS THAN 1.01				78					
36	0.077	N/A	LESS THAN 1.01	N/A		<u> </u>	79					
37	0.072	N/A	LESS THAN 1.01		<u> </u>		80					
38	0.064	N/A	LESS THAN 1.01				81					
39	0.052	N/A	LESS THAN 1.01		$\perp I$		82					
40	0.044	N/A	LESS THAN 1.01		7		83					
41	0.038	N/A	LESS THAN 1.01				84					
42	0.035	N/A	LESS THAN 1.01			7	85					
43	0.031	N/A	LESS THAN 1.01	N/A			86					

54880 PF	PPL NC8)	( PVVS INS	PECTION REC	CORD		Inspection	on Drawing	Number:	SE121-001	P-1MTM I	Rev: 0B
Inspectio	n type: Fo	rmed Panel	Interpass (	#)	After struct	ural welding	After w	elding Port	Final Ins	pection	
Part # / P	anel #: S	E121-001P			d S/N(s):44	70 /J-1165			Date of Ins		2/23/04
Point	Profile	Material	Magnetic		Inspector	Point	Profile	Material	Magnetic		Inspector
Number	Deviation		Permeability	Finish	Initi <b>al</b> s	Number	Deviation		Permeabili		Initials
1	0.056	N/A	LESS THAN 1.01	N/A		44	0.046	N/A	LESS THAN 1.01	N/A	(AD)
2	0.042	N/A	LESS THAN 1.01	N/A	(B)	45	0.066	N/A	LESS THAN 1.01	N/A	
3	0.049	N/A	LESS THAN 1.01	N/A		46	0.138	N/A	LESS THAN 1.01	N/A	
4	0.060	N/A	LESS THAN 1.01	N/A		47	0.111	N/A	LESS THAN 1.01	N/A	
5	0.060	N/A	LESS THAN 1.01	N/A		48	0.052	N/A	LESS THAN 1.01	N/A	
6	0.049	N/A	LESS THAN 1.01	N/A		49	-0.012	N/A	LESS THAN 1.01	N/A	
7	0.036	N/A	LESS THAN 1.01	N/A		50	-0.033	N/A	LESS THAN 1.01	N/A	<b>!</b>
8	0.020	N/A	LESS THAN 1.01	N/A		51	0.059	N/A	LESS THAN 1.01	N/A	
9	0.012	N/A	LESS THAN 1.01	N/A		52	0.117	N/A	LESS THAN 1.01	N/A	
10	0.002	N/A	LESS THAN 1.01	N/A		53	0.139	N/A	LESS THAN 1.01	N/A	
11	0.002	N/A	LESS THAN 1.01	N/A		54	0.090	N/A	LESS THAN 1.01	N/A	
12	-0.008	N/A	LESS THAN 1.01	N/A		55	0.071	N/A	LESS THAN 1.01	N/A	
13	-0.013	N/A	LESS THAN 1.01	N/A		56	-0.012	N/A	LESS THAN 1.01	N/A	
14	-0.013	N/A	LESS THAN 1.01	N/A		57	0.079	N/A	LESS THAN 1.01	N/A	
15	-0.009	N/A	LESS THAN 1.01	N/A		58	0.125	N/A	LESS THAN 1.01	N/A	
16	-0.005	N/A	LESS THAN 1.01	N/A		59	0.151	N/A	LESS THAN 1.01	N/A	
17	0.002	N/A	LESS THAN 1.01	N/A		60	0.120	N/A	LESS THAN 1.01	N/A	1
18	0.013	N/A	LESS THAN 1.01	N/A	1	61	0.115	N/A	LESS THAN 1.01	N/A	
19	0.023	N/A	LESS THAN 1.01	N/A		62	0.085	N/A	LESS THAN 1.01	N/A	(274)
20	0.032	N/A	LESS THAN 1.01	N/A		63					
21	0.043	N/A	LESS THAN 1.01	N/A		64					
22	0.014	N/A	LESS THAN 1.01	N/A		65			· · ·		
23	0.008	N/A	LESS THAN 1.01	N/A		66					
24	0.000	N/A	LESS THAN 1.01	N/A	1	67					
25	-0.003	N/A	LESS THAN 1.01	N/A		68					
26	-0.007	N/A	LESS THAN 1.01	N/A		69			Î		
27	-0.013	N/A	LESS THAN 1.01	N/A	1 1	70		1			
28	-0.013	N/A	LESS THAN 1.01	N/A		71		1			
29	-0.009	N/A	LESS THAN 1.01	N/A		72					
30	-0.009	N/A	LESS THAN 1.01	N/A		73					1
31	-0.006	N/A	LESS THAN 1.01	N/A		74		1	ŀ		
32	0.000	N/A	LESS THAN 1.01	N/A		75		Ī			
33	0.007	N/A	LESS THAN 1.01			76				1	
34	0.016	N/A	LESS THAN 1.01			77		1	†		
35	0.026	N/A	LESS THAN 1.01	N/A		78			1	İ	
36	0.114	N/A	LESS THAN 1.01	+		79		†	† · · · · · ·		1
37	0.098	N/A	LESS THAN 1.01	<del></del>		80	1			1	
38	0.110	N/A	LESS THAN 1.01	+		81	1		1	1	
39	0.103	N/A	LESS THAN 1.01	-		82			1	·	
40	0.048	N/A	LESS THAN 1.01		111	83	1			†	
41	0.016	N/A	LESS THAN 1.01		4	84	Ī	1	<b>†</b>		
42	0.105	N/A	LESS THAN 1.01			85	1		1		
43	0.062	N/A	LESS THAN 1.01		(Acres)	86	1			<u> </u>	1



Page: 76 Date: 04/15/04 User ID: DURHAM

Quality Assurance Documentation for Part ID: SE121-001P - Item: 147

Workorder: 64880/1-0 Sub:40 Op:200

	D	rawing ID: SE121-001P Rev: 0	INSPECTION INS	TRUC	TIONS	I	RESULTS	INS	PECTED	BY	
SHEET	ZONE	CHARACTERISTIC	GAGE/EQUIP	BY	SAMPL	SER#	DATA/REMARKS	INSP	VERFD	AUDIT	
*		(g  ,308")		QA		4470	-0.034 / +0.151	522			A
Ì	ĺ	Profile Tolerance (+.188/120")							ĺ	1	ĺ
(10)	Ì	(tack welded vessel)						02-24-0	ĺ	1	ĺ
*				QA		J-1165	LESS THAN 1.01	522			A
Ì	İ	Magnetic Permeability 1.01 Max.		j					ĺ	İ	İ
(20)		Record range (high / low)						02-24-0			

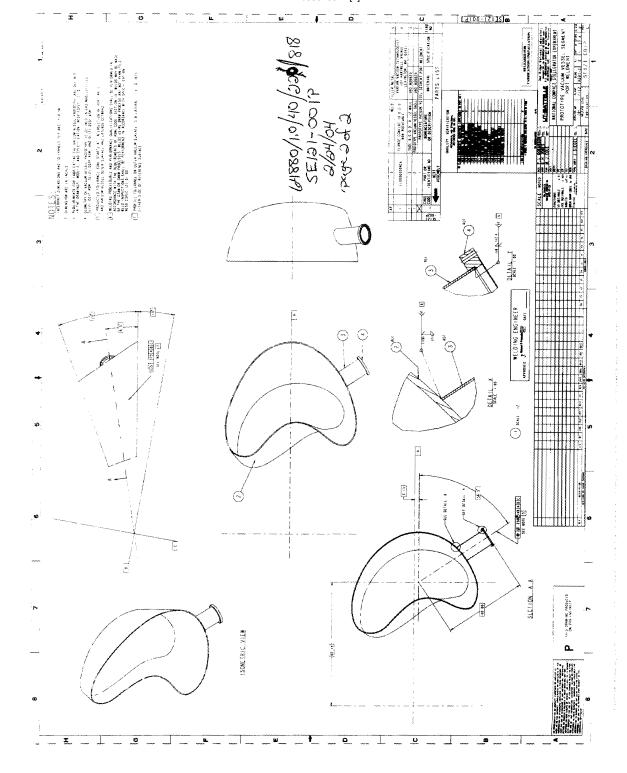


.

MQS Inspection, Inc. 5307 West 86th Street Indianopolls, IN 46268 Phone: 317-872-8196

MGS W.D.# 371-F0004 RADIOGRAPHIC REPORT: Roge	
MQS W.O.# > // FOOT RADIOGRAPHIC REPORT: Rage	of <u>~</u>
DATE: 2/24 /04	
DATE: 2/04/04 Customer: Machine	
- 1458 E. 19th St.	
Indpls, IN.	
Customer's P.O. No.:	
Job Location: <u>Same</u>	
Item Description: 58 5E 121-001P	

Weld No.  Weld 1-2  Weld 3-4	7-1 2-3 2-3	ACC.	REJ.		ODE	REMARKS	I. II ALL MELLILL
	1-2 2-3	1					Inspection Specification: ASME VIII
Wel 2 3-4	2-3	$oldsymbol{oldsymbol{oldsymbol{eta}}}$	T -		7		Acceptance Standard: HSME VIII DIKI, DWS
wel 2 3-4					7		RT Procedure No.:
Wel 2 3-4		$\boldsymbol{\mathcal{L}}$					RT Technique Used Below:
Wela 3-4							- Source
	<b>ò</b> -ĭ	<del>//</del>	$\vdash$	-			
	1-9	<u> </u>	-	$\vdash$			
			$\vdash$	-+			
				-	-		
							R S III 2 NX-source
	$\vdash$				$\neg \top$		
							PENE.
							FILM [] source
							SOURCE SOURCE
	L						
				_			
	<u> </u>						SOURCE PENE.
	_		-	-			SOURCE POSITIONED PENE
		_	-	-			IN CENTER OF PIPE
	$\vdash$		$\vdash$	$\vdash$			MATERIAL: 625 Inconei
			-	-			PIPE SIZE: NA WALL THICKNESS: .375"
	<b></b> -		$\vdash$	+			WELD PROCESS: SMAWGTAWGMAW
							SOURCE: ISOTOPE: TZZ/19 CURIES: (00 KVP/MA: A
							PHYSICAL SIZE: 1/5/"
							EXPOSURE TIME: SFD: 18"
							FILM/OBJECT INCHES:
							GEOMETRIC UNSHARPNESS:
							PENETRAMETER: TYPE SIZE: ASTM 18
	<u> </u>	ļ	L	$\sqcup \bot$			MATERIAL: 55 PLACEMENT: 55
		<b> </b>		┝┷			SHIMS: MATERIAL:THICHNESS:
	<u> </u>	<u> </u>		$\vdash \vdash$			MARKERINO BELT: Pb = 5
		<u>.                                    </u>	-	┝	-+		FILM: BRAND: Kodak TYPE: AA
	<del>                                     </del>	├	├	$\vdash$			SITE: 4.5" × 17" LOAD: Single  EMILISON(S) & N/A
	-	├	-	<del>                                     </del>	-+-		EMULSION(S)#: N/A  SCREENS: FRONT: 4009" BACK! 4009" BACKING: 4009"
			$\vdash$	├─┤	-+-		
	├	<del> </del>	$\vdash$	┝─┼	_		VIEWING: SINGLE: DOUBLE: DENSITY (PEN.)
		<del> </del>	+	<del>                                     </del>			DENSITY (WELD) MIN/MAX: 2.0 - 4.0
	$\vdash$		-		一十	****	DEIWIT (WELD) MIN/MOVA:
		·		ODE			D1 + 1 2016
- Porcelly		9	_		clusions	TI - Tungster	clusion 1. Kolet Weaver 2694/371 #
- Crack - Incomplete Fut		1	BT — 1	<b>Burn</b> Th	rough rough	CV - Root Co CX - Root Co	ovity RADIOGRAPHER



Page: 77 Date: 04/15/04 **User ID: DURHAM** 

Quality Assurance Documentation for Part ID: SE121-001P - Item: 150

Workorder: 64880/1-0 Sub:40 Op:230

	D	Prawing ID: SE121-001P Rev: 0	INSPECTION INS	STRUC	TIONS	I	RESULTS	INS	PECTED	) BY	]
SHEET	ZONE	CHARACTERISTIC	GAGE/EQUIP	BY	SAMPL	SER#	DATA/REMARKS	INSP	VERFD	AUDIT	
*				QA			SHIELDING @ 40 CFH	791			A
		CWI / TEAM LEADER					/ PURGE @ 20 CFH		ĺ	ĺ	
	!	VERIFY SHIELDING GAS		ļ					ļ	ļ	
		AND PURGE GAS COMPLIANCE								ļ	
(10)	!	PRIOR TO OPERATION START						02.01.0	ļ i	l i	
(10)		AND THROUGH COMPLETION		0.4			0.62 D.IGO 625 HEAT	03-01-0			┨.
*		CNII (TEANALEADED		QA			.062 INCO 625 HEAT	791		<u> </u>	A
		CWI / TEAM LEADER VERIFY WELD FILLER MATERIAL COMP					# AV8128		<u> </u> 	l İ	
	!	PRIOR TO OPERATION START								ŀ	1
(20)	!	AND THROUGH COMPLETION						03-01-0		İ	
*				QA			625 INCO	791			$\mathbf{A}$
	İ	CWI / TEAM LEADER			j j				İ	İ	İ
	]	VERIFY PURGE DAM MATERIAL COMPL		j					į	ĺ	
	! !	PRIOR TO OPERATION START							ļ	ļ	
(30)		AND THROUGH COMPLETION						03-01-0			1
*	ļ .			QA			683 ACCEPTED TO MT	!	ļ	ļ	A
	ļ ļ						M WELDER QUALIFICA	ļ	ļ	ļ	
		CWI / TEAM LEADER					ION CHECK		ļ	ļ	
		VERIFY WELDER QUALIFICATIONS CO								ļ	
(40)		PRIOR TO OPERATION START AND THROUGH COMPLETION						03-01-0	 	ŀ	
(40)		AND THROUGH COMPLETION		0.4			75-175 AMPS ALL PAR	791			┤,
		  CWL/TEAM LEADER		QA			AM. TO WPS	/91 	ļ	ļ	A
	!	VERIFY PARAMETER COMPLIANCE					AM. TO WES		]	İ	1
	!	PRIOR TO OPERATION START								! 	
(50)		AND THROUGH COMPLETION						03-01-0	İ	İ	İ



Page: 78 Date: 04/15/04 User ID: DURHAM

Quality Assurance Documentation for Part ID: SE121-001P - Item: 151

Workorder: 64880/1-0 Sub:40 Op:240

	D	rawing ID: SE121-001P Rev: 0	INSPECTION INS	TRUC	TIONS	I	RESULTS	INS	PECTED	BY	
SHEET	ZONE	CHARACTERISTIC	GAGE/EQUIP	BY	SAMPL	SER#	DATA/REMARKS	INSP	VERFD	AUDIT	
*		(g  ,328")		QA		4470	+0.050 / +0.100	522			A
		Profile Tolerance (+.188/140")							ĺ		ĺ
		(within approximately 6" of port attachment p									
(10)		t)						03-01-0			
*				QA		J-1165	LESS THAN 1.01	522			A
İ	İ	Magnetic Permeability 1.01 Max.							į		ĺ
(20)		Record range (high / low)						03-01-0			

Page: 79 Date: 04/15/04 User ID: DURHAM

Quality Assurance Documentation for Part ID: SE121-001P - Item: 152

Workorder: 64880/1-0 Sub:40 Op:250

	D	Prawing ID: SE121-001P Rev: 0	INSPECTION INS	STRUC	TIONS	J	RESULTS	INS	PECTED	BY	
SHEET	ZONE	CHARACTERISTIC	GAGE/EQUIP	BY	SAMPL	SER#	DATA/REMARKS	INSP	VERFD	AUDIT	]
*				QA			SHIELDING @ 40 CFH	791			A
							PURGE @ 20 CFH				
	! !	CWI / TEAM LEADER					ARGON				
	!!!	VERIFY SHIELDING GAS									
	!	AND PURGE GAS COMPLIANCE									
(10)		PRIOR TO OPERATION START AND THROUGH COMPLETION						03-02-0			
*		AND THROUGH COMPLETION		QA			.062 INCO 625 HEAT	791			$\mathbf{A}$
	l I	CWI / TEAM LEADER		QA 			LOT AV8128	791			1
	! !	VERIFY WELD FILLER MATERIAL COMP					LOTAVOIZO				
	!!!	PRIOR TO OPERATION START			j j						
(20)		AND THROUGH COMPLETION			j j			03-02-0			İ
*				QA			625 INCO / 300 SERI	791			A
		CWI / TEAM LEADER					ES S.S.				
	! !	VERIFY PURGE DAM MATERIAL COMPL									
(20)		PRIOR TO OPERATION START						02.02.0			
(30)		AND THROUGH COMPLETION		0.1			602 / 500 A GGEDTED	03-03-0			┦.
*				QA			683 / 709 ACCEPTED	791			A
		CWI / TEAM LEADED					TO MTM WELDER QU				
	!	CWI / TEAM LEADER VERIFY WELDER QUALIFICATIONS CO					IFICATION CHECKS				
	! !	PRIOR TO OPERATION START									
(40)	!	AND THROUGH COMPLETION			j j			03-02-0			
*				QA			.062 DIAM FILLER 7	791			$\mathbf{A}$
					j j		5-175 AMPS / ALL				İ
		CWI / TEAM LEADER			j j		PARAMETERS PER WP				
	!!!	VERIFY PARAMETER COMPLIANCE			į į						
	!	PRIOR TO OPERATION START									
(50)		AND THROUGH COMPLETION						03-02-0			



1458 E. 19th Street, Indianapolis, In 46218 TEL:(317)636-6433 FAX:(317)634-9420

# **Nondestructive Test** Certification for Visual Inspection Quality Assurance Documentation for Part ID: SE121-001P - Item: 153

Date of Inspection:03	3/03/2004		Type of	Material:625	INCC	DNEL	-	ND	T#:8′	165	
Stage of Inspection: [ ] Incoming Inspection [x] In-Process Inspection [ ] After Repair [ ] Final Inspection	Manufacturin [x] Weldment [ ] Bar Stock [ ] Forging	[	s: ] Casting ] Plate ] Other	Surface Co [ ] Machi [ ] Rough [x] Other ROOT PA	ned 1		ED.	Test Being Run to:  [x] Router Instructions [x] Drawing [] Test Plan [] Technique Card	Heat Treated: [ ] Yes [x] No		
MTM Job Number: Resource ID: Part ID:	230-FABRICAT SE121-001P PVVS PRIMAR N/A S-04344-F	ION - W	'EIDNER	Test R Quantity Inspec Quantity Accep Quantity Rejec Run Ho	ted: ted: ted:	1 1 0					
Customer Inspection Plan: Test Step: Revision: Material Test Number:	N/A N/A		Customer Specil MTM Spec N Acceptance St	lumbe	r:	1E SECT	ection Criteria: ION V, ARTICLE 6 6.29.1.				
Inspection Magnification Used: Light Source Used:			ΙΤ								
Pre-Weld Inspection  Base Material Certs Filler Material Certs PQR/WPS WPQ Joint Preparation Fit-up Pre-Weld Cleaning Equip Condition/Calibr		N/A   [x]	Prehea Proper Fill Shielding Welder Co	ess Inspection at/Interpass Temp: ler Material/Flux: g Gas/Back Purge: onforming to WPS:	Acc [] [] [] [x] [] [x] [] [x] []	Rej [] [] [] [] [] [] [] [] [] [] []	N/A   [x]	Post-Weld Inspection  Welds Properly Completed:     Weld Surfaces:     Weld Dimensions:     Weld Contours:     Post-Weld Cleaning:     Distortion of Part:	Acc [] [] [] [] [] []	Rej [] [] [] [] []	N/A   [x]   [x]   [x]   [x]   [x]   [x]   [x]   [x]
			1	Inspection Require	ments:	1	<u>'</u>				
100 % of all access	sible surfaces	[ ] Joi	int Preps	[x] Root Pass		[ ] Bad	ck Gouge	e [] Cover Pass [	] Other	ŗ	
Notes: Visual inspection performed requirements.	on root pass b	etween I	ind number	s 2 (shell) and 3 (tul	pe). W	/elds ac	cceptable	e per customer drawing and spe	ecificatio	ın	
This is to certify that the piec shown.  Inspector:	es specified ha		inspected in	accordance with th			าร	AWS OC 1 David I Josephy SCITI	m		



Page: 80 Date: 04/15/04

Date: 04/15/04 User ID: DURHAM

Quality Assurance Documentation for Part ID: SE121-001P - Item: 154

Workorder: 64880/1-0 Sub:40 Op:260

	D	rawing ID: SE121-001P Rev: 0	INSPECTION INS	TRUC	TIONS	I	RESULTS	INS	PECTED	BY	]
SHEET	ZONE	CHARACTERISTIC	GAGE/EQUIP	BY	SAMPL	SER#	DATA/REMARKS	INSP	VERFD	AUDIT	
*		(g  ,348")		QA		4470	+0.027 / +0.100	522			A
		Profile Tolerance (+.188/160")							ĺ		
		(within approximately 6" of port attachment p									
(10)		t)						03-02-0			
*				QA		J-1165	LESS THAN 1.01	522			$\mathbf{A}$
İ		Magnetic Permeability 1.01 Max.							İ		
(20)		Record range (high / low)						03-02-0			

Page: 81 Date: 04/15/04 User ID: DURHAM

**Quality Assurance Documentation for Part ID: SE121-001P - Item: 155** 

Workorder: 64880/1-0 Sub:40 Op:265

	D	rawing ID: SE121-001P Rev: 0	INSPECTION INS	STRUC	CTIONS	]	RESULTS	INS	PECTED	BY	
SHEET	ZONE	CHARACTERISTIC	GAGE/EQUIP	BY	SAMPL	SER#	DATA/REMARKS	INSP	VERFD	AUDIT	]
*				QA			SHIELDING @ 40 CFH	791			A
							PURGE @ 20 CFH				
ļ	!	CWI / TEAM LEADER					ARGON		ļ	ļ	
	!	VERIFY SHIELDING GAS							ļ		
		AND PURGE GAS COMPLIANCE									
(10)	<u> </u>	PRIOR TO OPERATION START AND THROUGH COMPLETION						03-03-0	<u> </u>	 	
*		AND THROUGH COMPLETION		QA			.062 INCO 625 HEAT	791			$\mathbf{A}$
}	l I	CWI / TEAM LEADER		QA 			LOT AV8128	191	ļ	 	1
	!	VERIFY WELD FILLER MATERIAL COMP					LOT A V 012 0		<u> </u> 	! 	
Ì	!	PRIOR TO OPERATION START							ļ		
(20)	j	AND THROUGH COMPLETION			j j			03-03-0		İ	İ
*				QA			625 INCO / 300 SERI	791			A
Ì		CWI / TEAM LEADER					ES S.S.		ĺ		ĺ
ļ	!	VERIFY PURGE DAM MATERIAL COMPL									
(20)	!!!	PRIOR TO OPERATION START						02.02.0		 	
(30)		AND THROUGH COMPLETION					400 / <b>5</b> 00 / <b>6</b> 00 PP	03-03-0			┥.
*				QA			683 / 709 ACCEPTED	791		 	A
ļ		COM (TEAN) EADED					TO MTM WELDER QU		ļ	l I	
ļ	!	CWI / TEAM LEADER VERIFY WELDER QUALIFICATIONS CO					IFICATION CHECKS		ļ i	 	
ŀ		PRIOR TO OPERATION START							 	 	
(40)	!!!	AND THROUGH COMPLETION						03-03-0		 	
*				QA			.062 DIAM FILLER 7	791			$\mathbf{A}$
Ì							5-175 AMPS / ALL			İ	
Ì		CWI / TEAM LEADER					PARAMETERS PER WP		İ	j	
Ì	İ	VERIFY PARAMETER COMPLIANCE							j	İ	İ
	! !	PRIOR TO OPERATION START									
(50)		AND THROUGH COMPLETION						03-03-0			



1458 E. 19th Street, Indianapolis, In 46218 TEL:(317)636-6433 FAX:(317)634-9420

# **Nondestructive Test** Certification for Visual Inspection Quality Assurance Documentation for Part ID: SE121-001P - Item: 156

<b>Date of Inspection:</b> 0							INC	ONEL	-		ND'	T#:8	164	
Stage of Inspection: [ ] Incoming Inspection [x] In-Process Inspection [ ] After Repair [ ] Final Inspection	] Incoming Inspection					Surface C [ ] Mach [ ] Rougl [x] Other AS-WELD	ined h r	on:		Test Being Run to:  [x] Router Instructions  [ ] Drawing  [ ] Test Plan  [ ] Technique Card		[]	at Treat Yes No	ted:
	64880/1. 230-FAB SE121-0 PVVS PF	.0 -Sub BRICAT 001P RIMAR`	ION - W	/EIDNER	Quant	Test R iity Inspec tity Accep tity Rejec Run Ho	oted: cted:	1 1 0 0.0						
Customer Inspection Plan: Test Step: Revision: Material Test Number:					MT	ΓM Spec l	Numbe	r: N/A	1E SECT	ection Criteria: FION V ARTICAL 6 SECTION 6.29.1				
Inspection Magnification Used: Light Source Used:	8X		:											
Pre-Weld Inspection  Base Material Certs Filler Material Certs PQR/WPS WPC Joint Preparation Fit-up Pre-Weld Cleaning Equip Condition/Caliba	s: [] S: [x] Q: [] n: [] p: []	Rej [] [] [] [] [] [] [] []	N/A   [x]	Prehe Proper Fil Shieldin Welder Co	g Gas/Bacl onforming Ro F	ss Temp: ial/Flux: k Purge: to WPS: oot Pass: ill Pass: ver Pass:	[x] [x] [x] [i] [i] [i] [i] [i]	Rej [] [] [] [] [] [] [] [] [] [] []	N/A [] [] [x] [x] [x] [x] [x] [x]	Post-Weld Inspection Welds Properly Compl Weld Surf Weld Dimens Weld Conto Post-Weld Clean Distortion of	eted: aces: ions: ours: ning:	Acc   []   [x]   []   []   []   []	Rej [] [] [] [] []	N/A
100 % of all acces	sible surf	faces	[ ] Jo	int Preps FILL F	Inspection [x] Ro	oot Pass		[]Ba	ck Goug	e []Cover Pass	[	] Othe	er er	
Notes: PERFORMED THE INSPECTION NO INDICATIONS FOUND				-	S 4-5 OPI	ERTATO	===== ₹ 709 F	PERFO	RMED T	THE WELDING OF THIS P	ASS U	INDER	: WPS	390
This is to certify that the piece	es speci	fied ha	ve been	inspected in	accordan	ce with th	e spec	cification	ns	11611. Millel	AND OC 1	MINITER		

**Inspector:** 712-W.MILLER

Date: 02/16/2004

Page: 82 Date: 04/15/04 User ID: DURHAM

Quality Assurance Documentation for Part ID: SE121-001P - Item: 157

Workorder: 64880/1-0 Sub:40 Op:270

	D	rawing ID: SE121-001P Rev: 0	INSPECTION INS	TRUC	CTIONS	I	RESULTS	INS	PECTED	BY	
SHEET	ZONE	CHARACTERISTIC	GAGE/EQUIP	BY	SAMPL	SER#	DATA/REMARKS	INSP	VERFD	AUDIT	]
*				QA			40 CFH SHIELDING AN	791			A
							D 20 CFH PURGE ARG				
	!!!	CWI / TEAM LEADER		ļ			N GAS		ļ		
	!!	VERIFY SHIELDING GAS							ļ		
	!!	AND PURGE GAS COMPLIANCE PRIOR TO OPERATION START							ļ i	 	
(10)	!!!	AND THROUGH COMPLETION						03-04-0	ļ	 	
*		AND TIMOCOTI COMI LETION		QA			.093 625 INCO HT #C	791			$\mathbf{A}$
	] 	CWI / TEAM LEADER		QA			B7996		ļ	[ ]	
	!!!	VERIFY WELD FILLER MATERIAL COMP								! 	
		PRIOR TO OPERATION START		İ	j j				ĺ		İ
(20)		AND THROUGH COMPLETION						03-04-0			Ĺ
*				QA			INCO 625 AND 300 S	791			A
		CWI / TEAM LEADER		ļ			ERIES S.S				
	!!	VERIFY PURGE DAM MATERIAL COMPL							<u> </u>		
(30)	!!	PRIOR TO OPERATION START AND THROUGH COMPLETION		 				03-04-0		 	
(30)		AND THROUGH COMPLETION		0.4			700/692 OLLA LIEIED T	791			1
*	 			QA			709/683 QUALIFIED T O MTM WELDER QUAL	1 -	 	 	A
	 	CWI / TEAM LEADER					ICATION CHECK	'	<u>.</u> İ	 	
	!!!	VERIFY WELDER QUALIFICATIONS CO							ļ Ī	! 	
		PRIOR TO OPERATION START			i i				ļ	! 	İ
(40)	İ	AND THROUGH COMPLETION		İ	j j			03-04-0	ĺ	İ	İ
*				QA			100-210 AMPS ALL PA	791			A
j		CWI / TEAM LEADER		j	j j		RAMETERS TO WPS		j	j	İ
	!!!	VERIFY PARAMETER COMPLIANCE							ļ	ļ	
(50)	!!!	PRIOR TO OPERATION START						00.04.0			
(50)		AND THROUGH COMPLETION		<u> </u>				03-04-0			]



1458 E. 19th Street, Indianapolis, In 46218 TEL:(317)636-6433 FAX:(317)634-9420

# **Nondestructive Test** Certification for Visual Inspection Quality Assurance Documentation for Part ID: SE121-001P - Item: 158

<b>Date of Inspection:</b> 0	3/04/20	004		Type of	Materi	al:625	INC	DNEL	-	1	NDT#:	8176	
Stage of Inspection: [ ] Incoming Inspection [x] In-Process Inspection [ ] After Repair [ ] Final Inspection	Manufa [x] Weld [ ] Bar [ ] Forg	ldment Stock	] ]	s: ] Casting ] Plate ] Other		Surface C [ ] Mach [ ] Rougl [x] Other AS-WELD	ined h	n:		Test Being Run to:  [x] Router Instructions  [ ] Drawing  [ ] Test Plan  [ ] Technique Card	[	eat Trea ] Yes x] No	ted:
MTM Job Number: Resource ID:	230-FABI SE121-00 PVVS PR	0 -Sub RICAT 01P RIMAR	ION - W	'EIDNER	Quan	Test R tity Inspec tity Accep tity Rejec Run Ho	oted: cted:	1 1 0					
Customer Inspection Plan: Test Step: Revision: Material Test Number:					M	ΓM Spec I	Numbe	r: N/A	1E SEĈT	ection Criteria: FION V ARTICAL 6 ON 6.29.1			
Inspection Magnification Used: Light Source Used:	8X		:										
Pre-Weld Inspection  Base Material Certs Filler Material Certs PQR/WPS WPC Joint Preparation Fit-up Pre-Weld Cleaning Equip Condition/Caliba	s: [x] S: [x] D: [] o: [] s: []	Rej [] [] [] [] [] [] []	N/A   [x]   []   [x]	Prehe Proper Fil Shieldin Welder Co	g Gas/Bacl onforming Ro F	ss Temp: ial/Flux: k Purge: to WPS: oot Pass: fill Pass: ver Pass:	[x] [x] [x] [x] [x] [i] [i] [i] [i]	Rej [] [] [] [] [] [] [] [] [] [] []	N/A [] [] [x] [x] [x] [x] [x] [x]	Post-Weld Inspection Welds Properly Complete Weld Surface Weld Dimension Weld Contour Post-Weld Cleanin Distortion of Par	es: [x] es: [x] es: [x] es: [x] g: []	Rej [] [] [] [] []	N/A
% of all acces	sible surfa	aces	[ ] Joi	int Preps	Inspection [ ] Ro	oot Pass		[]Ba	ck Goug	e [x] Cover Pass	[ ] Ot	her	
Notes: PERFORMED THE VISUAL AT THIS INSPECTION POIN		TION C	ON THE	FINAL COVE	ER PASS (	OF THE F	PORT T	UBE T	O SUB A	ASSEMBLY. THERE WAS NO	) INDIC	ATION F	OUND
This is to certify that the piece	es specif	ied ha	ve been	inspected in	accordan	ce with th	ne spec	ification	ns	uh II. a Mishel "II	OC 1	 »	

**Inspector:** 712-W.MILLER Date: 02/13/2004



Page: 83 Date: 04/15/04 User ID: DURHAM

Quality Assurance Documentation for Part ID: SE121-001P - Item: 159

Workorder: 64880/1-0 Sub:40 Op:280

	D	Prawing ID: SE121-001P Rev: 0	INSPECTION INS	TRUC	TIONS		RESULTS	INS	PECTED	BY	
SHEET	ZONE	CHARACTERISTIC	GAGE/EQUIP	BY	SAMPL	SER#	DATA/REMARKS	INSP	VERFD	AUDIT	1
*		(g  ,368")		QA		4470	-0.047 / -0.011	522			A
j i		Profile Tolerance (+.188/160")			j j			İ	j	İ	İ
		(within approximately 6" of port attachment p									ĺ
(10)		t)						03-03-0			ĺ
*				QA		J-1165	LESS THAN 1.01	522			$\mathbf{A}$
		Magnetic Permeability 1.01 Max.			İ						İ
(20)		Record range (high / low)		İ	j j			03-03-0	İ	İ	İ
*		{# .250 p48"}		QA		4470	0.198	522			A
(30)					j j			03-03-0	j	İ	İ
1*				QA		4470	39.991 / 40.015	522			A
j i		40.0 Basic			İ				İ	İ	İ
(40)		(untoleranced record actual measurment)						03-03-0	Ì		ĺ

	i		
		9,1,00,1 PM	
200618		The state of the s	
			-
		(n. j. j. 1973)	
	1		1
	***************************************	CT & 174. 1 - 1000	
	F		
	1		Ĭ
			1
Ī		OF THE PROPERTY OF THE PROPERT	
		C (2 12 1 10 10 1 10 1 10 1 10 1 10 1 10	
		a Lab process por construction of the construc	
2840;*	1		
ñ	1		
		THE REPORT OF THE PARTY OF THE	
	ı	. [ ] [ ] [ ] [ ] [ ] [ ] [ ] [ ] [ ] [	
			į
386000			
	. ]		

LOY INSTRUMENT, INC.

8455 E. 30TH STREET INDPLS, IN 46219 PHONE: (317) 890-0474 FAX: (317) 890-0861

1936 WEST CENTRAL AVE, TOLEDO, OH 43606 PHONE: (419) 480-0045 FAX: (419) 480-0139

3716 LIMA ROAD FORT WAYNE, IN 46805 PHONE: (260) 471-2171 FAX: (260) 471-3011

# SERVICE ENGINEERING REPORT

CUSTOMER:	Major Tool			PACE:	····		
ADDRESS:				_ PAGE:		OF	1
	Indy , In			_ DATE:		3/29/2004	
				P.O.: PC			
CONTACT:	Doug Mc.			CIR#: Di	iniway 2	1613	
PHONE:	634-9420			٠.			
			THE DESIGNATION OF THE PARTY OF			Z LIGITARIO SE SE PRESENTANTO SE	Control of the same
UNIT: Vauum Lea	(Test						
PROBLEM:			ITEM:	(SE 121-001P R	ev 0)	( Spec 475 re	v7)
J	I preformed the leak t	test on the vacuum ch	amber that was for	the Princeton p	roject.		
The Leak test was done t	ik test preformed with th	ne chomber at or undi	er 1*10-7 torn.				
COMMENTS:	y a Alcatel 142 that was	calibrated before the	test by a Doniway.	-8 Calibrated le	ok.		
of 2.8 = 10-8 atm-cc/s.	The Calibrated leak's S	serial Number was 26	13 with a colibration	date of 12-10-	33 with c	leak rate	
Alcatel 142 .	I checked	all of the welds, and a	ill of the flanges at	a vacuum of 1 *	10-7 forr	with the	1
FIELDER LTE.						,	
Marine 3 24 av				MAF	<del>  30</del>	2004	
Hours 3-26-04			_	· · · - · · · ·	31.0	0	
hours 3-29-04		· · · · · · · · · · · · · · · · · · ·	( 99	9	4/2		
			4/1/04		inc	3.7,	
	in a particular and the	SEO PERIODE AND	Physican residence			( ,	
RTS USED:				the first the part			
RTS USED:					*·····		
LES TRAVELED:	20	<del></del>	T - 200				
VITNESS & ATTES	12 A		LABOR: 12 re				
m/	11		: 4		TIME IN		1
NED: X	4	May	STGNED:	2 VI	PIRUM	DENT, INC.	- 1
	DOUGHECORK	KLE 29 MARO	t		<del>-</del>	100	



## Table of Contents Quality Assurance Documents For Workorder: 64880/1.0

Page: 6 Date: 04/15/04 User ID: DURHAM

## Customer: 8780 - PRINCETON PLASMA PHYSICS LAB Customer P.O.: S-04344-F

**Customer Part ID: SE121 - NSCX Vacuum Vessel Prototype** 

162	14	10	10	Material Certification: / SE121-001P-2 PANEL # 1 - PANEL BLANK .375" THK INCONEL 625 - MC094098.TIF / 2650 3 6877
163	14	10		Inspection Data Checklist: 3 steps
164	14	30		Furnace charts: FURNACE CHART - mc094645.pdf
165	14	30		Certification: H/T CERTIFICATE - Same as Item #164
166	14	31		Inspection Data Checklist: 1 steps
167	14	35		Inspection Data Checklist: 1 steps
168	14	40		Inspection Data Checklist: 1 steps
169	14	70		Test Certification: SE121-001P-10MTM - mc096190.tif
170	14	70		Inspection Data Checklist: 3 steps

#### SE121-001P-2 PANEL 2 - DIE FORMED PANEL

Item#	Sub	Op_	Pc_	Document Description / Material Description / File Name / Heat Lot
171	15	10		Inspection Data Checklist: 3 steps
172	15	10	10	Material Certification: / SE121-001P-2 PANEL # 2 - PANEL BLANK .375" THK INCONEL 625 - mc094096.tif / 2650 3 6877
173	15	30		Furnace charts: FURNACE CHART - mc095044.pdf
174	15	30		Certification: H/T CERTIFICATE - Same as Item #173
175	15	31		Inspection Data Checklist: 1 steps
176	15	35		Inspection Data Checklist: 1 steps
177	15	40		Inspection Data Checklist: 1 steps
178	15	70		Test Certification: SE121-001P-10MTM - mc096188.tif
179	15	70		Inspection Data Checklist: 3 steps

#### SE121-001P-2 PANEL 3 - DIE FORMED PANEL

Item#	Sub	Op	Pc_	Document Description / Material Description / File Name / Heat Lot
180	16	10		Inspection Data Checklist: 3 steps
181	16	10	10	Material Certification: / SE121-001P-2 PANEL # 3 - PANEL BLANK .375" THK INCONEL 625 - mc094091.tif / 2650 3 6877
182	16	30		Furnace charts: FURNACE CHART - mc094739.pdf
183	16	30		Certification: H/T CERTIFICATE - Same as Item #182
184	16	31		Inspection Data Checklist: 1 steps
185	16	35		Inspection Data Checklist: 1 steps
186	16	40		Inspection Data Checklist: 1 steps
187	16	70		Test Certification: SE121-001P-1MTM - mc096191.tif
188	16	70		Inspection Data Checklist: 3 steps

#### SE121-001P-2 PANEL 4 - DIE FORMED PANEL

Item#	Sub	Op	Pc	Document Description / Material Description / File Name / Heat Lot
189	17	10	10	Material Certification: / SE121-001P-2 PANEL # 4 - PANEL BLANK .375" THK INCONEL 625 - mc094093.tif / 2650 3 6876
190	17	10		Inspection Data Checklist: 3 steps
191	17	30		Furnace charts: FURNACE CHART - mc094878.pdf
192	17	30		Certification: H/T CERTIFICATE - Same as Item #191
193	17	31		Inspection Data Checklist: 1 steps
194	17	35		Inspection Data Checklist: 1 steps
195	17	40		Inspection Data Checklist: 1 steps
196	17	70		Test Certification: SE121-001P-1MTM - mc096189.tif

Invalce No No. De Pacture Rethrangs No 391396001-0		prered oppnesse Cature	TION OF	TESTS • R Customer Re Relevence Kondenbert PU3-03	eference Cilcut distasen	T D'ESSAIS	Асрі Виру Холе	E • WERI un No. Herr Na Herr Na 915036	KSZEUGN	IS Pages of Page de Admiti de	Pages 5 Gellen	; –	IAYN aternat		FI	10	I Hayhes Inter 20 West Par PO Box 9 komo, India	k Avenu 9013		
MAJOR TO 458 E 191 NDIANAI N 46218	DOL A TH ST POLIS USA	ND MA	ACHIN	E INC		MAJOR 1458 E INDIAN IN 462	R TOOL 19TH S NAPOL	AND ST JS SA				SEI: HAY NAI	5 x 0/0 : 21-001F /NES(R	x 0/0 1-2 PA1 1) 625 / ERTIF	VEL 1 VLLOY ICATE	PLATI	ia • Minderlad Bo	gnsviroden		
erMention - Specifi STM-B-443 Re	,			71					Leantity (Irries sentle County Bestellenberg	ndec	Guzatty Shipped Quantitle Expedien Linformence  [ PC									
Heat Number Numero De Contre	~~~_A[	B	7	C'b+Ya	Cu	î cr	Cu	Chemics Fe	l Analysis ∗ Nin	Analyse Cla	mique • Chemi	sche Aav	lyape S	} Si	r Ti	- T - V	W			
Cong. 5. 2650 3 6877	3.18		0.030	3.52	<0.16	21.42		4.46	0.28	8.56	60.11	.906	9.084	0.17	8.29					
2659 3 6877	CENG)	Ta	72	91	Se	Le Le	C.N.C.b9	Pb	Мв	Y	Ag	И	Ľ3	AltTS	NiCo					
ertified By • C				h: Paul Gu	251				09/15/03	,				SE	P 19	2003				<u></u>
Yaul	18	) 🔏	Ju	23									8	ስ <i>০ 0</i>	7 1	int	32	1,	(F	7

Involce No	Date Er	ntered	ON OF T	ESTS Custome	RAPPG	RT D'ES		IFIE • WERI Repart No.	KSZEUGNIS	Pages of Pag	**	]		FILE CO		Entrance !	•	
No. De Facture Rechnangs Nr	Date De Co Bestelli				nce Client bestd/lidates		1 1	Rapport No Zeugnis Nr		Page de Pag Anzahl der Se	61-	HAY	NES			Internation st Park Avi		
391396001-0	08/15				03297			030915036	1 '	2 Of 4	Ken	Internat	ional			Box 9013		
old To • Chemi • Be	landed to the upage and					Lan Lan						1010111141				Indiana, 4		
AJOR T			HINE	: INC	۹				MACHIN	E INIC		$0.375 \times 0/0$	Product Description	• Description F	reduit • Mate	rtel Besdreid:	₽ng	
458 E 197		(1) 1(1) 1(	J1 1 1 1 1 1 1 1 1 1 1 1 1 1 1 1 1 1 1	/ 1110	•		8 E 19TH		MACHIN	E INC								
NDIANA]								-				SE121-001I						
							IANAP(					HAYNES(F				<del></del>		
N 46218	USA					IN 4	46218	USA				NADCAP ( S400E,S100				0089		
pecification • Speci	(Cention - Speci	fikation		_			<u> </u>	Quantity	Ortiered	Quentity S	hlpped	34000,3100	OE, EN 10.	204 J.1.I	,			
								Quantie Co Bestelk	OMBRANDE TRANSPE	Quantitie E Lieferm								
STM-B-443 R	ev 00e i No	06625 I						1 PC	I P		<b>-</b>							
Tensile Test at Ro	Zugyers	<b>ach Bei Ra</b> um Te	мар.		biante *		_	Warr	rature e Essai De T n Zugverauch			Stress	Rupture Temperatur	e • Essai A Char	ge De Roptur	e Zeitstandve	rsuch	П
1.1	im. Elest A 1%	0.2% Yield Lim. Elas. A 0.1% 0.2% Strickgreate		%RA		Test Essai	Ukimate	1% Yield Line Elast A 1%	0.2% Yield Lim. Elest. A 0.7%	% Elong in % Allong EN	%RA	Tesa Fasai	Stress Constraints	Hours Hours	% Elong in % Allong	% RA		${\rm II}^-$
- Augmentigated	- South Righting	0.2% SUNCERGRENCE	EN % Delumana	%RA		Versueb	Zuglestigkeit	1% Strieckgresze	0.2% Strieskgrenze	% Defining	%RA	Versuch	Spannung	Steaden	EN W. Dehrung	% RA		Ħ
			2.			Tortrp:						Гапця						
33000 PSI		67500 PSI	50 %		(1) (A)										<del> </del>		<del>                                     </del>	╁╂╌
												[]						
						i												
f			}										ł					
	ĺ		[										ł					
										]								
			i !		1				ĺ									H
							ĺ				ŀ	ĺ l						
	ŀ		[			li							İ					
			i					j		ļ					i			
																	ļ	П
					-	ĺ						il		İ				
	İ						!				- 1							
i						İ						ll l						
		i																
ertified By • C	ertifie Par	• Bescheinig	t Durch:	Paul G	uest			09/15	5/03 (1) 2	73902780	I	· · · · · · · · · · · · · · · · · · ·		<u>t</u>	J			Ш
ertification Su	pervisor/Te	chnician							``									
		` _	ē															
$\nu$	7 (	19	1		1													
Paul	ケートノ	. 🗸	Jus	£ 1	$\Gamma$													
1-0- (				_	4													
									ı								( 200 )	)
																	V	7. 4

		ERTIF	CATIO	N OF TE	ESTS • R	APPOR"	r d'essai		E • WERKS	ZEUGNIS							FILE C					
Invoice No No. De Facture Rechnungs Nr 391396001-0	Date De Bes	e Entered e Commune telidation \$/15/03	ie		ustomer Re Reference ( Lundenbestd PO3-O32	Cilicus Nidaten		Rap Zeu	eri No. pert No gnis Nr 091 5036		Pages of Pag Page de Pag Augahi der Sei 3 Of 4	es	_		<u>IES</u>			1020 We	s Interna est Park 2 Box 901	Avenue		
			_		. 03-032						3011		100	ern <b>a</b> t				Kokomo	, Indiana	, 4690 <b>2</b>		
Sold To • Client • F					D I/C			entinguire + Re			TO DIC		0.255	0.10		escription •	Description	Produit • Mat	erial Beskr	reibung		
MAJOR T			WAU	HINE	INC		1		L AND N	ACHIN	VE INC		0.375									
1458 E 19							1	E 19TH S					SE121									
INDLANA							1	NAPOL					HAYN						-			
IN 46218	US.	A					IN 46	218 U	SA				NADC S400E					MBER B	0089			
Specification • Spec		•			_				Quantity O Quantite Com Bestellem 1 PC	ımı ndee	Quantity S Quantitle E Lieferra C	z pectiee		,	,-							
Annealed Hardness Durette Recuir Geglucht Haerte	Aged Ha Durette Gealtert	Vie((ii		G	Grain Si Frosseur De Korngrot	Grain		[GA	Unliganity	Corrosi	on Rate	Oxidaties 1	Raic	Charpy l	impact Tea	ľ		Cr	eep Ruptni	re		Τ
Geginent maerie			Grain Size	Predominant Grain Size	Recey. Grain	Chrocry: Grain %	ALA	Attack Depth		Сотовіов	Test Method		Toughness Avg	Toughtness	Toughness 2	Toughness 3	Tost Essai Versach	Stress Constrainte Spanning	Hours Hours Stunden	% Elong In % Allong EN % Dehnung	% Elleng@ [5 Firs	†
% HRB	-		8/6		<u> </u>	+			<del></del>	MPY		<del> </del>	-				Теппр		<del> </del>			10
Certified By • Certification Si				Durch: 1	Paul Gue	st			09/15/	03 (í)	273902780				T-Market							
Paul	•			jue	#															(Age)	)	
										l										9/	22/	0

Invoice No No. De Facture Rechnungs Nr 391396001-0	Date Entered Date De Commande Bestel kintum 08/15/03	ION OF TESTS • RAPPOR' Customer Referense Reference Client Knødenbeaddikaten P03-03297		Report No. Lapport No Lenguis Nr 030915036	Pages of Pages Page de Pages Anzahl der Seilen 4 Of 4	HAYNES International	FILE COPY 2  Haynes International 1020 West Park Avenue PO Box 9013 Kokomo, Indiana, 46902
Sold To - Client + Bt MAJOR TO 1458 E 19T NDIANAF N 46218	OOL AND MA H ST	CHINE INC	1458 E 19TH INDIANAPO	OL AND MACH I ST	INE INC	0.375 x 0/0 x 0/0 SE121-001P-2 PANEL 1 HAYNES(R) 625 ALLO NADCAP CERTIFICAT	Description Freduit • Material Beshreibung Y PLATE - 'E NUMBER 0089
	Bration • Specification ev 00e1 N06625 1			Quantity Ordered Quantle Commandee Bestellemenge 1 PC	Quantity Skipped Quantitie Expedice Liefermenge 1 PC	S400E,S1000E, EN 1020	04 3.1.B

Certified By • Certifie Par • Bescheinigt Durch: Paul Guest Certification Supervisor/Technician

This material is free of mercury contamination. Mill Orders Used: 2739027801 (1 PC)

(A) 1750 °F to 1950 °F

09/15/03

Paul O. Duest





Page: 84 Date: 04/15/04 User ID: DURHAM

Quality Assurance Documentation for Part ID: SE121-001P-2 PANEL 1 - Item: 163

Workorder: 64880/1-0 Sub:14 Op:10

	D	Prawing ID: SE121-001P Rev: A	INSPECTION INS	TRUC	TIONS		RESULTS	INS	PECTED	BY	
SHEET	ZONE	CHARACTERISTIC	GAGE/EQUIP	BY	SAMPL	SER#	DATA/REMARKS	INSP	VERFD	AUDIT	]
*				QA			TESTED 15 RANDOM L	581			A
İ							CATIONS, MAX. MAG.		j	İ	İ
j		Magnetic Permeability 1.0 Max.			j j		PERMEABILITY =1.000		į	İ	İ
(10)		(Panel Blank)						09-25-0	Ì		
*				QA		J-160	.412	085			A
j i		.375 (+.040/-0)		ĺ	j j				į	İ	İ
(20)		(Panel Blank)						10-02-0			
*				QA		VISUAL	GOOD	085			A
j i		SURFACE FINISH:			j j				ĺ	İ	İ
j i		SMOOTH, CLEAN, NO HEAVY SCRAPES,		ĺ	j j				j	İ	İ
		PITS, OR GOUGES							ĺ		ĺ
(30)		(Panel Blank)						10-02-0			



#### CORRECTED

# Certificate of Conformance EXOTIC METAL TREATING INC.

Certificate # 46600

6234 E. Hanna Avenue • Indianapolis, Indiana

Vendor Code # 0013

P.O. # P03-04360

Exotic Metal Treating Inc. hereby certifies that all materials used in the manufacture of parts CONFORMS to the material and/or manufacturing specifications indicated in drawings or specifications as called for on purchase order referenced hereon. Test reports are on file with us or with our suppliers for examination and indicate conformance with the applicable requirements. The parts listed below are processed in accordance with the drawings or specifications called for on referenced purchase order that are current on the date on which the order was accepted. Pertinent details of the work performed are on file at this facility under the process heat number listed hereon.

HEAT # \_\_\_03-2018

DATE SHIPPED 10-23-03

**QUANTITY** 

DESCRIPTION

1 PC

#SE121-001P-2 PANEL 1 JOB #64880-14/1

**MATERIAL: INCO 625** 

SOLUTION ANNEALED PER AMS-2774 DATED JULY 1995  $1900^{\circ}\text{F} \pm 15^{\circ}\text{F}$  FOR 45 MINUTES  $\pm$  5 MINUTES RAPID AIR COOLED TO 1000°F & AIR COOLED.

commission expires: 9-30-09

103 80729 1

(Name)

.

(Title)

						474 S/279					
					<b>.</b>		<u> </u>				
- E		(1)	—— <del>—</del>	- <del>                                      </del>	<del>-</del>	<del> </del>	<del> </del> -	·	╂	· · · · · · · · · · · · · · · · · · ·	-}
<del>7-1</del>	***		71	- A	(1)		-		T		
- ''3		<u> </u>	1		***		<b></b> -		ļ		
							<u></u>		1		<b></b>
	malacar as the company of the compan		<del> </del>		,. u,		ļ		<u> </u>		-
		<b></b>		<del></del>			<u> </u>		1		- <del> </del>
	P								1		
	<u> </u>	t	<del> </del>	<del> </del>		<del></del>	<u></u>	<u>-</u> -	<b></b> -		
	<u>a</u>						<u> </u>				<u> </u>
	<u> T</u>	<del></del>	<u> </u>		dvul 🏎 us	- <u>T</u>	PIPER	<u> </u>	<del>                                     </del>		<b></b>
	* * * * * * * * * * * * * * * * * * * *		<u> </u>						匸		<u> </u>
	-		<u> </u>	-	<b>15</b>				F		
20		20	8	8	Š.			<del> </del>	<b>-</b>		
		<u></u>		<u> </u>	<u> </u>					_	
1			T	<u> </u>	<b>-51</b>			`	<b>\</b> ,	· 😘 .	
						And the second		₩.	Я	80	
«. <b></b>		h		<del> </del>			<b>-</b>	8	17/	131	
				1			<u> </u>	* 4 4	N.	الاالم	
		<b></b>	<u> </u>	<del> </del>			2	무집	, diè	3 3 7	
			<u> </u>	1			andh/Hahi	€ %	Masses	2 G 10	
		<del></del>				====	ĮZ,	<u>.</u>	4	ु है है	] [] [
						<u> </u>	-	ည္သစ္	27 1	201	11/2
· • • • • • • • • • • • • • • • • • • •							ت	<u> </u>	<b>Y</b> -	2  4  4   -    4  4	0
	<u> </u>	<u> </u>	<del> </del>	<del></del>		<del></del>	ᅩ	<b>E</b> 3	ວ່.	≟'ଥୋ∛ଗି	🌂
								EXOTIC METAL TREATING, INC. 6234 EAST HANNA AVENUE • INDIANAPOLIS, IN 46203	COMPANY	MATERIAL: IMCo 6 PIN: SE121-001	ATMOS.:
	<u> </u>							₽ĕ	<b>X</b>	- 木で 谜	🕱
			- 3	-	<del></del>		لنما	£ :	2	변 <b>및 '네</b>	] 💆 📗
	<del></del>	<u> </u>			ė,	<del>-</del>	1	[ H	Ŗ.	Ş Ķ l	
				-	~+			は3	٠. ١		1 1
				<del></del>			<b>  </b>	江田		20 12	] ] ]
								⊞€č	) La	×   V	23
								<b>₩</b> ₹	: ار. <sup>ا</sup>	. 4 1 4	200
		<u> </u>	<u>                                     </u>	<del> </del>				77 <b>2</b> 9	۔ اللہ	65-4018	1 1/1 1
		,,,		<u> </u>				₩\$?	<b>[]</b> ] `		
	<del></del>	<u> </u>	- G	<u> </u>	DEC		┝╼┼┤		all	31.~\.\.\\\	191
5 2				<u></u>	Φ		$\sqsubseteq$	828	<b>]</b> ] {	D 7 V	1 33 33
	<del></del>	<del> </del>	······································	<del> </del>		, 4	:-	× 5	7	Die Fermen	FURNACE: G.A.
								ЩЩ	ا بن	# . '&	₹ ₹
	<del></del>			<del> </del>				Ř		₹≱∀∣	É
	Maria Maria Maria Maria Maria Maria Maria Maria Maria Maria Maria Maria Maria Maria Maria Maria Maria Maria Ma			<b></b>				39	DATE	LOAD#: OTY:	₽ 🗒
- 8			- 3	9 9	0) 0		Ш		_ '	<b>-</b> -	
		<u> </u>		Lä	<u>₩</u>						
	<del></del>					NA					
				<del> </del>		2	4200	N G			
	W-COI					<u> </u>	ស៊	ល			
-	***			<b>—</b>			-				<del> </del>
								<u> </u>			
<del></del>		-					5				
	01	7.2		L.C.I		01_01	OL.	OI.			
			<u> </u>			ומ ומ	ΔĪ.	City Language			
			The state of the s	<del>  2</del>	끝귀						<del> </del>
							<del></del>	nee!			
				<del>                                     </del>				100	-	<del>,  _ [</del>	-
, 5		5			-			155	2	3 9 7	LeX.
<u> </u>					<del>77)</del>			1,27	-5	× 50	<u> </u>
				17	**		_		٠,	<del>   -  </del>	1
										<u>,                                    </u>	
				1	<u>_</u>			<del></del>			<del>                                     </del>
										5	
			44104		1	<u> </u>			۶ ا	ا ا	
····					-5.1			organisa di Santa			
	9			<del></del>	السند	10 5 5 6	<u></u>	<del>- 6</del>			·
		7,71 211					- J. <b>Lee</b> ner				
	····			<del> </del>		n en er eggin ag er en er e	( <u></u>			4 - 4 - 4 - 5 - 5 - 5 - 5 - 5 - 5 - 5 -	(€ <u>3</u> ]
<del></del>	···· <del>प</del>					<b>₩</b> 15.	PC.	P.	***************************************		
					+		<u></u>			,,	2
<u> </u>		<u> </u>	15:	6	<del>න</del>						
			<u>~~</u>		une						

····	<del></del>	PH 6281	·	·				
			<del> </del>	<b>b</b>				
				₩				
		·		<del>}</del>	<del></del>			<del></del>
			t	·			·	
						L	·	
	Principal Constitution of market and fellows access		<del></del>					
				<u> </u>			<del></del>	
				I				
	6 6 6				<u> </u>			
	<u></u>							
	—— <del>—</del> ——	<del></del>	<del> </del>	<del> </del>				
	· · · · · · · · · · · · · · · · · · ·	<u> </u>		†	<del> </del>		<del> </del>	
				K				
N N				<u> </u>	<u>න</u> හ		· <del>[</del>	O.
						· ·	<del>                                     </del>	
	·	····		너 ન	—— <del>—</del> ——————			
		<u> </u>					<del> </del>	
~ Q								
			<b></b>	<del> </del>			<del></del>	
<del>-</del>					<b></b>			
	<del></del>		<del></del>	<del>                                     </del>	<del>                                     </del>		<b></b>	
							<u> </u>	
			ļ					
				<b></b>			+···	
T								A-7811 1 111 B 4-45
					<del></del>	/		
				<b>6</b>		****** ***** *** *	<del>[</del>	
<del></del>	<del></del>			<b>5</b>				
	<del> </del>	i		<b>6</b>	<del> </del>		<b>-</b>	
		- 1					İ	<del></del>
	<del>- 6</del>							
					<del> </del>	······································	<del></del>	<del></del>
	<del></del>							
<del></del>	<del></del>	<del>^</del>		1			ļ	
							<u> </u>	
	(1)			<u> </u>			La parte de la grada (1, 1, 1, 1, 1, 1, 1, 1, 1, 1, 1, 1, 1, 1	
							f	<u>u</u>
					<b></b>			
		***************************************	***************************************					
		<del> </del>				(V		
<b>3</b> 9	<u>0</u>			<del>0</del>	83			
<del>y</del>	<u>₩</u>			<b>S</b> 9 y 0 0	<u> </u>		-	1
<del></del>	<del></del>			<u> </u>	<u></u>	(4)		0
	<u> </u>						· · · · · · · · · · · · · · · · · · ·	
	90 CJ							
	<u> 16 ' '                                </u>							
		L						
	ન⊢ :					The state of the s		
	ન⊢ :					To have a series of the series		
=======================================				m N				- 50
4	99 9							- 50
	99 9							
				0 0				
	99 9			0 0				(a)
	99 9							
	99 9							
Ė	99 9							
								- M
8								2
8								2
								2
								2
								2
								2
								2
80								2

•				₩-				• •
		,			•			
				**************************************	U .			
					<u></u>			- <del>1</del> 10
				<del>}</del>				
· · · · · · · · · · · · · · · · · · ·								
	~-/			+				
-)			4					
				<u> </u>				<b>}</b>
	· · · · · · · · · · · · · · · · · · ·		Po 17 1 - 10-0					
			200		8	1 1 1 1 1 1 1 1 1 1 1 1 1 1 1 1 1 1 1 1		
					M.			
					<u> </u>			<del></del>
			****				<del></del>	<del> </del>
	·				<u> </u>	<u> </u>	<del>}</del>	<del> </del>
		***************************************		<u> </u>				
				<del></del>		<del>                                     </del>	<del> </del>	ļ
					<u> </u>	·	—	<del> </del>
		- TO			<u> </u>	<u> </u>		<del> </del>
				<u> </u>				
			Q		<u> </u>			
				J	~			
				<del>                                     </del>	<del></del>			<del></del>
	<del></del>			0 0			***************************************	
						<del></del>		
<del>-</del>							· · · · · · · · · · · · · · · · · · ·	
				<u> </u>				
				0 2 0 0 0 0 0 0 0 0 0 0 0 0 0 0 0 0 0 0				
			w	<u> </u>	<u>u</u>		<del></del>	ii
							<u> </u>	
				) (C	5			
			© 6 0 0	) ii	S 0			860
	***************************************		0		<u> </u>			0
				<u> </u>				
<del>  </del> -				00 4T-F 8 9030 9030 9080				
				.00				
				H				
				00				
				i Alex				4-
				<u> </u>	<del></del>			<u>(*)</u>
					<u>u</u>			
				3				<u> </u>
					<u> </u>			
<del></del> +	<del></del>		<del></del>	<b>————</b>				<del></del>
<del></del>								
				<u> </u>		A		
				<u> </u>				
				ါ လိုဇာသုံး 📗	-			<del></del>
				<del>THE</del>				
<del></del>				253				
				8 5 6 8 8 8 8 8 8				
							· · · · · · · · · · · · · · · · · · ·	
				#10 m				
				T + 1		Acres Market China - Market -	***************************************	
1			<u> </u>		165 ··· - ·· · · · · ·			
			100	y n \	<u> </u>			

=.								434 6754
			6					
			2 / B	1 (d				-
			***			and the second s		
O.								
AFER					MAT		L .	
<u> 11</u>							L	
							A management of the contract o	
,	·			BiC.			8	<u>8</u>
				417				7
			1					
<u> </u>							ν	
		# 7						
<del></del>							<b>.</b>	
CHY		-HI					E	to be to desire a substant date.
		# /						
		# ]	<del></del>					<b></b>
		<i>/</i>	انــــــــــــــــــــــــــــــــــــ	<del>\</del>			·	- N
	-							
	$\mathcal{J}$	<i></i>						
	$\mathcal{L}$							
	H = I			,		remaining of the second	066	
			9 H					
			<u>u</u>				*	
			<u> </u>					
				S 65			. 9	9
							998 8	86
			N N				\	-
/ N			କର ବୃଷ				<b>3</b>	
			200 200 200 200 200 200 200 200 200 200					,
<u>⊢</u>								
			<u> </u>	V =			<u>st</u>	
AL			r 1	<u> </u>	nda medistrati di distri basa sinda, basa adalah di distributi Seripaya gajapannang garapanan seripayan di serip			
				<u></u>			<u> </u>	<b></b>
		·						
			<b>8</b>					
				<b>+</b>			<b></b>	
			10					
			(i) 0.4				<u>.</u>	<u> </u>
5		THE COMM SEC. AND SEC. CONTRACTOR CO. C.	61					
							<b>T</b> 2	
<del>+</del> 1								
			<u>~~~~~~~~~~~~~~~~~~~~~~~~~~~~~~~~~~~~</u>	<u> </u>				
,								

						₩ <b>₩</b> \$430			
	I	1	<u> </u>			1	T	· · · · ·	T
			· · · · · · ·						- <del>U)</del>
			<del></del>	<del></del>				<del></del>	<del></del>
			ru	- 70					~~ <del>[</del>
					·			**************************************	
				<del></del>					
			······································				<del> </del>	<del> </del>	
	·	·····		· · · · · · · · · · · · · · · · · · ·					
					····				
		**/** Mara (******* complete   1 case		Į					
				<u> </u>		<del> </del>			<del> </del>
·· <del>· · · ·</del> · · · · · · · · · · · · · ·		<b></b>	6	<del>, 6</del>		<del> </del>			
			o O	· 69	Si N				8
				<u> </u>		<b></b>	<del></del>		
							**************************************	<del></del>	
		· · · · · · · · · · · · · · · · · · ·	ļ	·					
						<u> </u>			
							ļ		
			<u> </u>	5					
				ACH Y HOUT					
							<del></del>	<del></del>	
				<u> </u>					
				<u></u>		···		<del></del>	
		····	—\ <del>-</del>	1290					
<u> </u>									6
			ē	N -					<del>-</del>
			₩	<del>, 1 - [\</del> 1	<del></del>				
HIBIT MOS						<u> </u>			
				-,					
CH TANH									
- <del> </del>		<del></del>	<del>(20 0)</del>						-
			0 H	Ш					
···돈유림	and desiration of the state of		1						<u> </u>
_ =									
<u>F</u> <b>E</b>				·					
		*****							
2027 2027 2027			70-						
<u> ŭ</u>			9 <u>1</u> 0	8		<del> </del>	<u> </u>	<b>8</b>	89
<u>, Ω, </u>			60 <u>D</u>	. 0	<u> </u>				<u> </u>
	AND THE PROPERTY OF THE PROPER			(d	M		<del></del>		-
200			-5	<u> </u>					7
⊢ <b>4</b> ⊢ Ω Ω			##-	DI					<i></i>
			- # - 60 - 21						
(1) vei (1)	<del></del>		N	<del></del>				<del></del>	
			L						
- 01 01 - 01 01			60	<u>а</u>		ļ			<u>ζ</u> ω
			C) C(L)	N	( )			15	/ h
			<b>-</b>						
<u></u>						<del></del>		<i></i>	
			8	<del>- \$</del>				/	<del></del>
			·**	<u> </u>					<u> </u>
۳			<u> </u>						
			10			Δ			
<u>का जन्म</u>			-		-		<b> </b>	<del></del>	<del></del>
क क्षेत्र			-		-				
<del></del>									
च च			<u></u>	<u></u>			<u> </u>		
The second secon	(¾			K:					
स्य स्थ			*(	<del>-</del>	,,				
A 4 4 4 4 4 4 4 4 4 4 4 4 4 4 4 4 4 4 4			E H						
<u> </u>			15 C	ত					6
			(A)	526		I		1 💝	الشبا



Page: 85 Date: 04/15/04 User ID: DURHAM

Quality Assurance Documentation for Part ID: SE121-001P-2 PANEL 1 - Item: 166

Workorder: 64880/1-0 Sub:14 Op:31

	D	Prawing ID: SE121-001P Rev: 0	INSPECTION INS	TRUC	TIONS	F	RESULTS	INS	PECTED	BY	]
SHEET	ZONE	CHARACTERISTIC	GAGE/EQUIP	BY	SAMPL	SER# DATA/REMARKS		INSP	VERFD	AUDIT	]
*				QA		VISUAL	OK	085			A
Ì	j	VERIFY HEAT TREAT CERTIFICATION			j j			j	j		İ
		AND FURNACE CHART COMPLY WITH									
(10)		MTM PURCHASE ORDER REQUIREMEN						01-16-0			



Page: 86 Date: 04/15/04

User ID: DURHAM

Quality Assurance Documentation for Part ID: SE121-001P-2 PANEL 1 - Item: 167

Workorder: 64880/1-0 Sub:14 Op:35

	D	rawing ID: SE121-001P Rev: A	INSPECTION INS	TRUC	TIONS	I	RESULTS	INS	PECTEL	BY	]
SHEET	ZONE	CHARACTERISTIC	GAGE/EQUIP	BY	SAMPL	SER#	DATA/REMARKS	INSP	VERFD	AUDIT	]
*				QA		J-1165	UNDER 1.01	085			A
		MAGNETIC PERMEABILITY OF ANNEAL						İ	İ	ĺ	ĺ
(10)	) 1.01 MAX							01-16-0			



Page: 87 Date: 04/15/04 User ID: DURHAM

Quality Assurance Documentation for Part ID: SE121-001P-2 PANEL 1 - Item: 168

Workorder: 64880/1-0 Sub:14 Op:40

	D	rawing ID: SE121-001P Rev: A	INSPECTION INS	STRUC	TIONS	I	RESULTS	INS	PECTED	BY	]
SHEET	ZONE	CHARACTERISTIC	GAGE/EQUIP	BY	SAMPL	SER#	DATA/REMARKS	INSP	VERFD	AUDIT	
1*				MFG		FEELER GAGE	.080 (GOOD)	746	522		A
(10)	İ	.094" Max Gap (Part Surface To gauge)		QA		FEELER GAGE		10-29-0	10-29-0		İ

4880 PI	PPL NCSX	( PVVS INS	PECTION REC	CORD		Inspect	on Drawing	Number:	SE121-001	P-1MTM	Rev: 0B
spectio	n type: Fo	rmed Panel	☐ Interpass (	<b>#)</b> 🗆	After struc		g □ After w				
		E121-001P			1 S/N(s): J-1	009-NDT /	J-1178 / J-11	65 / J-1180	Date of ins	pection: 02	2/10/04
oint	Profile	Material	Magnetic		Inspector	Point	Profile	Material	Magnetic		Inspect
umber	Deviation		Permeability	Finish	Initiais	Number	Deviation		Permeabili		Initials
1	0.000	0.377	LESS THAN 1.01	N/A	( 122	44	0.028	0.379	LESS THAN 1.01	N/A	
2	0.000	0.377	LESS THAN 1.01	N/A		45	0.037	0.380	LESS THAN 1.01	N/A	016
3	0.010	0.376	LESS THAN 1.01	N/A	<del>                                     </del>	46	0.040	0.376	LESS THAN 1.01	N/A	+
4	0.014	0.377	LESS THAN 1.01	N/A	<del>                                     </del>	47	0.045	0.376	LESS THAN 1.01	N/A	<del>1 ) ·</del>
5	0.015	0.379	LESS THAN 1.01	N/A		48	0.055	0.376	LESS THAN 1.01	N/A	+-/-
6	0.018	0.381	LESS THAN 1.01	N/A	1	49	0.055	0.376	LESS THAN 1.01	N/A	+
7	0.018	0.381	LESS THAN 1.01	N/A		50	0.045	0.377	LESS THAN 1.01	N/A	<del>                                      </del>
8	0.025	0.380	LESS THAN 1.01	N/A	1	51	.03.6	0.380	LESS THAN 1.01	N/A	+ \
9	0.028	0.381	LESS THAN 1.01	N/A		52	0.022	0.380	LESS THAN 1.01	. N/A	+ \
10	0.040	0.381	LESS THAN 1.01	N/A		53	0.015	0.380	LESS THAN 1.01	N/A	+ +
11	0.040	0.379	LESS THAN 1.01	N/A	\ \	54	0.015	0.381	LESS THAN 1.01	N/A	+
12	0.041	0.380	LESS THAN 1.01	N/A		56	0.015	0.381	LESS THAN 1.01	N/A	+
13	0.041	0.380	LESS THAN 1.01	N/A	[	56	0.015	0.380	LESS THAN 1.01	N/A	1
14	0.043	0.380	LESS THAN 1.01	N/A	/	57	0.015	0.380	LESS THAN 1.01	N/A	1 1
15	0.050	0.380	LESS THAN 1.01	N/A		58	0.018	0.380	LESS THAN 1.01	N/A	
16	0.055	0.381	LESS THAN 1.01	N/A		59	0.020	0.379	LESS THAN 1.01	N/A	1
17	0.070	0.381	LESS THAN 1.01	N/A		60	0.030	0.378	LESS THAN 1.01	31.2	
18	0.075	0.379	LESS THAN 1.01	N/A		61	0.030	0.379	LESS THAN 1.01	31.2	
19	0.072	0.379	LESS THAN 1.01	N/A		62	0.025	0.380	LESS THAN 1.01	17.6	
20	0.070	0.379	LESS THAN 1.01	N/A		63	0.055	0.382	LESS THAN 1.01	18.8	<i></i>
21	0.050	0.381	LESS THAN 1.01	N/A	<u> </u>	64	0.055	0.382	LESS THAN 1.01	25.2	
22	0.082	0.381	LESS THAN 1.01	N/A	<u> </u>	65	0.055	0.381	LESS THAN 1.01	20	
23	0.070	0.380	LESS THAN 1.01	N/A	<u> </u>	66	0.030	0.381	LESS THAN 1.01	22.8	] T
24	0.050	0.380	LESS THAN 1.01	N/A	<u> </u>	67	0.025	0.381	LESS THAN 1.01	18.8	T
25	0.045	0.380	LESS THAN 1.01	N/A		68	0.045	0.380	LESS THAN 1.01	20	
26	0.020	0.380	LESS THAN 1.01	N/A	<u> </u>	69	0.060	0.380	LESS THAN 1.01	22.2	
27	0.020	0.379	LESS THAN 1.01	N/A		70	0.060	0.379	LESS THAN 1.01	31.2	
28	0.015	0.379	LESS THAN 1.01	N/A		71	0.030	0.379	LESS THAN 1.01	31.2	
29	0.015	0.376	LESS THAN 1.01	N/A	<del></del>	72	0.025	0.379	LESS THAN 1.01	16.4	
30	0.015	0.376	LESS THAN 1.01	N/A	<del>                                     </del>	73	0.070	0.380	LESS THAN 1.01	18.8	
31	0.012	0.377	LESS THAN 1.01	N/A	<del>                                     </del>	74	0.090	0.380	LESS THAN 1.01	31.2	
32	0.014	0.380	LESS THAN 1.01	N/A	<del>     </del>	75	0.075	0.381	LESS THAN 1.01	19.4	
33	0.018	0.380	LESS THAN 1.01		<del>                                     </del>	76	0.075	0.380	LESS THAN 1.01		+
34 35	0.046	0.380	LESS THAN 1.01		<del>                                     </del>	77	0.065	0.378	LESS THAN 1.01	18.6	4/
	0.046	0.381	LESS THAN 1.01	N/A	<del>[                                     </del>	78	0.065	0.376	LESS THAN 1.01		+/
36 37	0.040	0.380 0.377	LESS THAN 1.01	N/A		79	0.065	0.376	LE86 THAN 1.01	18	₩
38	0.038	0.377	LESS THAN 1.01	N/A N/A	<del>                                     </del>	80	0.060	0.377	LESS THAN 1.01		#
39	0.020	0.377	LESS THAN 1.01		<del>                                     </del>	81	0.060	0.376	LESS THAN 1.01	26.2	+\
40	0.020	0.377	LESS THAN 1.01	N/A	<del>                                     </del>	82	0.070	0.380	LESS THAN 1.01		+
41	0.020	0.380	LESS THAN 1.01 LESS THAN 1.01	N/A N/A	<del>                                     </del>	83 84	0.065	0.380	LESS THAN 1.01		++-
42	0.020	0.380	LESS THAN 1.01			85	0.020	0.381 0.380	LESS THAN 1.01 LESS THAN 1.01		
			LEGG (MAN I.U)		`	022	i v.uau	13.3690.1	II EDD TUAN 4 CA		

			PECTION REC							SE121-001		lev: 0B
Inspectio	n type: Fo	rmed Panel	□ interpass (	<b>#)</b> 🗆	After	struct	ural welding	☐ After w	elding Port	☐ Final Ins	pection 🗆	
Part # / F	Panel #: S	E121-001P	PANEL #1							Date of Ins		/10/04
Point	Profile	Material	Magnetic	Surface	Inspe	ctor		Profile	Material	Magnetic		Inspector
Number	Deviation	Thickness	Permeability	Finish	In a	<u> </u>	Number	Deviation	Thickness	Permeabili	tFinish	Initials
87	0.070	0.378	LESS THAN 1.01	28.8	10	•	126					
88	0.025	0.378	LESS THAN 1.01	30.6	)		127					
89	0.025	0.380	LESS THAN 1.01	18.8			128					
90	0.060	0.380	LESS THAN 1.01	22			129					
91	0.075	0.381	LESS THAN 1.01	24.2		)	130					
92	0.040	0.381	LESS THAN 1.01				131					
93	0.045	0.380	LESS THAN 1.01	•		l	132			<u> </u>		
94	0.060	0.380	LESS THAN 1.01				133					
95	0.075	0.380	LESS THAN 1.01	21.6	(F)		134			ļ		
96	ľ				<u> </u>		135					
97							136			<u> </u>		<u> </u>
98			]				137	<u></u>		<u> </u>		<u> </u>
99				<u> </u>			138					
100			<u> </u>				139			<u> </u>		ļ
101			1				140	ļ		Į		
102				<u> </u>	<u> </u>		141			1		
103		1			<u> </u>		142					ļ
104	į			<u> </u>			143					
105							144	Ļ				<u> </u>
106					<u> </u>		145					
107					<u> </u>		146					
108		<u> </u>					147			Ļ		
109				<u> </u>			148					<u> </u>
110							149			ļ		
111			]				150				Į	ļ
112		1					151					
113					ــــــ		152				1	
114				<u> </u>	<u> </u>		153				ļ	
115				1			154		<u> </u>			
116					↓		155			<u> </u>		
117			1				156			1		<del> </del>
118	<u> </u>		ļ		1		157		<u> </u>	1	Į	<u> </u>
119	<b>1</b>				↓		158	<u> </u>				<b></b>
120			<u> </u>	ļ	<b>_</b>		159		<u> </u>			<u> </u>
121			1		<u> </u>		160		Ļ		ļ	<u> </u>
122							161					
123							162		<u> </u>			
124				<u> </u>	1		163		1		ļ	<u> </u>
125							164		<u> </u>	<u></u>	<u> </u>	



Page: 88 Date: 04/15/04

User ID: DURHAM

Quality Assurance Documentation for Part ID: SE121-001P-2 PANEL 1 - Item: 170

Workorder: 64880/1-0 Sub:14 Op:70

	D	Prawing ID: SE121-001P Rev: 0	INSPECTION INS	TRUC	TIONS	]	RESULTS	INS	PECTED	BY	
SHEET	ZONE	CHARACTERISTIC	GAGE/EQUIP	BY	SAMPL	SER#	DATA/REMARKS	INSP	VERFD	AUDIT	
*				QA		J-1165	LESS THAN 1.01	085			A
(10)		Magnetic Permeability 1.01 Max						02-11-0			
*				QA		J-1180	READINGS UP TO 31.2	085			A
		32 MICRO-INCH SURFACE FINISH									
(20)		(INTERIOR (CONCAVE) SIDE)						02-11-0			
*		(g   .094")		QA		J-1149	.090	085			A
(30)		.094" Max Gap (Part Surface To gauge)				MTMFX2903		02-11-0			j



Page: 89 Date: 04/15/04 User ID: DURHAM

Quality Assurance Documentation for Part ID: SE121-001P-2 PANEL 2 - Item: 171

Workorder: 64880/1-0 Sub:15 Op:10

	D	rawing ID: SE121-001P Rev: A	INSPECTION INS	TRUC	TIONS		RESULTS	INS	PECTED	BY	
SHEET	ZONE	CHARACTERISTIC	GAGE/EQUIP	BY	SAMPL	SER#	DATA/REMARKS	INSP	VERFD	AUDIT	
*				QA		J-1165	<1.01	363			A
j i		Magnetic Permeability 1.0 Max.		j	j j			İ			ĺ
(10)		(Panel Blank)						02-11-0			ĺ
*				QA		J-160	.405	085			A
j i		.375 (+.040/-0)		ĺ	j j						İ
(20)		(Panel Blank)						10-02-0			ĺ
*				QA		VISUAL	GOOD	085			A
j i		SURFACE FINISH:			j j			İ			İ
		SMOOTH, CLEAN, NO HEAVY SCRAPES,		Ì				Ì			ĺ
		PITS, OR GOUGES		Ì							Ì
(30)		(Panel Blank)						10-02-0			

			TION OF			D'ESSAIS			KSZEUGI		~ <u></u>				F1	LE COPY				
laveler No No. De Pastere	Date Er Date De Ca	unmande		Customer Bi Reference	Client	[	Ban	ort No. port No		Page de	Pages		HAY!	NES			laynes Intern 19 West Park		r.	
Rechaungs Nr 391396002-0	8este9d 08/15			Kondenberr P03-03				enis Nr 191 5074	Ì	Astzahl d [ ()		1	Interna				PO Box 9	013		
<del></del>	1					,							rmen ift				como, Indias			_
MAJOR T			k ett tiki	e inio		MAJOR			. N. F. A. (27)	rrano na	r/T	10.2	375 x 0/0		cryption a Deac	ristion Produ	t • Material Bes	derellsong		
		NIO IVI	*CHIV	D INC		Į.			WALL	RESEARCH TIN	iC.	4			304) AL					
458 E 19						1458 E							121-001			TST 4 OV				
NDIANA						INDIA							YNES()					_		
N 46218	USA					IN 462	18 U	SA				t	ADCAP (		-	-	ER 0089	}		
	·····										<del></del>	\$4	00E,S10	00E, EN	110204	3.1.B				
pecification - Spec	Meadon + Spee	iffication							Quantity Urd Mantie Comm Bestelletoco	ender	Questity Shipped Quentitie Expedite									
STM-8-443 R	ov 00el Ni	16625						i PC			E PC	*								
Heat Number						<del></del> .		Charrie	n) Amaineir s	Analoge Ch	imigas + Che	niecho A	nalvie		·					_
Name of the Coults Charge No.	Λİ	뱜	C	(htTe (Ne+Te)	Co	Cr	Cu	Fe	Ma	Mo	Ni	P	Š	Si	Ti	Y	W			T
2650 3 6877	0.18		0.030	3.52	<9,10	21.42	}	4.46	0.28	8.56	60,11	0.006	0.004	8.17	0.29	<u> </u>				1
2650 3 6877	COQNED	Ta	Z2*	Bí	Se.	La	CONCLA	Ph	Mg	Y	Ag	N	Ça.	Al÷Tí	NitCo					Ŧ
2000 2 007/2																				
ertified By • (	Certifie Par	• Beache	inigt Durc	b: Tammy	Shepher	<del>1</del>	4		09/15/03		1	•	<del></del>			<del> </del>				_
ertification Se	pervisor/T	eelinicisi	1	,	-								· · · · .							
		1	/	7							1									
76	hefe	her	g (	)										SEP	1 9 20	03				
	- Shipheral								,											



			ON OF T			RT D'ES		FIE • WER	KSZEUGNIS						FILE CO	PY 2			
Invoice No No. De Facture Rechnungs Nr 391396002-0	Date De C Bestell	datura		Referen Kundent	r Reference see Client sestdiklaten 03297			Report No. Rapport No Zeugois Nr		Pages of Pag Page de Pag Anzahl der Se	es		<u>YNJ</u>			1020 Wes	Internation at Park Ave		
				PU3-	03297		200	030915074		2 Of 4		Inter	<u>rnatio</u>	<u>nal</u>		Kokomo,	Box 9013 Indiana, 4	5902	
Sold Ta • Client •			יו אדו זוי				• Destinataire •		MAGUE			0.255		educt Description	• Description Pr				
MAJOR 1		ND MAC	HINE	INC	-	}			MACHIN	EINC		0.375  x							
1458 E 19							8 E 19TH							2 PANEL					
INDIAN							IÁNAPO					HAYNE	ES(R)	625 ALL	OY PLA	TE -	-		
IN 46218	8 USA					IN ·	46218	USA						RTIFICA			0089		
												_ S400E,S	10001	E, EN 102	204 3.1.E	3			
Specification • Sp.  ASTM-B-443	-							Quantity Quantite Co Bestelle 1 PC	IMmandec	Quantity S Quantitie E Lieferm	xpedice								
Tangle Teer en	Page Temperat	ture • Essai De Ti				Γ	Tradle Ton					<u> </u>							
Ukimare	Zugvers 1% Yield	mch Bei Raum Ti	era p	_	Manie +			Warr	rature • Easti De T n Zugversuch					tore Temperature				rsuch	Ш
Zugfenigkeit	Lion Elect. A 1%		% Elong in % Allong EN % Debnung	%RA		Test Essai Versutá Temp:	Ukimate Zugfestigkeŭ	1% Yield Lim. Elast. A 1% 1% Strieckgrenze	0.2% Yield Lim. Elect. A 0.2% 0.2% Strimbgrouse	% Blong in % Allong EN % Debaung	%RA	Ve	est ssai rauch	Stress Constrainte Spannung	Flours Howes Stunden	% Elong in % Atlang EN % Debaung	% RA % RA		
			2*	<u>.</u>															
133000 PSI		67500 PSI	50 %		(1) (A)				ļ										
			•				ļ				i								
ļ		}											-						
							ĺ		Ì										
			1																
						l										1			
			.		]							]							
											ĺ								
1	ĺ																		
			ļļ			i	!												
					]		İ												
Certified By •			t Durch	: Tamn	sy Shephe	erd .		09/15	5/03 (1)	273902780	)I		- '		····				
ertification 5	Supervisor/T	echnician																	
	4	1																	
7	51.0.	1 2							}										
/ · · · · · ·	my	reign																	
	ľ																		
									'										1

E N		CERTIF	CATIO	NOFTE	STS • R	APPOR'	T D'ESSA	IS CERTIF		SZĘUG								FILE C	OPY 2				
Invaice No No. De Facture Rechnangs Nr	Date I Be	te Entered De Communi stelldatum	de		ustomer Re Reference ( undenbeste	Nent lidaten		Ru; Ze	port Nu. oport No ugals Nr			ages of Pag age de Page zahl der Sei	: 1	<u>H</u> A	AYN	<u>IES</u>			1020 W		Ауелие		
391396002-0	'   '	8/15/03			P03-032	297	}	2003	0915074			3 Of 4		Inte	ernati	<u>ional</u>			PO Kokama	Box 90			
Sold To • Client •								estinataire - Be						<u> </u>			escription :	• Description	Produk 4 Mat				
MAJOR 1			MAC.	HINE	INC		1		L AND I	MAC	HINE	INC		[0.375  x]	-								
1458 E 19							1458 I	E 19TH	ST					SE121-	-001P	-2 PA	NEL	2					
INDIANA	APOLI	S					INDIA	NAPOI	LIS					HAYN	ES(R	) 625	ALL(	OY PL	ATE	-			
IN 46218	US	A					IN 46	218 L	JSA					NADC \$400E,						0089			
pecification • Spe	cification •	Spezifikatio	п				<u> </u>		Quantity (	Ordered	_	Quantity Si	bissed	<b>34</b> 00E,	יטטו כי,	OE, E	IN TUZ	.04 3.1.	D				
ASTM-B-443 I	Rev 00e l	N06625	ı						Quantic Cor Besteller PC		1 PC	Quantitie E: Lieferme		•									
Annesiei Hardness Dureite Recuit	Durett	lardness e Yieilli t Haerte		G	Grain St Frosseur De Korngroe	Grain	,	IGA	Uniformity	C	orrogion J	Rate	Oxidation F	Rute	Charpy Ir	mpuct Test	t		Cr	eep Ruptui	rt		Τ
Geglucht Haerte		Τ	Grain Size	Predominant	Recay, Grain	Unrecry.	ALA	Attack Depth		Con	rassen:	Test	ļ	Touetmes	Toughness	Touvinuess	Toughness	Терг	Stress	Hours	% Elong in	% Elong	_
				Grain Size		Grain %					LEY	Test Method		Avg	i i	2	3	Essai Versuch Teampe	Constrainte Spannung	Reutes Stunden	% Allong EN % Debomog	15 Hrs	
96 HRB			86	ĺ									!		(								(
										İ													
		:				:	}			:													
																					744		
Certified By • Certification St	uperviso	r/Techniq	cian _		Fammy S	Shephero	i		09/15/	/03	(1) 27	3902780	1										
76	Shef	The	iA	5																			

	CERTIFICA	TION OF TESTS • RAPPOR	D'ESSAIS CER	TIFIE • WERKSZEUGN	iis		FILE COPY 2
Invoice No No. De Farture Rechnungs Nr	Date Entered Date De Commande Besteldarum	Custamer Reference Reference Chent Kundenbestdikaten		Report No. Rapport No Zeugals Nr	Pages of Pages Page de Pages Auzahl der Seiten	<u>HAYNES</u>	Haynes International 1020 West Park Avenue
391396002-0	08/15/03	P03-03297		20030915074	4 Of 4	<u>International</u>	PO Box 9013 Kokomo, Indiana, 46902
Sold To • Client • Be			Ship To • Destinata			Product Description •	Description Praduit - Material Beshreibung
MAJOR TO	OL AND M.	ACHINE INC	MAJOR TO	DOL AND MÁCH	HINE INC	$0.375 \times 0/0 \times 0/0$	
1458 E 19T	H ST		1458 E 19T	TH ST		SE121-001P-2 PANEL 2	
INDIANAP	8 E 19TH ST 1458 E 19 DIANAPOLIS INDIANA			POLIS		HAYNES(R) 625 ALLO	Y PLATE -
IN 46218	USA		IN 46218	USA		NADCAP CERTIFICAT	E NUMBER 0089
						S400E,S1000E, EN 1020	04 3.1.B
Specification • Speci	+0216 USA IN +0216			Quantity Ordered Quantite Commandee Bestellemenge	Quantity Shipped Quantitle Expedice Liefermenge		
ASTM-B-443 R	ev 00e1 N06625 1			I PC	1 PC		

This material is free of mercury contamination.

Mill Orders Used: 2739027801 (1 PC)

(A) 1750 °F to 1950 °F

Certifled By • Certifle Par • Bescheinigt Durch: Tammy Shepherd Certification Supervisor/Technician 09/15/03







#### CORRECTED

# Certificate of Conformance EXOTIC METAL TREATING INC.

P03-04902 P.O. #

6234 E. Hanna Avenue • Indianapolis, Indiana

Exotic Metal Treating Inc. hereby certifies that all materials used in the manufacture of parts CONFORMS to the material and/or manufacturing specifications indicated in drawings or specifications as called for on purchase order referenced hereon. Test reports are on file with us or with our suppliers for examination and indicate conformance with the applicable requirements. The parts listed below are processed in accordance with the drawings or specifications called for on referenced purchase order that are current on the date on which the order was accepted. Pertinent details of the work performed are on file at this facility under the process heat number listed hereon.

03-2248 HEAT#

DATE SHIPPED 12-8-03

#### QUANTITY

#### DESCRIPTION

1 PC

#SE121-001P-2 PANEL 2D JOB #64880-2/2

1 PC

#SE121-001P-2 PANEL 2 JOB #64880-15/1

**MATERIAL: INCO 625** 

SOLUTION ANNEALED PER AMS-2774 DATED JULY 1995 1900°F ± 15°F FOR 45 MINUTES ± 5 MINUTES RAPID AIR COOLED TO 1000°F & AIR COOLED.

	•		en			• • • • • • • • • • • • • • • • • • • •		
6						<del></del>		
<del></del>			·	A				
<u> </u>			-1		— <del></del>			_1
		····						
				·				
				···-	****			
	<del></del>					<del></del>		
	<del></del>	<del></del>						
					0: 11 0: 11			
					<del></del>	·		
	·	·····						
		<del></del>	<del></del>					<del></del>
·					·			
N N	<del>-</del>		8	<b>9</b> 8		<del></del>		
	<del>                                     </del>	<del></del>	- 2	N N			<del></del>	
er)		·	<del></del>					<del>                                     </del>
			1	<del>                                   </del>				
	<del> </del>				<del></del>			
	<del></del>							
-			<del></del>					-f
<del></del>			<u></u>	<del></del>	<del></del>			
<del></del>	<del> </del>				<u> </u>	<del></del>		
			<del>                                     </del>					
			<del> </del>			<b>-</b>	.d       1	1 1 1 L
					3 H H	~ <del> </del>	ର୍ଗ   ୟା	
	<del> </del>	·				— :		
		· <del></del>	<del>-{</del>		7	TT (1.2		ارسااا
		<u> </u>		···	·	T > Z	31 131 1	
						+ 4∞		18.3
111	<del> </del>	<del> </del>		- 6	<del></del>	~H ~ ~ ~ ~ ~ ~ ~ ~ ~ ~ ~ ~ ~ ~ ~ ~ ~ ~	<b>1</b>	انماطا
		<del> </del> -	<del> </del>	— <del>—</del> ——————————————————————————————————	- C-1	<b>立 ひ</b> る	21 1 1 1	1. 4.4 1. 48.
			<del> </del>	— <del>[N</del>		∓	2   -   -	
	<u> </u>			<del> </del>	<del></del>	-H- F-5	7 76 1	1 1 1 1 1 1
	<del></del>					++ はを	اد ا <sup>*</sup> الناد	
	18. J.	<del> </del>	<del></del>				2 <b>3 4 1</b>	I ., '1 ≦
	111		<del></del>	<del></del>		117 95	द्रहर्भाभ	8 8 8
<del></del>	7//				<del>                                     </del>	+ # ₹ 5	単門に日東	¥ %  ⊞
<del></del>					<del></del>	EXOTIC METAL TREATING, INC. 6234 EAST HANNA AVENUE • INDIANAPOLIS, IN 46203	COMPANY: MAJEATOOL MATERIAL: PIN: & E 181-001-P-A 2 + & D	ATMOS: 4
	176	<del> </del>				<u> </u>	# Z Z Z	
		· -	<del>- 0</del>			T	1 1 1	1 130
<u> </u>					<del></del>	+1 €8		1274
<del></del>		<del>\</del>				<del> </del>	BACA BACA	નિં  તિ
		<del>\(\daggreen\)</del>					~ [5월 : ] 2	
		11.3	<del></del>		· <del> </del>	<b></b>	2 Pan	Ams (
						+ 22	ું કર્યા પ્ર	6 2 3 9 9
		<del>- // / -</del>	- 53				ا اشا	אי ואי וע
,		111	99	9 5 9 0		<u> </u>	김일대	ائتما ا
<u>' </u>			<del>- 6</del>	<del>100 8</del>	<del> </del>	1 3 S	4 2	一直は頃、
	<del></del>				(7)	<del>1</del> 35	N #	1289
		17.			- 6			1 \$ 15 15
		<del>\</del>	·		99 20 20	Z Z	DATE: 12-5-03 LOAD #: 63-2249 QTY: 2	FURNACE: GF REF. SPEC.: Ams RECORDER: MA
			. 3	<del> </del>		4.1 8.	≰ Q L I	
					77	<del>- [ ]</del>	n in Q 1	1 17 125 125
		<del></del>	111		<u> </u>		-	
			444	<del></del>		<b>1</b>		
			100	(N +1	<u> </u>			
			\ <del>II</del>		1	<del> </del>	<del> </del>	<del> </del> -
			<del></del>	(1)				<del></del> -
				<u> </u>				
				<u> </u>	<del>                                       </del>	<del>  </del>		
	<del></del>				<del>                                     </del>	<del> </del> -	to C	ļ <del></del>
		···	<u> </u>	8 8		100		<del>!  </del>
			<u></u> \	<u>, m</u>				
			<del></del>	<b>*</b>	<del>                                     </del>		8	8 -
				No.	<del> </del> -			
					1			M 56
		<del></del>		<del>\ \</del>		- 6		- 1 - DC
				- No No				<del>}</del>
				<del>  \ \ \ -</del>	<del> </del>	(29)	63.	<u> </u>
					<del></del>	<del>────</del> ────────────────────────────────	<u> </u>	
			7.7	12.0	<del></del>	<del></del>		
				<del></del>				<del></del>
<u>_</u>			<u></u>	<del></del>			1	<del></del>
					- <del> </del>			
					<del></del>	<del> </del>		
					<del></del>	——·-——————————————————————————————————		
				3	-	<del></del>	<del> </del>	
					- V-			
				0 5	H			

					b <sub>3</sub>							
	<del></del>	·						AN STEA				
				<b>9 9</b>				-				
			<u> </u>		***		·	<del></del>				
				- Christian - Chi			***************************************					
**************************************		<u> </u>				en turista i un un un un un en exemple de la compania del la compania del la compania de  compania del la compania del la compania del la compania del la compania del la compania del la compania del la compania del la compania del la compania del la compania del la compania del la compania del la compania del la compania del la compania del la compania del la compania del la compania del la co						
							· · · · · · · · · · · · · · · · · · ·	e Principale de la company				
77.17		LI.										
h		- 4										
			2	N N			·	9				
	ļ		(8				N N	47.20				
			4	में ने			<del>-</del>	सं				
***************************************												
		- 0					0					
						-	0.3					
					<b></b>		-					
								- William				
	- 3	- 4										
				8 0 0				<u> </u>				
				<u> </u>			- 2	<del></del>				
	- N ⊇	8 6 9					7					
	· <del>1 1 1 1 1 1 1 1 1 1 1 1 1 1 1 1 1 1 1</del>											
	<u>a-</u>						·					
	<b>a</b>											
								<del></del>				
	7 3 C D G			<u> </u>				<u>u</u>				
	<u> </u>							<u> </u>				
	9 11	9		86 <b>6</b> 366				<del>2 0</del>				
	88 884 22003 E			w				<u> </u>				
	420	7 S					ļ					
	<u> </u>	ভুম						4 6 7 8				
	9 9 9 9	<del>_</del>						4				
		<u> </u>										
	<u> </u>			<u>а</u> =				- O				
				<u> </u>								
	T U		——————————————————————————————————————	<del></del>			F	<u> </u>				
		1 1										
		<del>                                     </del>	- 63 - 74	6 G				63				
		<del></del>		<del></del>			- T	<del></del>				
		<del></del>				· · · · · · · · · · · · · · · · · · ·						
		<u> </u>		<del>  </del>	<del></del> -							
								— Ü				
		\$ \$		N .								
	***		- 63	N				<b>1 1 1 1 1 1 1 1 1 1</b>				
	***			N 1			Ç.					
	20 0 0 0 0 0 0 0 0 0 0 0 0 0 0 0 0 0 0	\$ \$ \$ \$ \$ \$ \$ \$ \$ \$		N								
	6:01 6:02 6:02 6:02 6:02 6:02 6:02 6:02 6:02	\$ \$ \$ \$ \$ \$ \$ \$ \$ \$ \$ \$ \$ \$ \$ \$ \$ \$ \$		N				\$ \$ \$ \$ \$ \$ \$ \$ \$ \$ \$ \$ \$ \$ \$ \$ \$ \$ \$				
	20 0 0 0 0 0 0 0 0 0 0 0 0 0 0 0 0 0 0	\$ \$ \$ \$ \$ \$ \$ \$ \$ \$						\$ \$ \$ \$ \$ \$ \$ \$ \$ \$ \$ \$ \$ \$ \$ \$ \$ \$ \$				
	6:01 6:02 6:02 6:02 6:02 6:02 6:02 6:02 6:02	\$ \$ \$ \$ \$ \$ \$ \$ \$ \$ \$ \$ \$ \$ \$ \$ \$ \$ \$		8 .								
	6:01 6:02 6:02 6:02 6:02 6:02 6:02 6:02 6:02	\$ \$ \$ \$ \$ \$ \$ \$ \$ \$ \$ \$ \$ \$ \$ \$ \$ \$ \$										

		e <sup>c</sup>	•					
	- 69			<del></del>				
				<u></u>		- 73		
	<del></del>		.1		******************************		**	
	<del></del>		- 61		<del></del>	<del></del>		
	<del></del>		-01			<del>-</del>	Pi	
			-l,	<u> </u>		<del></del>	<del> </del>	
	- <del></del>		5			<del></del>		·
<del></del>	<del> </del>	<del></del>	<del> </del>		·	<del></del>	- N	
***	<del></del>	<del></del>				- <del> </del>	·	
· (X)		<del>-  </del>					<del>                                     </del>	
- 0	<del></del>	· <del>  </del>			- N	41 I	(VI)	
		<del></del>	<del> </del> -	- <del> </del>	<del></del>			
	<del></del>	<del>-</del>	<del></del> -	<del></del>	<del></del>			
-			<del></del>	<del></del>	<del> </del>	<u> </u>		,
			<u> </u>	<del></del>	<del></del>	<del></del>		
				<del> </del>	<del> </del>	<del></del>		
<del></del>	<u> </u>			<u> </u>	<del> </del>		- <del> </del>	
\$ \$	<del></del>				<del></del>	<del></del>	- 3	
<del>100 - 100</del>	<del></del>			-4-	T		ᡛ-— <del></del>	
<del>*</del> <del>*</del>	8	· · · · · · · · · · · · · · · · · · ·		1.0		4 3 5	<del></del>	
	<del> </del>	<del></del>		9	- 0	10		
	<del></del>			<del></del> -			· · · · · · · · · · · · · · · · · · ·	
		<del>                                     </del>		<del> </del>	<del> </del>			-
<del>ग</del> न	<del>-1</del>	<del></del> _	<del></del>	<del>                                     </del>	<del> </del>	<del> </del>	· U	
13	t)		<del></del>	7	- 0	5		
				<del>  - ''</del>		427		
P 10	ω		Ol		N	ω	70	
<del></del>		<del>                                     </del>			<del> </del>	<del>  ``</del>	OI .	
	<del> </del>					<del> </del>	<del></del>	
<del></del>	<del> </del>	<del> </del>	D III				<del></del>	
	<del> </del>	<del> </del>	57				<del> </del>	
	<del> </del>	<del></del>					DEC 1984 288 288 3 CE 6	-
	<del>                                     </del>	<del>                                     </del>	2 <b>6</b> <b>6</b> 3	<del></del>				
	1.	<del> </del>	<del>- X</del> -	<del></del>	<del></del>			
			<u> </u>	<del></del>	<del> </del>	<u> </u>		
8 A	- 00 - 0			100	<del> </del>	<del> </del>	- u	
<u> </u>			· · ·		8	8		
<u> </u>						<del>                                      </del>	<u></u>	
	<del></del>	<del> </del>			1	<del>  [ ]   </del>		
	···	<del> </del>			·	†	··········	
	<del></del>	<del>╬┈┈┈</del> ╌┈┼						
	<del> </del>	<del> </del>	<del>, , , , , , , , , , , , , , , , , , , </del>					
		<del> </del>				L		
P3 P4		† <del>  </del>	<del></del>				- 20	
	— <u>m</u>					D		
<del></del>				<u></u>	——————————————————————————————————————	<del>                                      </del>		
D D				-	<del></del>	<del> </del>		
						<del> </del>		
						<del> </del>	<del></del>	<del> </del>
		<del> </del>					<del></del>	
		<del> </del>		<u>`</u>				<del> ( - )</del>
	<del></del>	1		<del></del>				<del> </del>
		·· <del></del>		··				
						<del></del>		<del>#}</del>
		<del>┣</del> ┈┈┈╃			· · · · · · · · · · · · · · · · · · ·		- 38	
10	N				10		- 5 <u>\$</u>	#/
9	N-		10	2	10 0	-  -  -		
1290	9			1500	10	1		#
1290	¥ -		10	72	10	2 2 2 2 2 2 2 2 2 2 2 2 2 2 2 2 2 2 2 2		
	8			7	10	1299		#
	N 9				10	N V		#
	99				9	N S		
	99				10	N V		
	99		7	2	99	N		
3 3	99		7		99	No.		<del>II -</del>
9	9				9	9	6	
	99		77 - 77		99	2	6	-
	99		7		99		6	
	3		77 - 77			299	6	
	9		77 - 77			7	6	
			77 - 77				6	
			77 - 77			N	6	
			77 - 77				6	
			77 - 77				6	
	12 72		77 - 77	P N			6	
			77 - 77	LA N	E DO		6	
	12 72		77 - 77	P N			6	
	12 72			LA N	E DO		6	
	12 72			LA N	E DO		6	
	12 72			LA N	E DO		6	
	12 72			LA N	P 3 1 1 1 1 1 1 1 1 1 1 1 1 1 1 1 1 1 1		6	
	12 72			LA N	E DO		6	
	12 72	→ N O		LA N	P 3 1 1 1 1 1 1 1 1 1 1 1 1 1 1 1 1 1 1		6	
	12 72			LA N	P 3 1 1 1 1 1 1 1 1 1 1 1 1 1 1 1 1 1 1		6	
	12 72			LA N	P 3 1 1 1 1 1 1 1 1 1 1 1 1 1 1 1 1 1 1		6	
	12 72			LA N	P 3 1 1 1 1 1 1 1 1 1 1 1 1 1 1 1 1 1 1		6	
	12 72			LA N	P 3 1 1 1 1 1 1 1 1 1 1 1 1 1 1 1 1 1 1		6	
	12 72			LA N	P 3 1 1 1 1 1 1 1 1 1 1 1 1 1 1 1 1 1 1		6	
	4			LA N N S			6	
	12 72	i N ⊙		LA N	P N N S		6	
		i N 0		P N N N	Ε Ν Ν Δ Ν Δ Ν Δ Ν Δ Ν Δ Ν Δ Ν Δ Ν Δ Ν Δ		6	
				LA N N S	P N N S		6	

A STATE OF THE SECOND SECOND

	- 3	45	-
			<u> </u>
24			
- 3			- II
	<del></del>		4
	_		- <u>+</u>
		5	: E.
	100		
	<del></del>		<del></del>
		<del></del>	<del></del>
	<del></del>	- F ( )-	<del></del>
			<del></del>
			1
	1,3		
	<del>  /6 /</del>	*	
	100		<del> </del>
	71 7		<del> </del>
<del>- 7/</del>	#- <del></del>		
<del>``//</del>	<b>/</b>		
- 19 <del>6 1969</del>	10	- 1.1	
171			T'
1/2			7
1//8			n
7 17 17 .	<del></del>		
	<del> </del>		to
111 8		-	
111 6			6
	25 20	89	
<del>/ /                                    </del>	+	<u>_</u> _	<del></del>
			<u> </u>
7			<del>]</del>
			<del></del>
<u> </u>			70
	<del> </del>		4
	- <del> </del>		<del>*</del>
	- E		<del> </del>
			L
	<del> </del>		
	<del></del>		E
	┪┈┈╌		<del></del>
			<b>2</b>
	<del></del> -	11%	
	- <del> </del>		<u> </u>
	- <del></del>		<u>z</u>
100 100	F0 G		<del></del>
<u> </u>	<u> </u>	-	2
·			7
<del>-</del>			
······	·		****
<u> </u>	†	~	
5	I	dia merena yang dia meren	transport and tr
<del>-</del>	i		
<del></del>	<del></del>		
	<b>†</b>	****	······································
	I	···	ويدويوسد . د د د او خواند دده <del> سد</del> ام د د
	ļ		
	ļ		
	f ·		
	1Far	اجر	
		Ę	
<u> </u>		N	13
, id	45°	<b>.</b>	
N.			
<u> </u>		. –	
		- 114	
7		Section of the sectio	
		Non-state of the s	
		The state of the s	
77			
7			



Page: 90 Date: 04/15/04 User ID: DURHAM

Quality Assurance Documentation for Part ID: SE121-001P-2 PANEL 2 - Item: 175

Workorder: 64880/1-0 Sub:15 Op:31

	D	rawing ID: SE121-001P Rev: 0	INSPECTION INS	TRUC	TIONS	I	RESULTS	INS	PECTED	BY	
SHEET	ZONE	CHARACTERISTIC	GAGE/EQUIP	BY	SAMPL	SER#	DATA/REMARKS	INSP	VERFD	AUDIT	
*				QA		VISUAL	GOOD	085			A
Ì	j	VERIFY HEAT TREAT CERTIFICATION						j	j		ĺ
		AND FURNACE CHART COMPLY WITH									
(10)		MTM PURCHASE ORDER REQUIREMEN						01-16-0			



Page: 91 Date: 04/15/04 User ID: DURHAM

Quality Assurance Documentation for Part ID: SE121-001P-2 PANEL 2 - Item: 176

Workorder: 64880/1-0 Sub:15 Op:35

	D	rawing ID: SE121-001P Rev: 0	INSPECTION INS	TRUC	TIONS	F	RESULTS	INS	PECTEL	) BY	]
SHEET	ZONE	CHARACTERISTIC	GAGE/EQUIP	BY	SAMPL	SER#	DATA/REMARKS	INSP	VERFD	AUDIT	
*				QA		J-1165	UNDER 1.01	085			A
		MAGNETIC PERMEABILITY OF ANNEAL							İ	İ	ĺ
(10)		1.01 MAX						01-16-0			



Page: 92 Date: 04/15/04 User ID: DURHAM

Quality Assurance Documentation for Part ID: SE121-001P-2 PANEL 2 - Item: 177

Workorder: 64880/1-0 Sub:15 Op:40

	D	rawing ID: SE121-001P Rev: 0	INSPECTION INS	STRUC	TIONS	F	RESULTS	INS	PECTED	BY	
SHEET	ZONE	CHARACTERISTIC	GAGE/EQUIP	BY	SAMPL	SER#	DATA/REMARKS	INSP	VERFD	AUDIT	
1*				MFG		J-642	.094" NOGO	407	363	1	A
(10)		.094" Max Gap (Part Surface To gauge)		QA				01-20-0	01-20-0		İ

4880 PI	PPL NCSX	PVVS INSI	PECTION REC	ORD		Inspecti	Inspection Drawing Number: SE121-001P-1MTM Rev: 0B					
		med Panel	Interpass (f			ral welding After welding Port			Final Insp			
art#/F	enei#: Si	E121-00/#2		Gage/St	d S/N(s):	J-1009	J-1165	J-1180	Date of Ins	pection:	02/09/2004	
oint	Profile	Material	Magnetic	Surface	Inspector	Point	Profile	Material	Magnetic	Surface	Inspector	
lumber	Deviation	Thickness	Permeability	Finish	initials	Number	Deviation	Thickness	Permeabili	tFinish	Initials	
1	0.050	0.402	<1.01	31.2		44	0.02	0.380	<1.01	34.3	MITTEL	
2	0.045	0.407	<1.01	48.8	0437	45	0.02	0.379	<1.01	55.6	(46)	
3	0.045	0.412	<1.01	39.2		46	0.03	0.378	<1.01	28.4		
4	0.030	0.412	<1.01	24.8		47				$\nearrow$		
5	0.025	0.405	<1.01	50.4		48	0.045	0.377	<1.01	36.4		
6	0.015	0.399	<1.01	57.6		49	0.035	0.404	<1.01	32	O.	
7	0.010	0.399	<1.01	25.6		50	0.045	0.384	<1.01	55.6		
8	0.015	0.395	<1.01	44		51	0.060	0.389	<1.01	24.4		
9	0.020	0.395	<1.01	56		52	0.045	0.380	<1.01	37.6		
	0.025	0.402	<1.01	52		53	0.040	0.376	<1.01	37.6	+	
	0.030	0.397	<1.01	50.4	<b></b>	54	0.020	0.393	<1.01	35.2	(M7M)	
12	0.030	0.391	<1.01	48.8	<del>                                     </del>	55	0.065	0.393	<1.01	41.2		
13	0.035	0.389	<1.01	50	<b></b>	56			$\geq \leq$	$\geq \leq$		
14	0.040	0.387	<1.01	42.4	<del>  </del>	57	25	$\geq \leq$	$\geq \leq$	$\sim$		
15	0.046	0.386	<1.01	38	<del> </del>	58	$\geq \leq$			25		
16	0.050	0.385	<1.01	34.4		59	$\geq \leq$	$\leq$				
17	0.030	0.383	<1.01	48	<b>↓</b>	60	$\leq$	$\geq \leq$		$\leq$	425	
18	0.020	0.381	<1.01	40.4	<del>                                     </del>	61						
19	0.015	0.380	<1.01	35.2	<del>                                     </del>	62						
20	0.020	0.378	<1.01	38.8	<del>                                     </del>	63						
21	0.015	0.378	<1.01	37.2	<del>                                     </del>	64						
22	0.015	0.385	<1.01	60.8	1	65 66						
23 24	0.020	0.386	<1.01	50.4	<del>                                     </del>	67						
2 <del>4</del> 25	0.030	0.386	<1.01	43.6 41.6	<del>                                     </del>	68			>			
	0.035	0.384	<1.01	60.4	<del></del>	69	+ >	$\leftarrow$			+==	
26		0.384	<1.01		<del>  </del>	70			$ \Leftrightarrow $			
27 28	0.050	0.385 0.382	<1.01 <1.01	45.2 47.6	<del>  </del>	70						
29	0.060	0.382	<1.01 <1.01	84.8	<del>                                     </del>	72				$\Leftrightarrow$		
30	0.060	0.381	<1.01	51.6	<del>  </del>	73				$\leftarrow$		
31	0.055	0.381	<1.01	43.2	1	74			$\leftarrow$	$\leftarrow$	+==	
31	0.060	0.381	<1.01	43.8	<del>                                     </del>	75		$+ \Leftrightarrow$	$\Leftrightarrow$	$\leftarrow$		
33	0.070	0.383	<1.01	31.2	<del>  </del>	76	$\leftarrow$	$+ \bigcirc$		$\leftarrow$	$+ \bigcirc$	
34	0.065	0.361	<1.01	49.6	<del>                                     </del>	77	$+ \bigcirc$					
35	0.066	0.381	<1.01	50.8	+	78			$+ \bigcirc$			
36	0.040	0.382	<1.01	37.2	+	79					$+ \bigcirc$	
37	0.040	0.381	<1.01	51.6	<del>                                     </del>	80						
38	0.030	0.361	<1.01	41.6	<del>                                     </del>	81						
39	0.020	0.381	<1.01	34	<del>  </del>	82					$+ \bigcirc$	
40	0.025	0.382	<1.01	34	<del> </del>	83						
41	0.020	0.361	<1.01	33.6	一天	84						
42	0.015	0.380	<1.01	30	(35)	85						
43	0.015	0.379	<1.01	26.8		86	-		$+ \bigcirc$	$+ \bigcirc >$		



Page: 93 Date: 04/15/04

Date: 04/15/04 User ID: DURHAM

Quality Assurance Documentation for Part ID: SE121-001P-2 PANEL 2 - Item: 179

Workorder: 64880/1-0 Sub:15 Op:70

	Drawing ID: SE121-001P Rev: 0		INSPECTION INS	TRUC	TIONS		RESULTS	INS	PECTED	BY	
SHEET	ZONE	CHARACTERISTIC	GAGE/EQUIP	BY	SAMPL	SER#	DATA/REMARKS	INSP	VERFD	AUDIT	]
*				QA		J-1165	<1.01	854			A
(10)		Magnetic Permeability 1.01 Max		j				02-09-0			Ĺ
*				QA		J-1180	FROM WITHIN TO 65 R	854			R
ĺ	İ	32 MICRO-INCH SURFACE FINISH		j			A	j			ĺ
(20)		(INTERIOR (CONCAVE) SIDE)						02-09-0			
*		(g   .094")		QA		J-1149	<.094	854			A
(30)		.094" Max Gap (Part Surface To gauge)				MTMFX2904		02-09-0			j



Page: 94 Date: 04/15/04 User ID: DURHAM

Quality Assurance Documentation for Part ID: SE121-001P-2 PANEL 3 - Item: 180

Workorder: 64880/1-0 Sub:16 Op:10

	Drawing ID: SE121-001P Rev: A		INSPECTION INS	TRUC	TIONS		RESULTS	INS	PECTED	BY	
SHEET	ZONE	CHARACTERISTIC	GAGE/EQUIP	BY	SAMPL	SER#	DATA/REMARKS	INSP	VERFD	AUDIT	
*				QA		J-1165	<1.01	363			A
j i		Magnetic Permeability 1.0 Max.		j	j j			İ			ĺ
(10)		(Panel Blank)						02-11-0			
*				QA		J-160	.381	085			A
j i		.375 (+.040/-0)		ĺ	j j						İ
(20)		(Panel Blank)						10-02-0			ĺ
*				QA		VISUAL	GOOD	085			A
j i		SURFACE FINISH:			j j			İ			ĺ
j		SMOOTH, CLEAN, NO HEAVY SCRAPES,		j	j j			İ	İ		ĺ
	PITS, OR GOUGES			Ì							
(30)		(Panel Blank)						10-02-0			

			TION OF			D'ESSAIS			KSZEUGN						FI	LE COPY			
Invoice No No. De Facture Rechnungs No	Date Er Duie De Co Bestelle	ommende		Customer R Reference Kundenbest	Client		Rap	ort No. port No goly Nr		Pages of Page de Anzahl di	Pages		HAY	<u>NES</u>			laynes Interi 20 West Par		
391396003-0	08/1:			P03-03				915037		10			Internat	tional			PO Box 9		
id To • Client • E	i estellaranschri	Ít				Ship To a Dep	inataire • Be	telmenge		<u> </u>					ription • Desc		korno, Indía It • Material Be		
<b>1AJOR T</b>	OOL A	ND M.	ACHIN.	E INC		MAJOH			MACH	INE IN	IC	0.3	75 x 0/0	x 0/0	•	•		-	
458 E 19	TH ST					1458 E	19TH S	ST				SE	121-001	P-2 PAN	NEL 3				
NDIANA	POLIS					INDIA	NAPOI	JS				HA	YNES(I	R) 625 A	ALLOY	PLATI	3 -		
N 46218	USA					IN 462	18 U	SA				NA	DCAP (	CERTIF	<b>ICATE</b>	NUME	BER 008	9	
												S40	00E,S10	00E, EN	10204	3.1. <b>B</b>			
ecification • Spec	ification + Spea	dikation					·		Quantity Orde pantit Comma Bostellemeng	ndee	Quantity Shipped Quantitie Expedies Liefermen								
STM-B-443 F	tev 00e1 N0	06625 1						1 PC			1 PC	-							
leat Number								Chemica		Analyse Ch	imágas • Che	mische A	nalyse			_			
Charge Nr	A)	В	C.	Cb+Ta (Nb+Ta)	Co	Cr	Сп	Fe	Mn	Mo	Ni	P	S	Si	Ti	V	W		
£650 3 <del>68</del> 77	0.18	<u> </u> 	0.030	3.52	<0.10	21.42		4.46	0.28	8.56	60.11	0.006	0.004	0.17	0.29				
	Ch(Nh)	Ta	Zr	Bi	Se	La	D+N-CB-09	Pb	Mg	Y	Ag	N	Ca	Al+Ti	Ni+Co		<u> </u>		
650 3 6877		14	Zi Zi	В	- St	1.8		10	Mg	1	Ag	IN IN	C/d	Ziv II	NITEO		1		
							}												
ertified By • ( ertification S				h: Paul Gu	est				09/15/03						<b></b>				
		_	_ ,																ing. Vije
$\nu$	() {	/ (	71	امست															:
Yaw		' ×	Ju	بمتحو	Į										•	ACD 1	^ ^-	:	
•	-	`			•						l				. :	SEP 1	9 2003		
															U 11				:
														ļ		8	0006 EVENDENI DESER 9/22/	hu	jo .
			THE DATA COSTA	UNED REPRETS WER	EORI AINED FO	M SAMPLES CONSID	REPLOCERS	SSECTATIVE OF THE SCHEPSESSECTATES FIRENCE ZUGICUNE	E PRODUCTRING TO	и каральти явиема	non and sales field field	LIN TARRESPOND			1 P CUZAGE LINE FACE	THE PERSON NAMED IN COLUMN	,	11W-	리 스타

						RT D'ESS		FIE • WERK				FILE COPY 2
Invoice No No. De Facture Rechnungs Mr 391396003-0	Bestelk	ommande datum		Referen Kundenb	Reference re Client estdlidaten 03297		P	Report No. Lapport No Leugnis Nr 030915037		Pages of Pages Page de Pages nzahl der Seit 2 Of 4	,	HAYNES Haynes International 1020 West Park Avenue PO Box 9013 Kokomo, Indiana, 46902
old To • Client •	<u> </u>					Chin To	Destinataire •	Restellmenge				Product Description • Description Produit • Material Bestreibung
		" ND MAC	HINE	INC					MACHIN	E INC		$0.375 \times 0/0 \times 0/0$
458 E 19		171110	111111	, 1110			E 19TH					SE121-001P-2 PANEL 3
NDIANA						1.	IANAPO					HAYNES(R) 625 ALLOY PLATE -
N 46218							46218					NADCAP CERTIFICATE NUMBER 0089
N 40216	USA					1134 2	+0216	USA				\$400E,\$1000E, EN 10204 3.1.B
pecification • Spe	ecification • Sper	rifikation				_l		Quantity Quantité Co Besielle	munaudee menge	Quantity Sh Quantitie Ex Lieferme	pedice	3400E,B1000E, EN 10204 3.112
STM-B-443	Rev 00e1 N	06625 T						1 PC	l Po	2		
Tensile Test at	Room Temperat	ture • Essal De Tr	action A To	ensp. Amb	• stnaž		Tensile Test a		rature + Essai De T n Zagyersuch	ruction A Hie.	Тегар.	Stress Rapture Temperature • Essai A Charge De Rupture Zeitstandversuch
L'Idroate Zogfestigkeli	1% Yield Lim. Blast. A 1% 1% Strieckgrenze	such Bei Raum Te 0.2% Yield Lim: Elast. A 0.2% 0.2% Strickgrenze	mp. % Blong to % Allong EN % Debnung	%RA %RA		Test Essei Versuch Temp:	Liftimate Zngfestigkeit	1% Vield Lim. Elast. A 1% 1% Strienkgrenze	D.2% Yield Lim. Shart. A 0.2% 0 2% Sprice/grenze	% Blong in % Allong EN % Delanung	%RA %RA	Test Stress Hours % Bhought % RA Bases Constrainte Hours % Alloog Versuch Spannung Stendern % Obehrung Temp:
			2*									
133000 PS1		67500 PSI	50 %		(1) (A)			09/1	5/03 (1)	273902780	13	
ertification			,, 20 th CII						(1)			
Par	l E	), 2	Ju	o Z	+							

	CERTIF	ICATIO	N OF TE	STS • R/	APPORT	D'ESSAI	S CERTIFI	E • WERKS	SZEUG	NIS							FILE CO		f_a_r =1	-mal		
Involce No No. De Facture Rechnungs Nr 391396003-0	Date Entered Date De Commun Bestelkbatum 08/15/03		C	ostomer Rel Reference C undenbesid PO3-032	lerence Bent Udaten		Repe Rapi Zeuj	ert No. port No gals No 191 5037		Pag Pa Ana	ges of Page ige de Page ahl der Seid 3 Of 4			YN rnati				1020 Wes PO :	Box 901:	уепце 3		
																serintina 4	Description I	Kokomo, roduit • Mate	maiana, rial Bestre	40902 ibung		—
MAJOR T	estellaranechrift OOL AND	MAC	HINE	INC		MAJO	R TOOI	L AND N	иасн	IINE	INC		0.375 x	: 0/0 x	0/0					_		
1458 E 197						1458 E	19TH S	ST					SE121-	001P	-2 PA	NEL :	3					
INDIANA						INDIA	NAPOL	JS					HAYN	ES(R	625	ALLC	Y PLA	ATE	-			
IN 46218						I — ·	218 U					ŀ	NADC	AP C	ERTI	FICA?	TE NU	MBER (	0089			
IN 40218	USA					111 40.	210 0	D21					S400E,									
	litration • Spezifikation					·		Quantity C Quantle Cor Bestellen	nta kuqes		Quantity Si Juantitie Er Lieferme	pedice										
Annesled	Aged Hardness	· 1		Grain St			IGA	Uniformity		orro <b>ales</b> P	late	Oxidation Ra	te	Charpy I	mpact Test		<del></del>	Cre	ep Ruptun	<del></del>		Γ
Hardness Durette Recuit Gegineht Hacrie	Durette Vitilli Gealtert Haerte	Vitilli Grasseur De Grain						<u></u>		-		Toughness	Toughorss	Tonghness	Tonghitess	Test	Stress	Hours	% Elong In % Asiong EN	% Elong (	+	
		Grain Siz		Reery, Grain	Unrecry. Grain %	ALA	Ausck Depth			nosion	Test Method		Avg	1 1000Bmmss	2	3	Espai Versech Temp:	Constrainte Spannung	Heures Stunden	% Asiong EN % Dehmang	15 Hirs	
96 HRB		8/6	ļ	<u> </u>	<del>                                     </del>	-	_	+	<u> </u>	IPY	+		<del></del>				<u> </u>					(1)
								09/1:	56/32	lava	7390278											
	Certifie Par • Be apervisor/Tech		șt Durch:	Paul Gu	est			V <del>9</del> /1.	3/(13	(1)2	/J742/G	, ,								•		
Pau	l 0.	2	Jus	25														(William)	)	103		

invoice No No. De Enciera Rechauppt Nr 391396003-0	Date Estered Date De Commande Bestelklature 08/15/03	FION OF TESTS - RAPPOR' Costoner Reference Reference Client Kunderbesidisties P03-03297	Rej Rej Zes	(R = WERRSZEX)GN part No. pport No. agais Nr (091 503 7	IN Pager of Pages Page the Pages Assembled of Selfen 4 Of 4	HAYNES International	PILE COPY 2 Haynes International 1020 West Park Avenue PO Box 9013 Kokono, Indiana, 46902
MAJOR TO 1458 E 19T INDIANAP IN 46218	OL AND MA H ST	ACHINE INC	1458 E 19TH INDIANAPO	L AND MACE ST	IINE INC	0.375 x 0/0 x 0/0 SE121-001P-2 PANEL 3 HAYNES(R) 625 ALLO NADCAP CERTIFICAT S400E, S1000E, EN 1020	Y PLATE - E NUMBER 0089
	ntion « Specification » Specification  4-B-443 Rev QQe1 NO6625 1			Quantity Ordered Quantic Contracte Bestellemongs 1 PC	Quantity Shipped Quantitle Expedies Lieigneege		

Certified By . Certific Par . Bescheinigt Durch: Paul Guest Certification Supervisor/Technician

This material is free of mercury contamination. Mill Orders Used: 2739027801 (1 PC)

(A) 1750 °F to 1950 °F

09/15/03







#### CORRECTED

# Certificate of Conformance **EXOTIC METAL TREATING INC.**

Certificate 46687

Vendor Code 0013

6234 E. Hanna Avenue • Indianapolis, Indiana P03-04564 P.O. #

Exotic Metal Treating Inc. hereby certifies that all materials used in the manufacture of parts CONFORMS to the material and/or manufacturing specifications indicated in drawings or speciffications as called for on purchase order referenced hereon. Test reports are on file with us or with our suppliers for examination and indicate conformance with the applicable requirements. The parts listed below are processed in accordance with the drawings or specifications called for on referenced purchase order that are current on the date on which the order was accepted. Pertinent details of the work performed are on file at this facility under the process heat number listed hereon.

HEAT# 03-2122

DATE SHIPPED 11-10-03

**QUANTITY** 

DESCRIPTION .

1 PC

#SE121-001P-2 PANEL 3 JOB #64880-16/1

MATERIAL: INCO 625

SOLUTION ANNEALED PER AMS-2774 DATED JULY 1995 1900°F ± 15°F°FOR 45 MINUTES ± 5 MINUTES RAPID AIR COOLED TO 1000°F & AIR COOLED.

(Title)

		W 9420						
2	<u> </u>	T	~~~~	T		***		488
	1		5	-		<u> </u>	.1	1
<del></del>		<del> </del>	+	- <b>69</b> 1/7	10		1	1
<u> </u>	<del></del>	·	<u></u>	4		Jet .		
<u> </u>	<del></del>			- 8	7 60	T		<del></del>
		4	L	7	· · · · · · · · · · · · · · · · · · ·	·	· <del>  </del>	<u> </u>
	<b>_</b>	1		T	<del></del>	† ·	<b>+</b>	<del> </del>
	L	1		T		·· <del> </del>	<del></del>	
			·	· <del>  · · · · · · · · · · · · · · · · · ·</del>				
		I	~ <del>*</del>	****	<del> </del>	<del>[**</del>	F	
		T		·	<del> </del>	·		
		1	<del></del>		<del></del>		1	I
	<del> </del>			· <b></b>		.or	1	OC.
	<del></del>	<del></del>	<del></del>	· <b></b>	<del></del>	<u> </u>		4
	<del></del>	·····	<del></del>			<u> </u>		<u> </u>
	<del></del>		<u> </u>			G-	T~	<u> </u>
	<del> </del>	<del></del>	<u> </u>					(E
<del></del>	<del></del> -				1			10.
	<del> </del>	<u> </u>			<del></del>	——————————————————————————————————————		<del> </del>
<u></u>	<u> </u>						· <del></del>	
4 <del></del>	<del></del>				<del> </del>			<del></del>
					<u> </u>	<del> </del>	<del> </del>	<del> </del>
<del>1 - 1</del>			4.4		<del>                                     </del>	<del> </del>		<del></del>
* **			<del> </del>		<del></del>	<del> </del>		<del></del>
			1	<del> </del>	<del> </del>	<del> </del>		<del>  -,</del>
	I		· · · · · · · · · · · · · · · · · · ·	<del> </del>	<del> </del>	<del> </del>	- <del> </del>	<del> </del>
		1	<del></del>	<del>                                     </del>	<del> </del>	<del> </del>	<del>+</del>	<del> </del>
	1	1	<del></del>	<del> </del>			<u> </u>	
		T	<del>                                     </del>	+ <del></del>	<del> </del>	<del>                                     </del>		
		<del> </del>	<del> </del>	<del> </del>	<del></del>	<b>_</b>	<del></del>	<u> </u>
	<del> </del>							
-		<del></del>	<del> </del>	<del> </del>		<u> </u>		I⊒
		<del></del>	<del>                                     </del>	<del> </del>		البها		
		<del> </del>	ļ	<u> </u>		<u> </u>	T	I
		·····		L.	1.	T	T	~~~~~~~~~~~~~~~~~~~~~~~~~~~~~~~~~~~~~~
<del></del>		ļ	<del></del>	L		<b>—</b>	T	TT
<del></del>					T		¬	7.5
						12	<del> </del>	
				1		<del>-</del>	†~·~	
			1	T		<del></del>		
		0		I		5		<u> </u>
2			. 6	T		Par		<del></del>
8		<del></del>	\$	, S	6 6		<u> </u>	
L0			- X		<del>                                     </del>		<del></del>	01
1			7	<del> </del>		#10		<del></del>
				<del></del>	<del> </del>	<del>/ 5</del>		
					<del> </del>	<del> </del>	<u> </u>	
						· <del>-</del>		
	· · · · · · · · · · · · · · · · · · ·			<del></del>		رين مرسد در دادانت		
				<u> </u>	<del></del>	- 00		
			1	. ~		1		
						<del></del>		
			(2)		15,			
4			9		45			
			<u> </u>				***	
4			950			· · ·	***	
4			<u> </u>				- *	
4			<u> </u>				***	
4			<u> </u>					
4			<u> </u>				8	
4			<u> </u>					
							***	
							9	
							9	
							DRG	
							DRG	
							999	
							999	
							999	
						2000 2000 2000 2000 2000 2000	00	ru .
						2000 2000 2000 2000 2000 2000	00	N .
						2000 2000 2000 2000 2000 2000 2000 200	00	N .
						2000 2000 2000 2000 2000 2000 2000 200	00	N .
***			3			H 344 B 550 B 500	44 44 60 60 60 60 60 60 60 60 60 60 60 60 60	3 3 2 Z
			3			H 344 B 550 B 500	44 44 60 60 60 60 60 60 60 60 60 60 60 60 60	3 3 2 Z
***				8		P	44	N .
***				8		P	44 44 60 60 60 60 60 60 60 60 60 60 60 60 60	8 7 2 2 2
***				20 80 80 80		P	44	7 7 7 7
***			3	8		P		N .
***				8860		P	44	C Z Z
### ### ### #### #####################				8860	11 TT		\(\frac{\partial}{\partial}\)	
### ### ### #### #####################					11 TT		\(\frac{1}{2}\)	
### ### ### #### #####################					11 TT		\(\frac{1}{2}\)	
### ### ### #### #####################			39	30 110 2 2 111	3 3 4 2 4 4 5 5 5 5 5 5 5 5 5 5 5 5 5 5 5 5	7 NOU 2003		\(\frac{\partial}{\partial}\)
***				386 2 2 3 3 4 6 6 6 6 6 6 6 6 6 6 6 6 6 6 6 6 6	11 TT	7	\(\frac{1}{2}\)	
### ### ### #### #####################			39	30 110 2 2 111	3 3 4 2 4 4 5 5 5 5 5 5 5 5 5 5 5 5 5 5 5 5	NOU 2003		\(\frac{\partial}{\partial}\)
### ### ### #### #####################			39	30 110 2 2 111	3 3 4 2 4 4 5 5 5 5 5 5 5 5 5 5 5 5 5 5 5 5	H		\(\frac{\partial}{\partial}\)
### ### ### ### #### #################			39	30 110 2 2 111	3 3 4 2 4 4 5 5 5 5 5 5 5 5 5 5 5 5 5 5 5 5	7 NOU 2003		\(\frac{\partial}{\partial}\)
### ### ### #### #####################			39	30 110 2 2 111	3 3 4 2 4 4 5 5 5 5 5 5 5 5 5 5 5 5 5 5 5 5	7 NOU 2003	2 P P P P P P P P P P P P P P P P P P P	\(\frac{\partial}{\partial}\)
### ### ### ### #### #################			39	30 110 2 2 111	3 3 4 2 4 4 5 5 5 5 5 5 5 5 5 5 5 5 5 5 5 5	M	2 P P P P P P P P P P P P P P P P P P P	\(\frac{1}{2}\)
### ### ### ### #### #################			39	30 110 2 2 111	3 3 4 2 4 4 5 5 5 5 5 5 5 5 5 5 5 5 5 5 5 5	NOU 2003	2 P P P P P P P P P P P P P P P P P P P	
			39	30 110 2 2 111	3 3 4 2 4 4 5 5 5 5 5 5 5 5 5 5 5 5 5 5 5 5	HILL HILL SERVICE SOURCE STATE OF THE SERVICE STATE	2 P P P P P P P P P P P P P P P P P P P	\(\frac{1}{2}\)
\$ \$ \$ \$ \$ \$ \$ \$ \$ \$ \$ \$ \$ \$ \$ \$ \$ \$ \$			4 4 4 4 4 4 4 4 4 4 4 4 4 4 4 4 4 4 4	438 TTC 2	43.0 Tic. H.	T NCC 2883	100 - 100 -	K C
\$ \$ \$ \$ \$ \$ \$ \$ \$ \$ \$ \$ \$ \$ \$ \$ \$ \$ \$			4 4 4 4 4 4 4 4 4 4 4 4 4 4 4 4 4 4 4	438 TTC 2	43.0 Tic. H.	T NCC 2883	100 - 100 -	K C
			39	30 110 2 2 111	3 3 4 2 4 4 5 5 5 5 5 5 5 5 5 5 5 5 5 5 5 5	T NCC 2883	100 - 100 -	K C
\$ \$ \$ \$ \$ \$ \$ \$ \$ \$ \$ \$ \$ \$ \$ \$ \$ \$ \$			4 4 4 4 4 4 4 4 4 4 4 4 4 4 4 4 4 4 4	438 TTC 2	43.0 Tic. H.	PROBE TO LANGE TO LAN	100 - 100 -	
\$ \$ \$ \$ \$ \$ \$ \$ \$ \$ \$ \$ \$ \$ \$ \$ \$ \$ \$			4 4 4 4 4 4 4 4 4 4 4 4 4 4 4 4 4 4 4	438 TTC 2	43.0 Tic. H.	PROBE TO LANGE TO LAN	FGA 1 0 0 0 0 0 0 0 0 0 0 0 0 0 0 0 0 0 0	Z Z Z Z Z Z Z Z Z Z Z Z Z Z Z Z Z Z Z
# # # # # # # # # # # # # # # # # # #			4 4 4 4 4 4 4 4 4 4 4 4 4 4 4 4 4 4 4	438 TTC 2	43.0 Tic. H.	PROBE TO LANGE TO LAN	24 C C C C C C C C C C C C C C C C C C C	
# # # # # # # # # # # # # # # # # # #			4 4 4 4 4 4 4 4 4 4 4 4 4 4 4 4 4 4 4	438 TTC 2	43.0 Tic. H.	PROBE TO LANGE TO LAN	24 C C C C C C C C C C C C C C C C C C C	Z Z Z Z Z Z Z Z Z Z Z Z Z Z Z Z Z Z Z
# # # # # # # # # # # # # # # # # # #			4 4 4 4 4 4 4 4 4 4 4 4 4 4 4 4 4 4 4	438 TTC 2	43.0 Tic. H.	SS OF STATE	20 0 0 0 0 0 0 0 0 0 0 0 0 0 0 0 0 0 0	
\$ \$ \$ \$ \$ \$ \$ \$ \$ \$ \$ \$ \$ \$ \$ \$ \$ \$ \$			4 4 4 4 4 4 4 4 4 4 4 4 4 4 4 4 4 4 4	438 TTC 2	43.0 Tic. H.	SS OF STATE	20 0 0 0 0 0 0 0 0 0 0 0 0 0 0 0 0 0 0	
\$ \$ \$ \$ \$ \$ \$ \$ \$ \$ \$ \$ \$ \$ \$ \$ \$ \$ \$			4 4 4 4 4 4 4 4 4 4 4 4 4 4 4 4 4 4 4	438 TTC 2	43.0 Tic. H.	SS OF STATE	20 0 0 0 0 0 0 0 0 0 0 0 0 0 0 0 0 0 0	
\$ \$ \$ \$ \$ \$ \$ \$ \$ \$ \$ \$ \$ \$ \$ \$ \$ \$ \$			4 4 4 4 4 4 4 4 4 4 4 4 4 4 4 4 4 4 4	438 TTC 2	43.0 Tic. H.	20033 PPR WT		
			4438 866 8 8 8 8 8 8 8 8 8 8 8 8 8 8 8 8 8	43.99 Trc 2		20033 PPR WT		
\$ \$ \$ \$ \$ \$ \$ \$ \$ \$ \$ \$ \$ \$ \$ \$ \$ \$ \$			4438 866 8 8 8 8 8 8 8 8 8 8 8 8 8 8 8 8 8	43.99 Trc 2		A NOW ZOOS		
			4 4 4 4 4 4 4 4 4 4 4 4 4 4 4 4 4 4 4	438 TTC 2	43.0 Tic. H.	20033 PPR WT		
			4438 866 8 8 8 8 8 8 8 8 8 8 8 8 8 8 8 8 8	43.99 Trc 2		20033 PPR WT		

<del></del>	<del></del>		· · · · · · · · · · · · · · · · · · ·		T. 45.			<del></del>
ร กั					<u> </u>			<del></del>
<del></del>	<del></del>							<del></del>
Ú			<u> </u>	- 2	12	·	<del> </del>	<del>                                     </del>
	<b>+</b>							
· · · · · · · · · · · · · · · · · · ·	· <del> </del>		E 7 - 1131-11 E - 111-11   Berline - 11   11   11   11   11	<del> </del>			<del> </del>	ļ —
		<b></b>		<b>}</b>			····	<del></del>
				<del> </del>	<del> </del>	<del>                                     </del>	4.2	
	-				<del></del>	<del> </del>	<u> </u>	·
	00-							
	Æ					<u> </u>	-	
<del></del>	<u></u>	····		(0.01			<del></del>	<u> </u>
<del></del>	<del>-  </del>		<del></del>	<del> </del>				
	<del> </del>				<del>1</del>		<del> </del>	<del></del>
5			- N		9-			<del></del>
5 N	<del>†                                      </del>				1 50			1 <del>Ed</del>
				14				1.
	<u> </u>				*1			
	<del> </del>		<del></del>		<del></del>			
	<del> </del>		ļ	ļ	<del> </del>	<del> </del>	ļ	
	<del>   </del>		<del></del>	<b> </b>	+	<del> </del>	4-,	
	<del> </del>			<del> </del>	<del> </del>	<del> </del>	<del> </del>	
	<u> </u>				<del> </del>	<del> </del>	<u>0</u>	<del> </del>
	Ł.				1.	T	<u> </u>	
					L		,	
	#						+	
	<del> -</del>			ļ	ļ		<u> </u>	
	<del> </del>			<del></del>	<del>                                     </del>	<del> </del>	<del>                                     </del>	<del></del>
	<del></del>			<del> </del>	<del> </del>	······································	<del>                                     </del>	<del></del>
	<b>F</b>			<del> </del>	<del></del>	<del> </del>	2	<del> </del>
	<u> </u>	<u> </u>			T		<u> </u>	
	5	99	1141 1141 1141 1141 1141 1141 1141 114		I		lu 6	
9	•		0 0 0	8	3		0 0 0	<b>8</b> 9 0
<b>6</b> 0 0 1	N .				1 <u> </u>	<del> </del>		<u> </u>
<u> </u>	<u> </u>		<u>Q</u>	<u> </u>				N CI
7:1	+	60 61	<del>1</del>	<del></del>	<del></del>	<del></del>	9,	- 199
	<del>                                     </del>	70 -	·	<del></del>	<del> </del>	<del> </del>	00 -	<del> </del>
	· · · · · · · · · · · · · · · · · · ·			·				
		J=			· · · · · · · · · · · · · · · · · · ·			
		<u> </u>			<u> </u>	<u> </u>		
	<del> </del>				<del> </del>			
	<u> </u>				+			
<del></del>		~~~~		<u> </u>	<u> </u>			(2)
U U	<del> </del>							
		- 51 - 8 - 4						
·····				<del></del>	<u> </u>			
	<del></del>			<del> </del>	<del> </del>	<del> </del>	<del> </del> -	<del></del>
	· · · · · · · · · · · · · · · · · · ·			<del>                                     </del>	† <u>-</u> – – –			
9			998	*	-		*	
*	T		-		*			<del></del>
<u>~</u>				w		<u>_</u>	<del></del>	
	<u> </u>	<del></del>			<del> </del> -	<del> </del>	<del>- 6</del>	<del></del>
	-5	(7) (S)				<del> </del>	71 G	
<del></del>	S N	1883 PEG			<del>                                     </del>	<del>                                     </del>	90 90 910 410	
		w_			I			
	<u> </u>	ਜ⊋					₩ >	L
	<u> </u>	<u> </u>			ļ		<u> </u>	
	<u> </u>			<del></del>	<del></del>	<del></del>		
<del></del>	<del> </del>		177	(3)	<del></del>	<del>                                     </del>	<i>U</i> 1	(7)
		N				<del></del>	OI.	1
<del></del>	<del></del>				1.0		I	<u>-</u>
ન 일		T ·	0	<u> </u>			<u> </u>	- T
	·	U U			I		0	L
				L	<del></del>			
5) (f)					+	ļ		<del></del>
<del>M</del>		-	<del></del>		<del>1 8</del>	——————————————————————————————————————		107
<del>101</del>	1:		<u>හ</u>	4 0 6	9 6	<del>                                     </del>		
	1.2	171	<u></u>				(E)	
<del></del>	1	Д. Д.			1-		10	
	1	6						ļ <u> </u>
				ļ		ļ <u> </u>	<del> </del>	<del> </del>
	1				<del> </del>		1 to	<del></del>
	<del></del>	0. <del>1</del>	<del>-</del>	l .		<del> </del>	- 50 - 50 - 50 - 50 - 50 - 50 - 50 - 50	<del> </del>
<del></del>	<del> </del>		<del></del>	-	<del> </del>	<del> </del>	10 m	- A
₹	\$	99. T. T.	(3)	- 5	<u> </u>	l		<u> </u>
<del> </del>	- <del> </del>		<u>`</u>		<u> </u>			
	T		<u>_</u>		<u>T</u>	<u> </u>		
	\$	- G						
						<u> </u>		
			L		<del> </del>		<del>}</del>	
	<del>- 0</del> 1			·	<del> </del>	<del> </del>	<del>+ + 00</del>	<del> </del>
		, 'S		I		<del></del>	<del>  - = = </del>	<del>}</del>
	<del></del>	<del> </del>	<del></del>				<del></del>	
	<del></del>					<del>                                     </del>	<del>  -ë</del>	
		<del>-</del> - <del>-</del> - <del>-</del> - <del>-</del> - <del>-</del> - <del>-</del> - <del>-</del> - <del></del>					± 1	

						<del></del>		
	<del>s</del>	<del></del>		<del>  ***</del> **	<del>}</del>	<del></del>	<del></del>	
				1		**	<del>}</del>	
				<u> </u>			Ť	
		<del></del>		<del> </del>	<del></del>	<del></del>	<del>}</del>	<del></del> -
							· · · · · · · · · · · · · · · · · · ·	<del></del>
	<del></del>	· · · · · · · · · · · · · · · · · · ·		<del>}</del> -	<del></del>		· · ·	
				1 75			<u> </u>	<del></del>
	- 9				· · · · · · · · · · · · · · · · · · ·			
			<del></del>		<del></del>		*	
					<del></del>	· <del>-</del> -	<del>I -                                   </del>	
							<u> </u>	
### ### ### ### ### ### ### ### ### ##								
					<del></del>			
	* *			42 4	. 25		· · · · · · · · · · · · · · · · · · ·	
	<del>- 80 - 80</del>	<del></del>	<del> </del>		<u> </u>			
			<del> </del>				<del></del>	<del></del>
							<del></del>	
	<del></del>	<del></del>	<del>                                     </del>	<u> </u>			2	
	<del>- 7 - 6</del>	<del></del>		<del>                                      </del>	<del>}                                    </del>		<del></del>	<del></del>
								_:
No.   Color	<u>rv</u> 40		<del> </del>	<u> </u>	<u>ν</u> ω			
			<del>                                     </del>	<del>                                     </del>	+	<del></del>		
			T*************************************		<u> 5</u>		<u> </u>	<del></del>
	<del></del>	<del></del>	ļ	<del></del>	-			
				<del></del>	-ks		₽	
					- K		<u> </u>	
	<del></del>		<del></del>		-	- 6		
				_m			<u> </u>	
	Ä #			<b>—</b>			<b>6</b>	
	<del></del>		<del></del>	<del>- 6'</del>	- 6		5	
			·		<del>-</del>			
								·····
			<del></del>	<u> </u>		<b>T</b>		
					<del>-  </del>		<del> </del>	
							<del></del>	
	<del>- ñ - ĥ</del>	······································	<del></del>	<del></del>				
				<del> </del>	<del>;                                    </del>	<del>-  </del>	+	
	<del></del>	<del> </del>		······································		- V		
			<u> </u>	·	<del></del>	7.0°		
						2		- //
						2	0	
					<u> </u>	R NT DU		
						N TOU	5	#
	11 2 2 9 8							
	11 D D D D D D D D D D D D D D D D D D			12 K			<del>y</del>	
	11 0 0 0 0 0 0 0 0 0 0 0 0 0 0 0 0 0 0			12 F	<del></del>		<del>,</del>	
	# X X X X X X X X X X X X X X X X X X X			4 F	<del></del>		<del>,</del>	
	11 1 1 1 1 1 1 1 1 1 1 1 1 1 1 1 1 1 1			1 F	<del></del>			$/\!\!/$
	11			12390	<del></del>			
				1299	<del></del>			
				# H	<del></del>			
	1			20 6				
	1							
				1 F				
				12230				
				# F 7 9 9 9 9 9 9 9 9 9 9 9 9 9 9 9 9 9 9				
								<b> </b>
10 N N 1 1 1 1 1 1 1 1 1 1 1 1 1 1 1 1 1		B) (A						
4275 Co								
10 N N N N N N N N N N N N N N N N N N N								
4275 46								
4275 (2)								
4275 < 6								
4275 (2)								
• • • • • • • • • • • • • • • • • • •								

		•						
	<del>,</del>	· <del></del>			₹4 9cm			
				5			16	<u></u>
						<del></del>	<u> </u>	
							<u> </u>	
	The thirt is the Control of the second of th			<b></b>				
					<del></del>	- U		
			<u>_</u>					·
	<u> </u>	<del></del>		<del> </del>	<del></del>			
							\$	
			<del></del>	<del>                                     </del>	· · ·		<del></del>	<del></del>
·		-	<u> </u>					***************************************
					<u> </u>	<b></b>	<u> </u>	
	<del> </del>	<del> </del>	<u> </u>					
							<del> </del>	
	<b> </b>		<b></b>			TZ TZ		
						- 5		<del></del>
		1		<del> </del>	ł			
						7		
				<del></del>	<u> </u>	- HOUR -	<u> </u>	
		<b></b>						
		17121						
	HODE		6 6 6 7	8		, a	<b>9</b> 0	<u>5</u>
			N N	<u> </u>		7:4	ai l	
	Σ		<u> </u>	<del></del>	<del> </del>		<del>_</del>	
							<b>[</b> ]	<del></del>
				<u></u>			: 1	
	1							
	1		<u> </u>	<u></u>			(2)	/5
	- <u>-                                  </u>		<u></u>				<u> </u>	/5
	I I	AAPAI — MA		E U			<u> </u>	——————————————————————————————————————
	- I		<u></u>	<u> </u>				——————————————————————————————————————
			<u></u>	<u> </u>			5	——————————————————————————————————————
	- I		<u>a</u> a				5	——————————————————————————————————————
	- I		<u>a</u> a					——————————————————————————————————————
	- I		<u>a</u> a					——————————————————————————————————————
	- I		<u>a</u> a					
	- I		<u>a</u> a			200		
	- I		<u>a</u> a			2002		
	# # # # # # # # # # # # # # # # # # #		<u>a</u> a			· · · · · · · · · · · · · · · · · · ·		
	# # # # # # # # # # # # # # # # # # #		<u>a</u> a			· · · · · · · · · · · · · · · · · · ·		
	PRI HH		4 4 4 4 4 4 4 4 4 4 4 4 4 4 4 4 4 4 4			) 0 N		
	# # # # # # # # # # # # # # # # # # #		6 6 6 6 6 6 6 6 6 6 6 6 6 6 6 6 6 6 6	3		· · · · · · · · · · · · · · · · · · ·		
	Z NGU 38883		6 6 6 6 6 6 6 6 6 6 6 6 6 6 6 6 6 6 6	3		79		
	######################################		4 4 4 4 4 4 4 4 4 4 4 4 4 4 4 4 4 4 4	3		7004		
	THE		6 6 6 6 6 6 6 6 6 6 6 6 6 6 6 6 6 6 6	3		7004		
	######################################		3 9 8 8 8 8 8 8 8 8 8 8 8 8 8 8 8 8 8 8			10		
	THE		3 9 8 8 8 8 8 8 8 8 8 8 8 8 8 8 8 8 8 8			10		
			6 6 6 6 6 6 6 6 6 6 6 6 6 6 6 6 6 6 6			10		
			3 9 8 8 8 8 8 8 8 8 8 8 8 8 8 8 8 8 8 8			10		
			3 9 8 8 8 8 8 8 8 8 8 8 8 8 8 8 8 8 8 8			10		
			3 9 8 8 8 8 8 8 8 8 8 8 8 8 8 8 8 8 8 8			10		
	# H H H H H H H H H H H H H H H H H H H		868 868 B 86					# / / / / / / / / / / / / / / / / / / /
	## ## ## ## ## ## ## ## ## ## ## ## ##		3 9 8 8 8 8 8 8 8 8 8 8 8 8 8 8 8 8 8 8					
	# H H H H H H H H H H H H H H H H H H H		868 868 B 86			) HG:		# / / / / / / / / / / / / / / / / / / /
	THE THE TENT OF TH		868 868 B 86			) HCF		# / / / / / / / / / / / / / / / / / / /
	# H H H H H H H H H H H H H H H H H H H		868 868 B 86			) HG:		# / / / / / / / / / / / / / / / / / / /
	THE		868 868 B 86			7.DH 2/1		# / / / / / / / / / / / / / / / / / / /
	1 H H 1 1 1 1 1 1 1 1 1 1 1 1 1 1 1 1 1		868 868 B 86			7:09		# # # # # # # # # # # # # # # # # # #
	THE		#39 8 8 8 8 8 8 8 8 8 8 8 8 8 8 8 8 8 8 8			7.DH 2/1	0 0 0 0 0 0 0 0 0 0 0 0 0 0	
	1 H H 1 1 1 1 1 1 1 1 1 1 1 1 1 1 1 1 1		868 868 B 86			7:09		



Page: 95 Date: 04/15/04 User ID: DURHAM

Quality Assurance Documentation for Part ID: SE121-001P-2 PANEL 3 - Item: 184

Workorder: 64880/1-0 Sub:16 Op:31

	Drawing ID: SE121-001P Rev: 0		INSPECTION INS	TRUC	TIONS	I	RESULTS	INS	PECTED	BY	]
SHEET	ZONE	CHARACTERISTIC	GAGE/EQUIP	BY	SAMPL	SER#	DATA/REMARKS	INSP	VERFD	AUDIT	]
*				QA		VISUAL	GOOD	085			A
	Ì	VERIFY HEAT TREAT CERTIFICATION							İ	ĺ	
		AND FURNACE CHART COMPLY WITH									
(10)		MTM PURCHASE ORDER REQUIREMEN						01-16-0			



Page: 96 Date: 04/15/04

User ID: DURHAM

Quality Assurance Documentation for Part ID: SE121-001P-2 PANEL 3 - Item: 185

Workorder: 64880/1-0 Sub:16 Op:35

	Drawing ID: SE121-001P Rev: 0		INSPECTION INS	TRUC	TIONS	I	RESULTS	INS	PECTEL	BY	]
SHEET	ZONE	CHARACTERISTIC	GAGE/EQUIP	BY	SAMPL	SER#	DATA/REMARKS	INSP	VERFD	AUDIT	]
*				QA		J-1165	UNDER 1.01	085			A
ĺ		MAGNETIC PERMEABILITY OF ANNEAL		]					İ	ĺ	ĺ
(10)		1.01 MAX						01-16-0			



Page: 97 Date: 04/15/04

**User ID: DURHAM** 

Quality Assurance Documentation for Part ID: SE121-001P-2 PANEL 3 - Item: 186

Workorder: 64880/1-0 Sub:16 Op:40

	D	rawing ID: SE121-001P Rev: 0	INSPECTION INS	STRUC	TIONS	F	RESULTS	INS	PECTED	BY	
SHEET	ZONE	CHARACTERISTIC	GAGE/EQUIP	BY	SAMPL	SER#	DATA/REMARKS	INSP	VERFD	AUDIT	
1*				MFG		J-642	.094" MAX.	407	363		A
(10)	ĺ	.094" Max Gap (Part Surface To gauge)		QA				02-04-0	02-04-0		İ

64880 PF	PPL NCS	PVVS INS	PECTION REC	ORD		Inspection	on Drawing	Number:	SE121-001	P-1MTM	Rev: 0B
Inspectio	n type: Fo	rmed Panel	Interpass (a	<del> </del>	After struct	ural welding	After w	elding Port	Final Ins	ection	
Part # / P	anel#: S	E121-00	PANEL #3	Gage/St		J1009	J1178	J1165	Date of Ins	pection:	02/11/2004
Point	Profile	Material	Magnetic		Inspector	Point	Profile	Material	Magnetic	Surface	Inspector
			Permeability	Finish	Initials	Number	Deviation	Thickness	Permeabili	tFinish	Initials
	0.03	0.38	<.101		MTM	44	0.02	0.382			MTA.
	0.025	0.38	<.101		(3)	45	0.03	0.381	<u> </u>		(801)
	0.015	0.381	<.101		<i>A</i>	46	0.03	0.381			
4	0.01	0.379	<.101			47	0.03	0.382		l	
5	<.01	0.381	<.101			48	0.03	0.38			]
6	<.01	0.381	<.101		1	49	0.03	0.38			
7	<.01	0.378	<.101			50	0.03	0.38			1
8	<.01	0.378	<.101			51	0.03	0.382			1
9	<.01	0.38	<.101			52	0.02	0.382			1
10	<.01	0.38	<.101			53	0.02	0.382	L.		
11	<.01	0.381	<.101			54	<.01	0.383			
12	<.01	0.379	<.101			55	0.02	0.382			T .
13	<.01	0.38	<.101			56	0.03	0.383			
14	<.01	0.382	<.101			57	0.02	0.383			
15	<.01	0.382	<.101			58	0.015	0.383	26.2		
16	<.01	0.38	<.101			59	0.02	0.38	24.6		<u> </u>
17	<.01	0.379	<.101		;	60	<.01	0.378	19.8	<u> </u>	T '
18	0.06	0.379	<.101			61	<.01	0.378	21.6		
19	0.06	0.378	<.101			62	<.01	0.379	18.4		<u> </u>
20	0.05	0.379	<.101			63	0.02	0.378	19.6		1 .
21	0.04	0.379	<.101			64	0.015	0.379	22		<u> </u>
22	0.04	0.38	<.101			65	0.015	0.378	24.8		
23	0.04	0.381	<.101			66	0.02	0.382	18.2		<u> </u>
24	0.025	0.381	<.101			67	0.03	0.382	20		!
25	0.025	0.381	<.101			68	0.02	0.38	23.6		
26	0.025	0.379	<.101			69	<.01	0.379	25.2		
27	0.01	0.38	<.101			70	0.03	0.381	18.8	<u> </u>	
28	0.025	0.381	<.101			71	0.02	0.38	16	<del></del>	<del>                                     </del>
29	0.025	0.381	<.101			72	<.01	0.379	19.2	<u> </u>	
30	0.02	0.381	<.101			73	0.03	0.381	25.2		<u> </u>
31	0.02	0.381	<.101			74	0.03	0.382	28		1
32	0.02	0.38	<.101			75	0.02	0.382	30.4		1 1
33	0.025	0.38	<.101			76	0.045	0.382	30.8		
34	0.02	0.382	<.101			77	0.03	0.384	27.6		<del>                                     </del>
35	0.015	0.38	<.101			78	0.02	0.383	18.8	1	† †
36	0.02	0.38	<.101			79	0.02	0.379	19		*
37	.020.	0.381	<.101		(MTM)	80	<.01	0.379	23.6		ATM
38	0.015	0.381	<.101			81	0.08	0.379	20.2		031

39	<.010	0.38	<.101		ATT:	7	82	0.08	0.38	19.2		
40	<.010	0.38	<.101		(03		83	0.06	0.381	26		(001)
41	<.010	0.379	<.101				84	0.05	0.38	18.2		
42	<.010	0.38	<.101		ATT	M	85	0.03	0.382	21.6		(ATA)
43	<.010	0.381	<.101		(8)	ソ	86	0.015	0.383	20.4		031
64880 PI	PPL NCSX	PVVS INSI	PECTION REC	ORD			Inspection	on Drawing	Number:	SE121-001	P-1MTM F	ev: 0B
Inspectio	n type: For	med Panel	Interpass (#	<b>‡)</b>	After	struct	ural welding	After w	elding Port	Final Ins	section	,
	anel #: Si			Gage/Ste						Date of Ins		
Point	Profile	Material	Magnetic	Surface	Inspe	ctor	Point	Profile	Material	Magnetic		Inspector
Number	Deviation	Thickness	Permeability	Finish	Initial	s	Number	Deviation	Thickness	Permeabili	tFinish	Initials
87	0.03	0.385	<.101	22	W	TMT	126					
88	0.015	0.384	<.101	21.8	ए	37	127					
89	0.02	0.382	<.101	24.6	ı	4	128					
90	0.07	0.382	<.101				129					
91	0.08	0.381	<.101				130					
92	80.0	0.383	<.101				131					
93	0.06	0.382	<.101				132					<del>                                     </del>
94	0.055	0.382	<.101				133					
95	0.055	0.379	<.101		120	ı	134					<u> </u>
96	0.07	0.38	<.101		G		135			·		
97	0.07	0.379	<.101		(03	1)	136					
98							137				<u> </u>	<u> </u>
99							138					
100							139					
101							140					
102							141					
103							142					
104							143			<u> </u>		
105					<u> </u>	<u>-</u>	144					<del></del>
106 107				<u> </u>			145 146					
107							147					
109		<del> </del>		<u> </u>	-		148					<del></del>
110			+	<del>                                     </del>	<del> </del>		149		<del>-</del>			
111			<u> </u>				150					<del>                                     </del>
112							151	<u> </u>			· · · · · ·	1
113			1				152					
114							153					
115							154					
116							155					
117	ļ	ļ					156	ļ				
118					<u> </u>		157					
119	<del>                                     </del>		-	1			158	ļ			ļ	<b></b>
120				L			159	!	<u> </u>	<u>l</u>	L	



Page: 98 Date: 04/15/04

Date: 04/15/04 User ID: DURHAM

Quality Assurance Documentation for Part ID: SE121-001P-2 PANEL 3 - Item: 188

Workorder: 64880/1-0 Sub:16 Op:70

	D	Prawing ID: SE121-001P Rev: 0	INSPECTION INS	STRUC	TIONS		RESULTS	INS	PECTED	BY	
SHEET	ZONE	CHARACTERISTIC	GAGE/EQUIP	BY	SAMPL	SER#	DATA/REMARKS	INSP	VERFD	AUDIT	]
*				QA		J-1165	<1.01	363			A
(10)		Magnetic Permeability 1.01 Max						02-12-0		<u> </u>	ĺ
*				QA		J-1009	30.8	363			A
		32 MICRO-INCH SURFACE FINISH									
(20)		(INTERIOR (CONCAVE) SIDE)						02-12-0			
*		(g   .094")		QA		J-1149	.080	363			A
(30)		.094" Max Gap (Part Surface To gauge)				MTMFX2905		02-12-0		<u> </u>	ĺ

Investe No No. De Passare Rechauses Nr 391396004-0	Date Da Beste	External Communitie (15/03	130N OF	Customer Ro Reference References Rundenbesta PO3-03:	Serence Obene Manten	U*ESSAIS	Rep Rep Zeu	E = WERI ort/sa port No gale No 9915(148	ESZEUGN	Pages of Page dr Angabit de 3 O	Pages er Selten	, ,	HAY!		FS	102	z laynes Intern 20 West Par PO Box 9 konni, India	k Avenue 1013	
1AJOR T 458 E 19 NDIANA N 46218	OOL A TH ST POLIS	ND M.	ACHIN	E INC		MAJOR 1458 E INDIAN IN 462	TOO! 19 <b>TH</b> S NAPOL	L AND ST JS	MACH	INE IN	C .	SEI HA' NAI	DCAP (	x 0/0 P-2 PAI R) 625 A CERTIE	NEL 4 ALLOY ICATE 1 10204	PLATE	v Material Be	strelbung.	
Hearton • Spec H	ŕ			<del></del>	••	L			Josephiy Order sentle Consum Bestellemeng	rdet	Quantity Shippen Quantitie Expedies Liefermonge		VE,510	VVIO, 1	. 1020-				
leat Number		<del>-</del>	7	Cb)Ta			Cu	Chemics Fe	Analysis • . Mu	Analyse Ch	mique • Chem	ische An	alyse				<del></del>	<del></del>	<del></del>
Chrise for 1650 3 6876	A) 0.19	B	6.030	3.55	0.21	21.97		4.62	0.30	8.65		0.005	0.003	9.19	0.26		-		
65N 3 6876	Henri	Ţa	2,	ži	Se	i.n	Ç-N-027	2,4	Mg	Y	Ag	<u> </u>	Ca	Aliti	NHCo				
stified By •				k: Paul Gu	ii ast	<u></u>	L	<u> </u>	09/15/03	1	-				J	<u> </u>		<b>!</b>	
rtification S Fau	•		Hu	المقا	; 								The state of the s	SEP 1	9 2003				

TRICHERATORICAL DELIVER WEND AND ARREST PRINT AND ARREST

			ion of '			RT D'ES		FIE • WER	SZEUGNIS						FILE CO				
Invoice No No. Un Pacture Rochausys Nr 391396004-0	Date & Date & O Person in Co.	enemande datum		Refere Kundend	r Reference nes Clical nescritidatus 03297		l E	Report No. Lapport No Leugals No. 030915048		Page of Page Page de Page Luzabi der Se 2 Of 4	4	Į <b>T</b>	HAYN nternati			1020 Wes PO 1	Internations st Park Aves Box 9013	ие	
d To • Client • 1	Restektoria je kri	ti.				Ship To	· Pertiontaire ·	Bestellmenge				<del>                                     </del>		roduct Description	+ Description P		Indiana, 46 dat Bestretha		
AJOR 3	FOOL A	ND MA	CHINI	3 INC	,				MACHIN	E INC		0.37	$5 \times 0/0 \times$					•	
458 E 19	TH ST					1	E 19TH					SEL	21-001P	2 PANEL	4				
MIANA	APOLIS						IANAPO					HA	YNESCR	625 ALL	OY PLA	TE .	~		
	USA					,	46218							ERTIFICA			3689		
, ,,,,,,,,,,,,,,,,,,,,,,,,,,,,,,,,,,,,,												1		DE, EN 102			• • • •		
cifitation * Spo	cificative • Sper	Agin+train		<del></del>	·			Quantity		Quantity 5		-{~ '``	~~~~~~~~~~~~~~~~~~~~~~~~~~~~~~~~~~~~~~	VAU \$ 440.1 1 0 4	** , ** , * , * , *				
								Quantie Co Bestetle	menge	Quantitie k Lieferm	spedle <del>e</del> onge								
STM-B-443 !	Rev 00el N	06625 1						1 PC	J≀ P	c		Į.							
Fensile Test at i	Asom Tempered			eng. An	nignsp +	<u> </u>	Tensile Text se	Elevated Tempe	rature v Sessi De l	raction A lite	"Темер.		Stress R	opture Temperature	* Essel A Char	ge De Roptur	e <i>Leite</i> landver	susefiz	11
(Mintual)	1% Yorki Lim Class A 1%	Arch Mei Recent A.Ph Yield Lim Stan A.O.	M. Photos is	9,24		Treat Experi	Ukimate	1% Yeld Lim, Black 1%	H Zargverzouch  6.7% Viold  / for, Elast, A \$-2%	% Elegala % Alleng EN	WARA T		िस्त्र रिक्का	Skore Conscripto	House House	% Elong la % Allung	ۂ RA		╫┈
Eug@skigkeis	the Principles of	0.2% Strinckere		44.4 M		Yerauch Temp:	Zagfestişakel	1% Serticing conne	4 2% Svimkgrener	% Ochonone	%R.A	ĺ	Vermen Temp	S-Managa K	Springer	EN % Delsame	% <b>R.</b> S		
		ļ	T T	İ		S Comp.				}			(sup						
2006 PSI		63500 PS	1 46 %		(2) (A)														П
]		}		}															
		ĺ	ļ												ļ	] [			
					]				ļ										
ĺ									Ì	1									
			{		1	į					ļ	1	Į į		 				
Į			ļ	1							1				<u> </u>				
			]			[						Į					-		
				Į											]		j		
-				}								ļ			1				
]			}		1					,					-		ļ		
			]	}						Ì			į į		}		}		
							i			<u> </u>		İ	1		1				
Ì																			
tified By .	Certifle Par	* Bescheit	igt Durch	. Paul (	Juest	L		<del>0</del> 9/1.	5/03 (1)	203902770	1		1		<u> </u>		L		<u></u>
	iapervisos/T		J						,,,										
		_	5						-										
1/	// (	] 9	1		1				}										
$\mathbf{r}_{n}$	V = P - 1	1 ./	1.	റ 🏂	71				ļ										

Envolve No No. De Facture Rechangs Nr 391396004-0	Date I Bate I Be: ():	te Entered te Commun staldørura 8/15/03		C	CSTS • R. Industry Rei Reference C Anderbesid PG3-O32	ferençe Tiska Halaten		Rep Zei 2003	port Ne. sport Ne egais Nr 091 5048	SZEUGNI	Fages of Fag Page de Pag Anzahl der Se 3 Of 4	et		YN	onal		FILE CY	Haynes 1020 We PO Kokoroo,	Box 901 Indiana	lvenue 3 . 46902		
MAJOR T 1458 E 19 INDIANA IN 46218 Specification - Specifi	OOL TH ST APOLI US	AND T S A Speziffkasto	••••••••••••••••••••••••••••••••••••••	HINE	INC		MAJO 1458 I INDIA	PRINCE PROPERTY OF THE PROPERT	L AND ! ST LIS	Prilered	Quantily: Quantille: Quantille: Quantille: Listeran	apedice	0.375 ; SE121 HAYN NADC S400E	0/0 ) -001P ES(R AP C	( 0/0 -2 PA ) 625 ERTI	NEL ALL FICA	4 DY PL/ TE NU	MBER	•	iha <del>ng</del>		
Autoried Hardness Importe Reculs Organishe Harense		ardness Vielli Kasste		(	Grain Sp Stasseur De Kurugrue	Grain	~~ <del>~~~</del>	VCA	Volfernity	Con	Organia Rate	fisidation F	Rate	Chargy D	epaci Test			Cre	жу Вефиш	<u>.</u>		
	·		Ciram Siza	Presion ands Grain Birt	Retry. Grade	Ustreary: Orașin %	ALA	Attack Depth		Corresi	Method		Toughteese Avg	Toughtest	Toughness	Tápáturéna 3	Tepf formi Propoh	Street Constraints Spanning	Houts Houres Stunden	% Elong In % Allong EN % Deboung	in Elong &	
96 MRB			3																			3
Certified By . Certification S		r/Teckni	čian -			st	<u></u> .		09/15	/03	(1) 20390277(	1			l		]		<u>]</u>	<u> </u>		1

Invoice No No. De Facture Rechnungs Nr 391396004-0	Date Entered Date De Commande Bestelidatum 08/15/03	Customer Reference Reference Citeal Kundenbestdikasten P03-03297	Report N Rapport Zeugnis 1 20030915	No Nr	Pages of Pages Page de Pages Anzabl der Setten 4 Of 4	HAYNES International	Haynes International 1020 West Park Avenue PO Box 9013 Kokomo, Indiana, 46902
Sold To a Client a Be MAJOR TC 1458 E 19T INDIANAP IN 46218	OL AND MACE H ST	HINE INC MA	To - Destinatair - Bestell AJOR TOOL A 58 E 19TH ST DIANAPOLIS 46218 USA	AND MACH	IINE INC	Product Description • 0.375 x 0/0 x 0/0 SE121-001P-2 PANEL 4 HAYNES(R) 625 ALLO NADCAP CERTIFICAT S400E,S1000E, EN 1020	Y PLATE - E NUMBER 0089
	rention • Spezifikation		Q	Quantity Ordered uantle Commander Bestellemenge	Quantity Shipped Quantitie Expediee Liefermenge 1 PC		

Certified By • Certifie Par • Hescheinigt Durch: Paul Guest Certification Supervisor/Technician

This material is free of mercury contamination. Mill Orders Used: 2039027701 (1 PC)

(A) 1750 °F to 1950 °F

09/15/03



Page: 99 Date: 04/15/04

Date: 04/15/04 User ID: DURHAM

Quality Assurance Documentation for Part ID: SE121-001P-2 PANEL 4 - Item: 190

Workorder: 64880/1-0 Sub:17 Op:10

	D	rawing ID: SE121-001P Rev: A	INSPECTION INS	TRUC	TIONS		RESULTS	INS	PECTED	BY	
SHEET	ZONE	CHARACTERISTIC	GAGE/EQUIP	BY	SAMPL	SER#	DATA/REMARKS	INSP	VERFD	AUDIT	]
*				QA		J-1165	<1.01	363			A
İ	j	Magnetic Permeability 1.0 Max.						j	j		İ
(10)		(Panel Blank)						02-11-0			j
*				QA		J-160	.396	085			A
İ	j	.375 (+.040/-0)						j	j		ĺ
(20)		(Panel Blank)						10-02-0			
*				QA		VISUAL	GOOD	085			A
İ	j	SURFACE FINISH:									ĺ
		SMOOTH, CLEAN, NO HEAVY SCRAPES,									
		PITS, OR GOUGES									
(30)		(Panel Blank)						10-02-0			



#### CORRECTED

# Certificate of Conformance

Certificate

# 46762

Vendor Code # 0013

6234 E. Hanna Avenue • Indianapolis, Indiana

P.O. # P03-04770

Exotic Metal Treating Inc. hereby certifies that all materials used in the manufacture of parts CONFORMS to the material and/or manufacturing specifications indicated in drawings or specifications as called for on purchase order referenced hereon. Test reports are on file with us or with our suppliers for examination and indicate conformance with the applicable requirements. The parts listed below are processed in accordance with the drawings or specifications called for on referenced purchase order that are current on the date on which the order was accepted. Pertinent details of the work performed are on file at this facility under the process heat number listed hereon. DATE SHIPPED 11-26-03

HEAT # \_ 03-2210

DESCRIPTION

QUANTITY

1 PC

#SE121-001P-2 PANEL 4

JOB #64880-17/1

1 PC

#SE121-001P-2 PANEL 4D

JOB #64880-4/2

**MATERIAL: INCO 625** 

SOLUTION ANNEALED PER AMS-2774 DATED JULY 1995 1900°F ± 15°F FOR 45 MINUTES ± 5 MINUTES RAPID AIR COOLED TO 1000°F & AIR COOLED.

(Title)

							quid. ergs
						ı	
6	1	1			<u> </u>	<del>, :=:</del>	
			- 2	<u> </u>	10	F	
<u></u>					H	<b>I</b>	
					<del>                                      </del>	ᄴᆲᆱᆲ	1 1 -
							62341 DATE: LOAD QTY:
				<del> </del>		H- 8 7 7	
	<del></del>		~			FURNACE:  REF. SPEC:  RECORDER:  [1] [1] [1] [1]	E. 6234 B. DATE. LOAD #: QTY:
				<del> </del>		H 888	
						耳 罗兰芒	ST HANNA M-26-03 03-72 2 H
				<u> </u>	<del> </del>		OTIC MET (HANNA AV - 26-03 - 22/0 )
						PO DPD-	
			<del> </del>		<del> </del>	1 09 PD	
	<del></del>	<del> </del>		(4	<del></del>	H	<b>□</b>
					T	<u> </u>	
		<del></del>			<del></del>	H ⊟ H	<b> </b>
							L TRI VUE · IN COMPA MATER P/N: P/N: ***
T	<del></del>	<del> </del>			<u> </u>		1、陰川 田 委 二国
						ATMOS.: TIME ST/	$\mathbb{L}$
	<del></del>				TK.	<b>∏</b> #	L TREATI VUE · INDIAN COMPANY: MATERIAL: P/N: SE
					<del>- 5</del>	<b>∄</b> .∄ [ [	
	ļ				9		3          ≥
					<u> </u>	F 13 H	★  [14]  ★
					<u> </u>	DP2-02 TIME START: 11:15/M	EATING, IN DIANAPOLIS, I
							EXOTIC METAL TREATING, INC. 6234 EAST HANNA AVENUE • INDIANAPOLIS, IN 46203 ATE: //-24-03 COMPANY: ///// OAD #: _03-22/0 MATERIAL:  TY: 2 PN: SE 121-001 P-2  LH20-17/1 & L480-4/2
						II     I	
				<del></del>	6 6 6 0	<del> </del> {	1 19 1 8 1
6			6 62		(i) (ii)	<b>ti                                    </b>	
<u>Cl</u>		<del></del>				₽ !!!	11-11 6 1
						Ħ	*
		ļ				ED .	7.
					· · · · · ·	h	F
						<u>.                                    </u>	
						i	
						1	
					45	1	
#							
# #							
#							
4							
4							
				8 3 4			
					a	- Cos	
					a	- Cos	
					\$ \$ \$ \$ \$ \$ \$ \$ \$ \$ \$ \$ \$ \$ \$ \$ \$ \$ \$	***	
					\$ \$ \$ \$ \$ \$ \$ \$ \$ \$ \$ \$ \$ \$ \$ \$ \$ \$ \$		
					a	- Cos	
			CU CU	\$ \$ 8	4 4 4 4 4 4 4 4 4 4 4 4 4 4 4 4 4 4 4	\$ 877 C	
				8	### ##################################	\$ 877 C	
				8	### ##################################	1387 (, z	
			tal-	\$ \$ 8	4 C C C C C C C C C C C C C C C C C C C	387 (LZ	
				8	2 2 2 4 4 4 4 4 4 4 4 4 4 4 4 4 4 4 4 4	387 (2 K	
				8 8 8 8 8 8 8 8 8 8 8 8 8 8 8 8 8 8 8	4 8 8 8 8 8 8 8 8 8 8 8 8 8 8 8 8 8 8 8	1887 (12 R)	
				89 80 27 27 27 28 80 80	2	387 (2 K	
				8 9 8 3 5 1	4 8 8 8 8 8 8 8 8 8 8 8 8 8 8 8 8 8 8 8	1887 (12 R)	
				89 80 27 27 27 28 80 80	2	1887 (12 R)	
				89 80 27 27 27 28 80 80	2	1887 (12 R)	
				89 80 27 27 27 28 80 80	2	1887 (12 R)	
				89 80 27 27 27 28 80 80	2	1887 (12 R)	
				2 2 2 2 4	4	1887 (12 R)	
				89 80 27 27 27 28 80 80	2	1887 (12 R)	
				2 2 2 2 4	2 3 3 4 4 5 5 5 5 5 5 5 5 5 5 5 5 5 5 5 5	887 (LZ R)	
				2 2 2 2 4	4	1887 (12 R)	
				2 2 2 2 4	2 3 3 4 4 5 5 5 5 5 5 5 5 5 5 5 5 5 5 5 5	887 (LZ R)	
				2 2 2 2 4		387 (10 87)	
				2 2 2 2 4	2 3 3 4 4 5 5 5 5 5 5 5 5 5 5 5 5 5 5 5 5	887 (LZ R)	
				2 2 3 1		387 (10 87)	
				2 2 2 2 4		387 (10 87)	
				2 2 3 1		387 (10 87)	

6		1	L	-6	6	<del> </del>	T	₹XI 9.22V
			<u> </u>					
					H	~~~~~~~~~~~~~~~~~~~~~~~~~~~~~~~~~~~~~~~		<u> </u>
	<b></b>							
		Date and						
							******	
						<u> </u>	<u></u>	
	·-·							
							<u> </u>	
		***	- 20	N .	<del></del>	<del> </del>	<del></del>	रेंब
				<del>- 10 - 1</del>				े (प
**************						<u> </u>		
			L					
						<u> </u>		
		<b></b>			· · · · · · · · · · · · · · · · · · ·	<del>[</del>	<del> </del>	
						<u> </u>		
						<u> </u>		<del></del>
						<b>[</b>		
					9			
			6	<u> </u>	5			
20			- Q - Q	6 C	7			298
<del></del>					<u> </u>		····	<u> </u>
					- 10			
					628			
				·				
8				5				
				\$ <del>-</del>				#
9			9					A STATE OF THE STA
								A STATE OF THE STA
9								DOE OF THE O
								00.00
								<del></del>
9			89					
					**************************************			<del></del>
					143 200 200 200 200 200 200 200 200 200 20			<del></del>
					143 200 200 200 200 200 200 200 200 200 20			<del></del>
					**************************************			<del></del>
0)				8	143 200 200 200 200 200 200 200 200 200 20			03
03				<b>3</b>				<del></del>
03			099					8
0)				38 46 8				03
03			099					8
			TC 3		CH 22			* ±
			TC 3					©
03			099	300	CH 2			8
			TC 3					©
01			TC 3		CH 2			©
			TC 3		CH 23			© C
			#33.0 #43.0 #43.0	2 S S S S S S S S S S S S S S S S S S S	CH 23			© C
01			#33.0 #43.0 #43.0	2 S S S S S S S S S S S S S S S S S S S	CH 23			## ## ## ##
01			TC 3					©
0.00			#33.0 #43.0 #43.0	2 S S S S S S S S S S S S S S S S S S S	CH 23			## ## ## ##
			#33.0 #43.0 #43.0	2 S S S S S S S S S S S S S S S S S S S	CH 23			## ## ## ##
			#33.0 #43.0 #43.0	2 S S S S S S S S S S S S S S S S S S S	CH 2 43 43 45 6 6 6 6 6 6 6 6 6 6 6 6 6 6 6 6 6 6			## ## ## ##
0.00			#33.0 #43.0 #43.0	2 S S S S S S S S S S S S S S S S S S S	E E E E E E E E E E E E E E E E E E E			## ## ## ##
0.00			#33.0 #43.0 #43.0	2 S S S S S S S S S S S S S S S S S S S	CH 2 43 43 45 6 6 6 6 6 6 6 6 6 6 6 6 6 6 6 6 6 6			## ## ## ## ##

,	r		1	, <del></del>				
	<b>5</b>					<del></del>	- <del></del>	<del></del>
		- <u>-</u>	******	f				<del> </del> -
-,5	· · · · · · · · · · · · · · · · · · ·							
<u> </u>								
					·	<u> </u>		
	<del> </del>	<b></b>	<del></del>		<del>├──</del> -	<del></del>	· <del> </del>	<del></del>
	——————————————————————————————————————	<b>∮</b>	<del></del>		<del> </del>	<del>- 6</del> -	<del> </del>	<del></del>
		<b>1</b>			<del></del>	<del></del>		
<del> </del>	(2)	7) (7)		( <del></del>	N S	5		
00 10	to t	1,0			10			
**************************************		1 1 1 1 1 1 1 1 1 1 1 1 1 1 1 1 1 1 1	<del> </del>			<del></del>	<del>                                       </del>	-
00 FO		<del> </del>				<del></del>		
ा ।। ।: 	<del></del>	<del>                                     </del>				<del></del>		
<del></del>		<u>a</u>						
; <b>பு</b> ****		1111						
ы) —		[ [4]	Ļ			VIII H-1-100 - 17 - 21-1 12-1 1-1-1-	The state of the s	
424	1 <del>1 1 1 1 1 1 1 1 1 1 1 1 1 1 1 1 1 1 </del>	<del> </del>	<del></del>	T.3	100 100		<del></del>	<del></del>
<del></del>	# W	<del> </del>		# 13 13	4 4 9 8 9 9	<del></del>		<del></del>
·				<del></del>		<del></del>		
						·		
<u>a</u>		<u> </u>						<u> </u>
<u> </u>		ļ. <del>I.</del>			<del>ਰ</del> ਨ	<u> </u>	ļ	
# 0 0	<del>                                     </del>	VIO COM	<del> </del>			<del></del>	<del> </del>	<del> </del>
~~~~~~~~~~~~~~~~~~~~~~~~~~~~~~~~~~~~~~	ω	N			NO W	15 91	<del> </del>	<del> </del>
	<u></u>	<u> </u>	<u> </u>		<u> </u>		1	
						至	<u> </u>	
		1				<u> </u>		
<u> </u>	<del> </del>	F	<del></del>	<del> </del>			<del> </del>	<del> </del>
<u> </u>	<u> </u>	k.65		<u> </u>	<del> </del>	81	<del>                                     </del>	<del> </del> -
		m m			1	<u> </u>	<del></del>	<del> </del>
		5					<u> </u>	<u> </u>
<u> </u>	7	1						
О Ф П Ф	0	Q					<u> </u>	
<del>П.Э.</del>			<del> </del>		0 0 0 0	<del></del>	<del> </del>	ļ
	<b>~</b>	<del> </del> -∽				<del></del>	<del></del>	
					t		· · · · · · · · · · · · · · · · · · ·	
		1					†	
		<b>5</b>	<u> </u>					
<del></del>			<del> </del>					
- <del></del>	(i)	<del></del>	<del></del>		TH T	<del></del>		
	<del></del>	<b>7</b>			70 T			<del></del>
T T T W	(6)	<del>7</del> 56		40	97 97			
		<u> </u>	<u> </u>				[	
	<del> </del>	<del></del>				<del></del>	ļ	
<del></del>	<del></del>	<del></del>	<del></del>		~		<del></del>	<del></del>
-		100 100 100	· · · · · ·		·	<del></del>	<del>                                     </del>	<del></del>
00		HW						
IQ.		pw						
<b>ч</b> –								
4.7	1	_ vi	—	<del></del>	the second section of the second section is a second section of the second section is a second section of the second section is a second second section of the second section is a second section of the second section is a second section of the second section of the second section of the second section of the second section of the second section of the second section of the second section of the second section of the second section of the second section of the second section of the second section of the second section of the second section of the second section of the second section of the second section of the second section of the second section of the second section of the second section of the second section of the second section of the second section of the second section of the second section of the second section of the second section of the second section of the second section of the second section of the second section of the second section of the second section of the second section of the second section of the second section of the second section of the second section of the second section of the second section of the second section of the second section of the second section of the section of the section of the section of the section of the section of the section of the section of the section of the section of the section of the section of the section of the section of the section of the section of the section of the section of the section of the section of the section of the section of the section of the section of the section of the section of the section of the section of the section of the section of the section of the section of the section of the section of the section of the section of the section of the section of the section of the section of the section of the section of the section of the section of the section of the section of the section of the section of the section of the section of the section of the section of the section of the section of the section of the section of the section of			
O		<u> </u>		io	10 10			
- <b>8</b>		<u> </u>		10 00	0 0	Ü		
) 0 0 0		<u> </u>		1298	6 6 6 6 6 6	<u> </u>		
0 8 0 0 0 0 0 0 0 0 0 0 0 0 0 0 0 0 0 0		<u> </u>		<u>2</u> 9 9	6 6 0 0			
0 <b>0 6</b>	E .	H H		99	9 9			
0E G		<u> </u>		10 W 83	8 9			
930 860		<u> </u>		299				
298 38 56	6	<u> </u>		9	8 8			
290 DEG		<u> </u>		9	9 9			
29 DE G		<u> </u>		lo W				
080 080 080	3	<u> </u>		0				
09 0EG		<u> </u>		99				
09 DEG 		<u> </u>		9				
080 080 080		<u> </u>		C	8 9			
		<u> </u>		99				
		<u> </u>		9				
080 0EG		<u> </u>			9 U			
		<u> </u>						
290 0EG		<u> </u>						
250 EG		<u> </u>						
290 0EG		<u> </u>						
25 DEG		<u> </u>						
250 EG 17720 J		<u> </u>						
090 0EG		<u> </u>						
290 DEG 17720		<u> </u>						FNO
280 EG		<u> </u>						Pow
290 0EG		<u> </u>						FOU
290 DEG		<u> </u>						FNG
		<u> </u>						Pow
1809 DEG		<u> </u>						
2900 DEG		<u> </u>						FNO
17.20		<u> </u>						Prow.
17.20		<u> </u>						
17.20		<u> </u>						
1720		<u> </u>	4875 Ka					F 10 60

	1			
	1	_ <del></del>		
	1			
	1			
	1		A A A A A A A A A A A A A A A A A A A	
	### ### ### ### #### #### ############		<del></del>	
	### ### ### ### #### #### ############			
	## 2 3 3 7			
		- J. 1.		
		<del> </del>	·	
		<del></del>	<del>-  </del>	
			<del></del>	- The state of the state of the state of the state of the state of the state of the state of the state of the state of the state of the state of the state of the state of the state of the state of the state of the state of the state of the state of the state of the state of the state of the state of the state of the state of the state of the state of the state of the state of the state of the state of the state of the state of the state of the state of the state of the state of the state of the state of the state of the state of the state of the state of the state of the state of the state of the state of the state of the state of the state of the state of the state of the state of the state of the state of the state of the state of the state of the state of the state of the state of the state of the state of the state of the state of the state of the state of the state of the state of the state of the state of the state of the state of the state of the state of the state of the state of the state of the state of the state of the state of the state of the state of the state of the state of the state of the state of the state of the state of the state of the state of the state of the state of the state of the state of the state of the state of the state of the state of the state of the state of the state of the state of the state of the state of the state of the state of the state of the state of the state of the state of the state of the state of the state of the state of the state of the state of the state of the state of the state of the state of the state of the state of the state of the state of the state of the state of the state of the
	### ### ### ### #### #### ############			
			7	
	CH TC C	<del>- 12</del>		·
	TTD C 30	<del></del>	The state of the state of the state of the state of the state of the state of the state of the state of the state of the state of the state of the state of the state of the state of the state of the state of the state of the state of the state of the state of the state of the state of the state of the state of the state of the state of the state of the state of the state of the state of the state of the state of the state of the state of the state of the state of the state of the state of the state of the state of the state of the state of the state of the state of the state of the state of the state of the state of the state of the state of the state of the state of the state of the state of the state of the state of the state of the state of the state of the state of the state of the state of the state of the state of the state of the state of the state of the state of the state of the state of the state of the state of the state of the state of the state of the state of the state of the state of the state of the state of the state of the state of the state of the state of the state of the state of the state of the state of the state of the state of the state of the state of the state of the state of the state of the state of the state of the state of the state of the state of the state of the state of the state of the state of the state of the state of the state of the state of the state of the state of the state of the state of the state of the state of the state of the state of the state of the state of the state of the state of the state of the state of the state of the state of the state of the state of the state of the state of the state of the state of the state of the state of the state of the state of the state of the state of the state of the s	
TOUS   1   2   2   2   2   3   3   3   3   3   3				
TOURS 1 1 1 2 2 2 2 2 3 3 3 3 3 3 3 3 3 3 3 3	NGU   98   98   98   98   98   98   98   9			
TOURS 1 1 1 2 2 2 2 2 3 3 3 3 3 3 3 3 3 3 3 3	NGU   98   98   98   98   98   98   98   9			
TOUS   1   2   2   2   2   3   3   3   3   3   3			<del></del>	- <del></del> -
TOURS 1 1 1 2 2 2 2 2 3 3 3 3 3 3 3 3 3 3 3 3	NGU   98   98   98   98   98   98   98   9			
TOURS 1 1 1 2 2 2 2 2 3 3 3 3 3 3 3 3 3 3 3 3	NGU   98   98   98   98   98   98   98   9	<u> </u>		-
	8		<del></del>	
			<del></del>	<del> </del>
			·	<del></del>
### ### ### #### #####################				
### ### ### #### #####################		- 00		
### ### ### #### #####################				
### ### ### #### #####################		<del></del>	<del></del>	<del></del>
				<del>+</del>
		- 1		
		- 07		
			<del></del>	<del> </del>
			·	<del></del>
			-	<del> </del>
			<del></del>	<b></b>
		io ·		
		··	***	
		·-·		+·
				7
			<del></del>	<del> </del>
			<del>-  </del>	<del></del>
			<del></del>	<del> </del>
				1
				ļ
		<u></u>	<del></del>	·
				<b>†</b>
		~		
				<del>- </del> -
			****	
		····		
	'B CHI CH I	···		
		Q.		
4975 Ko				<u> </u>
		4975 Ka	•	



Page: 100 Date: 04/15/04 User ID: DURHAM

Quality Assurance Documentation for Part ID: SE121-001P-2 PANEL 4 - Item: 193

Workorder: 64880/1-0 Sub:17 Op:31

	D	rawing ID: SE121-001P Rev: 0	INSPECTION INS	TRUC	TIONS	I	RESULTS	INS	PECTED	BY	
SHEET	ZONE	CHARACTERISTIC	GAGE/EQUIP	BY	SAMPL	SER#	DATA/REMARKS	INSP	VERFD	AUDIT	
*				QA		VISUAL	GOOD	085			A
Ì	j	VERIFY HEAT TREAT CERTIFICATION						j	j		ĺ
		AND FURNACE CHART COMPLY WITH									
(10)		MTM PURCHASE ORDER REQUIREMEN						01-16-0			



Page: 101 Date: 04/15/04 User ID: DURHAM

Quality Assurance Documentation for Part ID: SE121-001P-2 PANEL 4 - Item: 194

Workorder: 64880/1-0 Sub:17 Op:35

	D	rawing ID: SE121-001P Rev: 0	INSPECTION INS	TRUC	TIONS	F	RESULTS	INS	PECTEL	) BY	]
SHEET	ZONE	CHARACTERISTIC	GAGE/EQUIP	BY	SAMPL	SER#	DATA/REMARKS	INSP	VERFD	AUDIT	
*				QA		J-1165	UNDER 1.01	085			A
		MAGNETIC PERMEABILITY OF ANNEAL							İ	İ	ĺ
(10)		1.01 MAX						01-16-0			



Page: 102 Date: 04/15/04 User ID: DURHAM

Quality Assurance Documentation for Part ID: SE121-001P-2 PANEL 4 - Item: 195

Workorder: 64880/1-0 Sub:17 Op:40

	D	rawing ID: SE121-001P Rev: 0	INSPECTION INS	TRUC	TIONS	I	RESULTS	INS	PECTED	BY	
SHEET	ZONE	CHARACTERISTIC	GAGE/EQUIP	BY	SAMPL	SER#	DATA/REMARKS	INSP	VERFD	AUDIT	
1*				MFG		J-642	.094" NOGO	407	363		A
(10)	İ	.094" Max Gap (Part Surface To gauge)		QA	İ			01-20-0	01-20-0	ĺ	ĺ

****			PECTION REC			inspection	on Drawing	Number:	SE121-001	P-1MTM R	ev: 0B
		med Panel	Interpass (#	)	After structi	ıral welding	After we	iding Port	Final Insp	ection	
Part # / P	anel#: St	£121-00/#4		Gage/St	d S/N(s):	J-1009	J-1165	J-1180	Date of Ins		02/09/2004
Point	Profile	Material	Magnetic	Surface	Inspector	Point	Profile	Material	Magnetic		Inspector
Number	Deviation	Thickness	Permeability	Finish	Initials	Number	Deviation		Permeabili		Initials
1	0.000	0.390	<1.01	38		44					TITLICATO .
		0.391	<1.01	33	(0,0)	45					
		0.392	<1.01	31	-	46					
		0.390	<1.01	29	<del>}</del>	47					
5	0.007	0.390	<1.01	30		48					
6	0.010	0.390	<1.01	41		49					
7	0.012	0.390	<1.01	50		50					
8	0.020	0.390	<1.01	37		51					
	0.030	0.389	<1.01	30		52					
		0.390	<1.01	36		53					
		0.390	<1.01	42		54	><				
		0.389	<1.01	40		55					
		0.389	<1.01	39		56	$\geq <$				
		0.389	<1.01	34		57					
		0.390	<1.01	34		58					
		0.391	<1.01	39		59		$\rightarrow$	$\geq$		
		0.392	<1.01	35		60		$\sim$		$\rightarrow$	$\mathcal{N}$
		0.394	<1.01	29		61	$\geq \leq$	><		$\geq$	
		0.394	<1.01	18		62					
		0.396	<1.01	21		63	25				
		0.396	<1.01	24	<b></b>	64		25			
		0.396	<1.01	26 28	<b></b>	65	>		25	25	
		0.396 0.397	<1.01			66	<	$\leq$		25	
		0.396	<1.01 <1.01	30	ļ	67			$\leq$		
		0.395	<1.01	25 28	ļ	68				$\approx$	25
		0.395	<1.01	31		69 70					
		0.395	<1.01	29	<del>  </del>	71		$\Leftrightarrow$	$ \Leftrightarrow $	$ \leq  $	
		0.395	<1.01	26		72				$ \Leftrightarrow $	
		0.395	<1.01	31	<del>                                     </del>	73					
		0.398	<1.01	45		74				$\Leftrightarrow$	
		0.395	<1.01	47	اسطيت	75		$\Leftrightarrow$			
	A 446	0.392	<1.01	20		76					
		0.393	<1.01	42	···( <b>53</b> 7)	77					
35	5										
36											
37				52						$\Leftrightarrow$	
38											
39	><							52			
40	><			$\Rightarrow \overline{}$	>2	52		52			
41		><									
42	><	><						>			
43											



# Table of Contents Quality Assurance Documents For Workorder: 64880/1.0

Page: 7
Date: 04/15/04
User ID: DURHAM

Customer: 8780 - PRINCETON PLASMA PHYSICS LAB
Customer P.O.: S-04344-F
Customer Part ID: SE121 - NSCX Vacuum Vessel Prototype

197 17 70 Inspection Data Checklist: 3 steps

# **SE121-001P-2 PANEL 5 - DIE FORMED PANEL**

Item#	Sub	Op_	Pc	Document Description / Material Description / File Name / Heat Lot
198	18	10	10	Material Certification: / SE121-001P-2 PANEL # 5 - PANEL BLANK .375" THK INCONEL 625 - mc094089.tif / 2650 2 6877
199	18	10		Inspection Data Checklist: 3 steps
200	18	30		Furnace charts: FURNACE CHART - mc095443.pdf
201	18	30		Certification: H/T CERTIFICATE - Same as Item #200
202	18	31		Inspection Data Checklist: 1 steps
203	18	35		Inspection Data Checklist: 1 steps
204	18	40		Inspection Data Checklist: 1 steps
205	18	70		Test Certification: SE121-001P-1MTM - mc096173.tif
206	18	70		Inspection Data Checklist: 3 steps

#### SE121-001P-3

Item#	Sub	Op_	Pc	Document Description / Material Description / File Name / Heat Lot
207	29	10		Inspection Data Checklist: 1 steps
208	29	20	10	Material Certification: / INCONEL 625_660 - SHEET,NICKEL ALLOY .125" THK - Same as Item #11 / 2650 3 6874
209	29	30		Inspection Data Checklist: 1 steps
210	29	40		Inspection Data Checklist: 5 steps
211	29	50		Inspection Data Checklist: 5 steps
212	29	50		Nondestructive Visual Test Certification #7951 - MTM WELD INSPECTION FORM
213	29	70		Inspection Data Checklist: 3 steps

# SE121-003P - NCSX PVVS COMPLETE Qty: 1

Item#	Sub	Op	Pc	Document Description / Material Description / File Name / Heat Lot
214	0	20		MTM NDT Cert: CLEANLINESS CERTIFICATION -
215	39	10		Inspection Data Checklist: 5 steps
216	39	10		Nondestructive Visual Test Certification #8489 - MTM WELD INSPECTION FORM
217	39	30		Inspection Data Checklist: 5 steps
218	39	40		Map(s): SE121-001P-1MTM -
219	39	40		Map(s): SE121-001P-1MTM -
220	39	40		Map(s): SE121-001P-1MTM -
221	39	40		Map(s): SE121-001P-1MTM -
222	39	40		Map(s): SE121-001P-1MTM -
223	39	40		Map(s): SE121-001P-1MTM -
224	39	40		Inspection Data Checklist: 5 steps

# SE121-003P-4 - WELD BACKING RING

<u>Item#</u>	Sub	Op_	Pc	Document Description / Material Description / File Name / Heat Lot
225	25	10	10	Material Certification: / INCONEL 625_660 - SHEET,NICKEL ALLOY .125" THK - mc093762.tif / 2650 3 6874
226	25	20		Inspection Data Checklist: 5 steps
227	25	20		Nondestructive Visual Test Certification #8545
228	25	40		Inspection Data Checklist: 2 steps

 $n:\ \ mtmapps\ \ mtqapla 9.qrp$ 



Page: 103 Date: 04/15/04 User ID: DURHAM

Quality Assurance Documentation for Part ID: SE121-001P-2 PANEL 4 - Item: 197

Workorder: 64880/1-0 Sub:17 Op:70

	D	rawing ID: SE121-001P Rev: 0	INSPECTION INS	TRUC	TIONS	]	RESULTS	INS	PECTED	BY	
SHEET	ZONE	CHARACTERISTIC	GAGE/EQUIP	BY	SAMPL	SER#	DATA/REMARKS	INSP	VERFD	AUDIT	]
*				QA		J-1165	< 1.01	854			A
(10)		Magnetic Permeability 1.01 Max						02-09-0			ĺ
*				QA		J-1180	CHECKS TO 47	854			R
	Ì	32 MICRO-INCH SURFACE FINISH		ĺ				İ	ĺ		
(20)		(INTERIOR (CONCAVE) SIDE)						02-09-0			
*		(g   .094")		QA		J-1149	< .094	854			A
(30)		.094" Max Gap (Part Surface To gauge)				MTMFX2906		02-09-0			ĺ



Page: 104 Date: 04/15/04 User ID: DURHAM

Quality Assurance Documentation for Part ID: SE121-001P-2 PANEL 5 - Item: 198

Workorder: 64880/1-0 Sub:18 Op:10

	D	rawing ID: SE121-001P Rev: A	INSPECTION INS	TRUC	TIONS		RESULTS	INS	PECTED	BY	
SHEET	ZONE	CHARACTERISTIC	GAGE/EQUIP	BY	SAMPL	SER#	DATA/REMARKS	INSP	VERFD	AUDIT	
*				QA		J-1165	<1.01	363			A
ĺ	Ì	Magnetic Permeability 1.0 Max.							j		
(10)		(Panel Blank)						02-11-0			
*				QA		J-160	.415	085			A
Ì	j	.375 (+.040/-0)			j			İ	į		ĺ
(20)		(Panel Blank)						10-02-0			
*				QA		VISUAL	GOOD	085			A
Ì	Ì	SURFACE FINISH:							ĺ		
		SMOOTH, CLEAN, NO HEAVY SCRAPES,									
		PITS, OR GOUGES									
(30)		(Panel Blank)						10-02-0			

<del></del>	CER	TIFICAT	ION OF	TESTS • R	APPORT	D'ESSAIS	CERTIFI	E • WERK	SZEUGNE	<u> </u>		]			CUST	omer co				
Invoke No No. De Facture Reckwangs Nr 391396005-0	Date En Date Dy Co Bestelle 08/15	tered manature pluss		Customyr Rei Reference C Kundenhand PO3-032	erenor Heni Klaten		Repi Rapi Zenj	per No. Just No gair No 1915051		Pages of f Page de F Anzobi der 1 Of	'ages Seiten		HAYI nternat			103	laynes Inte 20 West Pa PO Box komo, Indi	rk Avenu 9013		
MAJOR T 1458 E 19 NDIANA IN 46218	OOL AI TH ST POLIS	ND MA	CHIN	E INC		Sale To - Desti MAJOR 1458 E INDIAN IN 4621	TOOI 19TH S IOPAN	LAND) ST JIS	MACHI	NE IN	<del></del>	SEI HA' NAI	YNES(E DCAP (	x 0/0 ?-2 PAN () 625 A CERTIF	NEL 5 ALLOY ICATE:	PLATE NUMB	i • Material B	enbreibung	-	
pecification + Spet USTM-13-443 F			<u></u>			<del> </del>		Qu	wentley Orders sacie Comman Bestellessunge	dee	Quantity Shipper Quantitie Expedies Lielermongs	~	<i>-</i>	· v - v - v - v - v - v - v - v - v - v						
Heat Number							,			Charge Chir	nique • Chem	ńsche Am P	edyser S	T Si	Ti	<del></del> ν	, w		1	
Charge Nr 2650 3 6877	Al .	В	0.030	(5)-(1) (5)(3-(1) (3.52	Co <0.10	21.42	Ca	4.46	0.28	Mo 8.56	Ni 60.11	0.006	0.004	0.17	8.29	<del> </del>	<del>                                     </del>	+	<del> </del>	┼~
	Ligste)	Ta	20	Hi	Sc	La	<u> इस्</u> टेडक	Pb	Mg	Y	Ag	u u	C4	A) Y)	Ni+Cu					
2650 3 6877																				
Certified By • Certification S	Certific Par upervisor/T	• Beschei echnician	inigi Dure	h: Paul Gu	est				09/15/03											
Yau	PE	), 2	Tu	المقا							-					SEP 1	9 200	3		
1	, ,		منب		•						1					Orne	28 VH	~	a	A

CHARACLA CHARLACHER AND THE CONTROL AND AND A CONTROL AND A CONTROL AND A CONTROL AND A CONTROL AND A CONTROL AND A CONTROL AND A CONTROL AND A CONTROL AND A CONTROL AND A CONTROL AND A CONTROL AND A CONTROL AND A CONTROL AND A CONTROL AND A CONTROL AND A CONTROL AND A CONTROL AND A CONTROL AND A CONTROL AND A CONTROL AND A CONTROL AND A CONTROL AND A CONTROL AND A CONTROL AND A CONTROL AND A CONTROL AND A CONTROL AND A CONTROL AND A CONTROL AND A CONTROL AND A CONTROL AND A CONTROL AND A CONTROL AND A CONTROL AND A CONTROL AND A CONTROL AND A CONTROL AND A CONTROL AND A CONTROL AND A CONTROL AND A CONTROL AND A CONTROL AND A CONTROL AND A CONTROL AND A CONTROL AND A CONTROL AND A CONTROL AND A CONTROL AND A CONTROL AND A CONTROL AND A CONTROL AND A CONTROL AND A CONTROL AND A CONTROL AND A CONTROL AND A CONTROL AND A CONTROL AND A CONTROL AND A CONTROL AND A CONTROL AND A CONTROL AND A CONTROL AND A CONTROL AND A CONTROL AND A CONTROL AND A CONTROL AND A CONTROL AND A CONTROL AND A CONTROL AND A CONTROL AND A CONTROL AND A CONTROL AND A CONTROL AND A CONTROL AND A CONTROL AND A CONTROL AND A CONTROL AND A CONTROL AND A CONTROL AND A CONTROL AND A CONTROL AND A CONTROL AND A CONTROL AND A CONTROL AND A CONTROL AND A CONTROL AND A CONTROL AND A CONTROL AND A CONTROL AND A CONTROL AND A CONTROL AND A CONTROL AND A CONTROL AND A CONTROL AND A CONTROL AND A CONTROL AND A CONTROL AND A CONTROL AND A CONTROL AND A CONTROL AND A CONTROL AND A CONTROL AND A CONTROL AND A CONTROL AND A CONTROL AND A CONTROL AND A CONTROL AND A CONTROL AND A CONTROL AND A CONTROL AND A CONTROL AND A CONTROL AND A CONTROL AND A CONTROL AND A CONTROL AND A CONTROL AND A CONTROL AND A CONTROL AND A CONTROL AND A CONTROL AND A CONTROL AND A CONTROL AND A CONTROL AND A CONTROL AND A CONTROL AND A CONTROL AND A CONTROL AND A CONTROL AND A CONTROL AND A CONTROL AND A CONTROL AND A CONTROL AND A CONTROL AND A CONTROL AND A CONTROL AND A CONTROL AND A CONTROL AND A CONTROL AND A CONTROL AND A CONTROL AND A CONTROL AND A CONTROL AND A CONTROL AND

Inveice No No. De Pacture Reclamage Nr 391396005-0	Date E Date Dr C Bestelle	otered earm#nde defuns	Customer Reference Reference Client Kunstenberedlideren P03-03297			RT D'ESSAIS CERTIFIE • WERK Rapart No. Rapport No. 7-engnis No. 20030915051				Pages of Pages Page de Pages Anzalvi der Seiten 2 Of 4			HAYNES International			CUSTOMER COPY  Haynes International 1020 West Park Avenue PO Box 9013 Kokomo, Indiana, 46902				
MAJOR T MAJOR T .458 E 19 NDIANA N 46218	OOL AI TH ST POLIS		HINE	E INC	:	MA 1458 IND	JOR TO JOR TO 8 E 19TH JIANAP 46218	OL AND I ST DLIS	MACHIN	E INC	. <u> </u>	SEI HA NA	75 x 0/0 1 21-001P YNES(R DCAP C	Froduct Rescription ( 0/0 -2 PANEL ) 625 ALL ERTIFICA 0E, EN 102	5 OY PLA TE NUM	TE MBER	rial Reshreibi			
ecification + Spee STM-B-443 R	·							Quantity Quantity Restelle 1 PC	omm gridee	Quantity : Quantitie i Lieferit C	spedies		·	ŕ						
Tensile Test at Room Temperature a Essai De Traction A Temp. Ambiante a Zugversuch Bei Raum Temp.						Tensile Test at Elevated Temperature + Essai De Traction A Hit. Temp.  Warm Zugrersuch						Stress Rupture Temperature & Essai A Charge De Rupture Zeitstandversuch								
Ultmoste Zugfęstigkein	]9ê Yîndel L/ma. Élast A.1%	0.2% Yield Line Elast A 0.2% 0.2% Striesky crize	M Elangia	%RA %RA		Tesi Essai Versuch Tempy	Ukimate Zugfanigkair	1% Yield Lim. Clast A 1% 1% Strictly star	0.2% Yield Lim. Elses A 0.2% 0.2% Stricology mass	% Elong in % Alleng EN % Detining	%RA "		l'est Essai Versuch Ferup:	Stress Constrainte Spattnang	Hours Actives Standed	94 Mong In 94 Allong EN 94 Pelanang	% RA % RA			
31000 PSI		65500 PSI	47 %		(1) (A)															
ertified By • Certification Su	ip <del>erv</del> isor/To	Beschelnig				<u> </u>		09/15	(1):	<u> </u> 203902800	<u> </u>			,						

	C	ERTIFI	CATIO	N OF TE	STS • R	APPOR?	D'ESSA	S CERTIFE	E + WERK	SZEUGN	is			}			C	USTOME	R COPY				
Invetor No No. De Pacture Restatogs No 391396005-0	Date Date De Beste	Entermi Communde Adatum 15/03		Č	uriamer Rei Reference ( nedesbestd P03-032	eronce Bent Maten		Rep Rap Zes	ort No. port No pala Nr 1915()51		Pag Peg Ante	es of Page so de Page hi don Seil 3 O í 4			YN				1020 We	Bbx 901	Avenue 3		
458 E 19	100L A		MAC]	HINE	INC		MAJC	or TOOI	AND I	MACH	IINE	INC		0.375 x SE121-	0/0 5	0/0	•	•	frague + Mat				
NDIANA							1	NAPOL						HAYN					ATE .	-			
N 46218							4	218 U						NADC S400E,	AP C	ERTI	FICA'	TE NU	MBER	0089			
secification - Spec STM-B-443 f	·			<u></u> .	••••••••••••••••••••••••••••••••••••••	<del></del>	·•		Quantity ( Quantity Con Bestellen PC	mana sidee	Q Qr	mantity St ranging Ki Lieferme	lpgred predict			<b>, -</b> -			-				
Annested Hisraness Incette Record	Aged fits Durette Geakert I	vacili i		G	Graio Sa Fromeur De Karagroei	Grain	<del>.</del>	FGA .	Vallarmity	Cor	rresion Ra	ļt T	Daidation R	(arte	Charpy 1	mpari Test		<del> · · · · ·</del>	ČN	ep Buptar			
segizzes Hateria		<del></del>	Gruin afes	Presentinger Contin Size	Rosery, Graun	Universy. Grain %	ALA	Attack Pleytin	<del> </del>	Carros		Test Mendels		Tangbarra Avg	Toughness	Todatana 2	Toughness	Feel Feeli Varauch Pomps	Guerainte Congrainte Spakeung	Hours Montos Standon	% Flowy in % Alking EN % Delump	% Elekog ( 25 Mas	*
98 HRB			Ř																				
ertified By a critification Si		Technic	ian			st			09/15	/03	(1) 203	902800	<del></del>										

invoice No No. De Facture Brehaungs Nr 391396005-D	Date Entered Date De Commande Beschläurum 08/15/03	Customer Reference Reference Custo Kundenhosjulikaten PO3-03297		Raport No. Rapport No. Zengais No. 10030915051	Pages of Tages Fage de Pages Ansahl der Seleso 4 Of 4	HAYNES International	Haynes International 1020 West Park Avenue PO Bux 9013 Kokomo, Indiana, 46902
MAJOR TO 1458 E 19T	8 E 19TH ST 1458 E 19 DIANAPOLIS INDIANA				HINE INC	0.375 x 0/0 x 0/0 SE121-001P-2 PANEL 5 HAYNES(R) 625 ALLO NADCAP CERTIFICAT S400E, S1000E, EN 1026	Y PLATE - TE NUMBER 0089
					Quantity Shipped Quantity Expedies Liefermongs 1 PC		

Certified By • Certifie Par • Bescheinigt Dorch: Paul Guest Certification Supervisor/Technician

Mill Orders Used: 2039028001 (1 PC)

(A) 1750 °F to 1950 °F

09/15/03

Paul O. Duest



# Certificate of Conformance EXOTIC METAL TREATING INC.

Certificate # 46917

6234 E. Hanna Avenue • Indianapolis, Indiana

Vendor Code # 0013

P.O. # P04-00028

Exotic Metal Treating Inc. hereby certifies that all materials used in the manufacture of parts CONFORMS to the material and/or manufacturing specifications indicated in drawings or specifications as called for on purchase order referenced hereon. Test reports are on file with us or with our suppliers for examination and indicate conformance with the applicable requirements. The parts listed below are processed in accordance with the drawings or specifications called for on referenced purchase order that are current on the date on which the order was accepted. Pertinent details of the work performed are on file at this facility under the process heat number listed hereon.

HEAT # 04-14 DATE SHIPPED 1-7-04

QUANTITY

DESCRIPTION

1 PC

#SE121-001P-2 PANEL 5D JOB #64880-5/2

1 PC

#SE121-001P-2 PANEL 5 JOB #64880-18/1

**MATERIAL: INCO 625** 

SOLUTION ANNEALED PER AMS-2774 DATED JULY 1995 1900°F ± 15°F FOR 45 MINUTES ± 5 MINUTES RAPID AIR COOLED TO 1000°F & AIR COOLED.

Sworn and subscribed to before the...

on 1-7-04

Notary Purille Mergah Comply - State Ostroliana

My commission expires 19-36-09

(Title)

																		. ::			: :		•
(6)	130/		6		86	8	DE8			12	30						1728				: :	2150	
+17//	///	7	5		e s	9	3 5 6			12	90	<del>,</del>					1726			1		2150	
		A	\4 \4 		77.	3	E	The second second		1 1	96						1720	· 	:		: ;	2150	
	20	34		Part	W.						Þþ						720					2450	
15	839				186	<b>9</b>	DE P			1 1 2	मह						720					2150	
1.7	# <b>5 W</b>	i ki	1							1 4 2	Þΰ	 				! !!!	47 a e		: 1		:, !;	24 6	
· 1 · 1 · 1 · 1					84 34						111		١,;	HCLUR	111			1 1	figer There			1	· · · · ·
												TIC HAN							NC. , IN 46		; <b>; ;</b> ]		
		)\\¤	04		7	2004			QT	AD Y:	#: <u>0</u> 2 488	4-14 3 2 3 -5	ine l	! ! _50	MATI P/N:_ #	SE 64	121- Pawe 880	00) - 18	P. i	2			
				82	092				RE	F. SF	EC.:		20	/ <del> /</del> 7	4 M	3		14		<u> </u>		: :	

		5 <b>X</b> 5.12 <b>5</b>							
			ຶ້ນ	· V	200	2150	<u>8</u>	10. 20.	
				<u>e.</u> q	M	ਜ਼ ਦ ਹ	<del>४।</del> एउ	eri Ju	
				• •	ļ-				
		1		· · · · · · · · · · · · · · · · · · ·			·		
						ঞ্			<u>.</u>
						9 d			
					<b>49</b>	തു	<b>6</b>		
					Ç.j	전 (2)		(X:	
· · · · ·			<b></b>	<del>रा</del> 	*	ਜੋ ਲੈ	**		ļ
					ļ				
		Communication of a second communication of a second communication of a second communication of a second communication of a second communication of a second communication of a second communication of a second communication of a second communication of a second communication of a second communication of a second communication of a second communication of a second communication of a second communication of a second communication of a second communication of a second communication of a second communication of a second communication of a second communication of a second communication of a second communication of a second communication of a second communication of a second communication of a second communication of a second communication of a second communication of a second communication of a second communication of a second communication of a second communication of a second communication of a second communication of a second communication of a second communication of a second communication of a second communication of a second communication of a second communication of a second communication of a second communication of a second communication of a second communication of a second communication of a second communication of a second communication of a second communication of a second communication of a second communication of a second communication of a second communication of a second communication of a second communication of a second communication of a second communication of a second communication of a second communication of a second communication of a second communication of a second communication of a second communication of a second communication of a					n de la deservación de la deservación de la deservación de la defensión de la defensión de la defensión de la d La defensión de la		
				The same					
	######################################								
							, ,		<u> </u>
**************************************	And the second second second second second second second second second second second second second second second second second second second second second second second second second second second second second second second second second second second second second second second second second second second second second second second second second second second second second second second second second second second second second second second second second second second second second second second second second second second second second second second second second second second second second second second second second second second second second second second second second second second second second second second second second second second second second second second second second second second second second second second second second second second second second second second second second second second second second second second second second second second second second second second second second second second second second second second second second second second second second second second second second second second second second second second second second second second second second second second second second second second second second second second second second second second second second second second second second second second second second second second second second second second second second second second second second second second second second second second second second second second second second second second second second second second second second second second second second second second second second second second second second second second second second second second second s		<b></b>	<b>§</b>	<b>)</b>		<u> </u>	<b>S</b>	
		per que communication de la communication de la communication de la communication de la communication de la communication de la communication de la communication de la communication de la communication de la communication de la communication de la communication de la communication de la communication de la communication de la communication de la communication de la communication de la communication de la communication de la communication de la communication de la communication de la communication de la communication de la communication de la communication de la communication de la communication de la communication de la communication de la communication de la communication de la communication de la communication de la communication de la communication de la communication de la communication de la communication de la communication de la communication de la communication de la communication de la communication de la communication de la communication de la communication de la communication de la communication de la communication de la communication de la communication de la communication de la communication de la communication de la communication de la communication de la communication de la communication de la communication de la communication de la communication de la communication de la communication de la communication de la communication de la communication de la communication de la communication de la communication de la communication de la communication de la communication de la communication de la communication de la communication de la communication de la communication de la communication de la communication de la communication de l	N	OI.	<u> </u>	7 27	0		
,									
									and grames of property control of charge
						ar eren an adaren eran eran eran eran eran eran eran	1-1-1-1-1-1-1-1-1-1-1-1-1-1-1-1-1-1-1-		
					- 161				
					<u> </u>	**************************************			
						907 047 00	The state of the state of the state of the state of the state of the state of the state of the state of the state of the state of the state of the state of the state of the state of the state of the state of the state of the state of the state of the state of the state of the state of the state of the state of the state of the state of the state of the state of the state of the state of the state of the state of the state of the state of the state of the state of the state of the state of the state of the state of the state of the state of the state of the state of the state of the state of the state of the state of the state of the state of the state of the state of the state of the state of the state of the state of the state of the state of the state of the state of the state of the state of the state of the state of the state of the state of the state of the state of the state of the state of the state of the state of the state of the state of the state of the state of the state of the state of the state of the state of the state of the state of the state of the state of the state of the state of the state of the state of the state of the state of the state of the state of the state of the state of the state of the state of the state of the state of the state of the state of the state of the state of the state of the state of the state of the state of the state of the state of the state of the state of the state of the state of the state of the state of the state of the state of the state of the state of the state of the state of the state of the state of the state of the state of the state of the state of the state of the state of the state of the state of the state of the state of the s		
						र्स से	and the second second second second second second second second second second second second second second second second second second second second second second second second second second second second second second second second second second second second second second second second second second second second second second second second second second second second second second second second second second second second second second second second second second second second second second second second second second second second second second second second second second second second second second second second second second second second second second second second second second second second second second second second second second second second second second second second second second second second second second second second second second second second second second second second second second second second second second second second second second second second second second second second second second second second second second second second second second second second second second second second second second second second second second second second second second second second second second second second second second second second second second second second second second second second second second second second second second second second second second second second second second second second second second second second second second second second second second second second second second second second second second second second second second second second second second second second second second second second second second second second second second second second second s		
				ys:					1
								1	
	1 man de des des des des de la compansión de la compansión de la compansión de la compansión de la compansión de la compansión de la compansión de la compansión de la compansión de la compansión de la compansión de la compansión de la compansión de la compansión de la compansión de la compansión de la compansión de la compansión de la compansión de la compansión de la compansión de la compansión de la compansión de la compansión de la compansión de la compansión de la compansión de la compansión de la compansión de la compansión de la compansión de la compansión de la compansión de la compansión de la compansión de la compansión de la compansión de la compansión de la compansión de la compansión de la compansión de la compansión de la compansión de la compansión de la compansión de la compansión de la compansión de la compansión de la compansión de la compansión de la compansión de la compansión de la compansión de la compansión de la compansión de la compansión de la compansión de la compansión de la compansión de la compansión de la compansión de la compansión de la compansión de la compansión de la compansión de la compansión de la compansión de la compansión de la compansión de la compansión de la compansión de la compansión de la compansión de la compansión de la compansión de la compansión de la compansión de la compansión de la compansión de la compansión de la compansión de la compansión de la compansión de la compansión de la compansión de la compansión de la compansión de la compansión de la compansión de la compansión de la compansión de la compansión de la compansión de la compansión de la compansión de la compansión de la compansión de la compansión de la compansión de la compansión de la compansión de la compansión de la compansió						مستون میگی آمویشور میان با در روی برد. معاون با این در در میشور میرو می و در میگرد. معاون در میروندی در بروی در در میگرد.		
				Ď.	70 70		Č.	(3)	
			<del></del>	And the second second second second second second second second second second second second second second second second second second second second second second second second second second second second second second second second second second second second second second second second second second second second second second second second second second second second second second second second second second second second second second second second second second second second second second second second second second second second second second second second second second second second second second second second second second second second second second second second second second second second second second second second second second second second second second second second second second second second second second second second second second second second second second second second second second second second second second second second second second second second second second second second second second second second second second second second second second second second second second second second second second second second second second second second second second second second second second second second second second second second second second second second second second second second second second second second second second second second second second second second second second second second second second second second second second second second second second second second second second second second second second second second second second second second second second second second second second second second second s				enamenta de la companya de la companya de la companya de la companya de la companya de la companya de la companya de la companya de la companya de la companya de la companya de la companya de la companya de la companya de la companya de la companya de la companya de la companya de la companya de la companya de la companya de la companya de la companya de la companya de la companya de la companya de la companya de la companya de la companya de la companya de la companya de la companya de la companya de la companya de la companya de la companya de la companya de la companya de la companya de la companya de la companya de la companya de la companya de la companya de la companya de la companya de la companya de la companya de la companya de la companya de la companya de la companya de la companya de la companya de la companya de la companya de la companya de la companya de la companya de la companya de la companya de la companya de la companya de la companya de la companya de la companya de la companya de la companya de la companya de la companya de la companya de la companya de la companya de la companya de la companya de la companya de la companya de la companya de la companya de la companya de la companya de la companya de la companya de la companya de la companya de la companya de la companya de la companya de la companya de la companya de la companya de la companya de la companya de la companya de la companya de la companya de la companya de la companya de la companya de la companya de la companya de la companya de la companya de la companya de la companya de la companya de la companya de la companya de la companya de la companya de la compan	
					.53.	(2) (C)		A CONTRACTOR OF THE CONTRACTOR OF THE CONTRACTOR OF THE CONTRACTOR OF THE CONTRACTOR OF THE CONTRACTOR OF THE CONTRACTOR OF THE CONTRACTOR OF THE CONTRACTOR OF THE CONTRACTOR OF THE CONTRACTOR OF THE CONTRACTOR OF THE CONTRACTOR OF THE CONTRACTOR OF THE CONTRACTOR OF THE CONTRACTOR OF THE CONTRACTOR OF THE CONTRACTOR OF THE CONTRACTOR OF THE CONTRACTOR OF THE CONTRACTOR OF THE CONTRACTOR OF THE CONTRACTOR OF THE CONTRACTOR OF THE CONTRACTOR OF THE CONTRACTOR OF THE CONTRACTOR OF THE CONTRACTOR OF THE CONTRACTOR OF THE CONTRACTOR OF THE CONTRACTOR OF THE CONTRACTOR OF THE CONTRACTOR OF THE CONTRACTOR OF THE CONTRACTOR OF THE CONTRACTOR OF THE CONTRACTOR OF THE CONTRACTOR OF THE CONTRACTOR OF THE CONTRACTOR OF THE CONTRACTOR OF THE CONTRACTOR OF THE CONTRACTOR OF THE CONTRACTOR OF THE CONTRACTOR OF THE CONTRACTOR OF THE CONTRACTOR OF THE CONTRACTOR OF THE CONTRACTOR OF THE CONTRACTOR OF THE CONTRACTOR OF THE CONTRACTOR OF THE CONTRACTOR OF THE CONTRACTOR OF THE CONTRACTOR OF THE CONTRACTOR OF THE CONTRACTOR OF THE CONTRACTOR OF THE CONTRACTOR OF THE CONTRACTOR OF THE CONTRACTOR OF THE CONTRACTOR OF THE CONTRACTOR OF THE CONTRACTOR OF THE CONTRACTOR OF THE CONTRACTOR OF THE CONTRACTOR OF THE CONTRACTOR OF THE CONTRACTOR OF THE CONTRACTOR OF THE CONTRACTOR OF THE CONTRACTOR OF THE CONTRACTOR OF THE CONTRACTOR OF THE CONTRACTOR OF THE CONTRACTOR OF THE CONTRACTOR OF THE CONTRACTOR OF THE CONTRACTOR OF THE CONTRACTOR OF THE CONTRACTOR OF THE CONTRACTOR OF THE CONTRACTOR OF THE CONTRACTOR OF THE CONTRACTOR OF THE CONTRACTOR OF THE CONTRACTOR OF THE CONTRACTOR OF THE CONTRACTOR OF THE CONTRACTOR OF THE CONTRACTOR OF THE CONTRACTOR OF THE CONTRACTOR	
					Ì	e ∰a wata	[.		<b>!</b> <i>!</i>
		1		:		**		1	1

	ı		.1	}		- ५० १५)	} •
μ · · · · · · · · · · · · · · · · · · ·	-		.]	! 		15d - 1	
	\\\\\\\\\\\\\\\\\\\\\\\\\\\\\\\\\\\\\\					(	ļ. 
<u>j</u> u -	<b>1 1 2</b>	- <b>4</b>	<u> </u>				
Salahan da salah	14			and the second second second second second second second second second second second second second second second second second second second second second second second second second second second second second second second second second second second second second second second second second second second second second second second second second second second second second second second second second second second second second second second second second second second second second second second second second second second second second second second second second second second second second second second second second second second second second second second second second second second second second second second second second second second second second second second second second second second second second second second second second second second second second second second second second second second second second second second second second second second second second second second second second second second second second second second second second second second second second second second second second second second second second second second second second second second second second second second second second second second second second second second second second second second second second second second second second second second second second second second second second second second second second second second second second second second second second second second second second second second second second second second second second second second second second second second second second second second second second second second second second second second second second second second second second second second s	; ; ; ; ; ; ; ; ; ; ; ; ; ; ; ; ; ; ; ;		
11 Th	(ii)	के <b>क</b> िएक				1	
and the second	W	* +^	. ``				- · · · · · · · · · · · · · · · · · · ·
34.04	}			·			
	<u>                                     </u>					/	
	ļ <b>-</b>		<del>-</del>				
		1703					<del></del>
10	- 46	(A)	<del>*************************************</del>				
	(2)		j o	1			
755					ļ		
111	- <del></del>		<del>#</del>	and annual transfer of the transfer of the transfer of the transfer of the transfer of the transfer of the transfer of the transfer of the transfer of the transfer of the transfer of the transfer of the transfer of the transfer of the transfer of the transfer of the transfer of the transfer of the transfer of the transfer of the transfer of the transfer of the transfer of the transfer of the transfer of the transfer of the transfer of the transfer of the transfer of the transfer of the transfer of the transfer of the transfer of the transfer of the transfer of the transfer of the transfer of the transfer of the transfer of the transfer of the transfer of the transfer of the transfer of the transfer of the transfer of the transfer of the transfer of the transfer of the transfer of the transfer of the transfer of the transfer of the transfer of the transfer of the transfer of the transfer of the transfer of the transfer of the transfer of the transfer of the transfer of the transfer of the transfer of the transfer of the transfer of the transfer of the transfer of the transfer of the transfer of the transfer of the transfer of the transfer of the transfer of the transfer of the transfer of the transfer of the transfer of the transfer of the transfer of the transfer of the transfer of the transfer of the transfer of the transfer of the transfer of the transfer of the transfer of the transfer of the transfer of the transfer of the transfer of the transfer of the transfer of the transfer of the transfer of the transfer of the transfer of the transfer of the transfer of the transfer of the transfer of the transfer of the transfer of the transfer of the transfer of the transfer of the transfer of the transfer of the transfer of the transfer of the transfer of the tra			<del>    </del> -
- 70 ON	<b></b>	198	<u> </u>				
10 01 <u>10</u>		14 Dr	<u> </u>		····		19
6							
		<del> </del>			† -··		
200		000 10100				13 35 65	
- P) (A	ļ <u>.</u>		na da se esta con con esta en esta esta en	1	<u> </u>	er, group, and an examination of the control of the control of the control of the control of the control of the control of the control of the control of the control of the control of the control of the control of the control of the control of the control of the control of the control of the control of the control of the control of the control of the control of the control of the control of the control of the control of the control of the control of the control of the control of the control of the control of the control of the control of the control of the control of the control of the control of the control of the control of the control of the control of the control of the control of the control of the control of the control of the control of the control of the control of the control of the control of the control of the control of the control of the control of the control of the control of the control of the control of the control of the control of the control of the control of the control of the control of the control of the control of the control of the control of the control of the control of the control of the control of the control of the control of the control of the control of the control of the control of the control of the control of the control of the control of the control of the control of the control of the control of the control of the control of the control of the control of the control of the control of the control of the control of the control of the control of the control of the control of the control of the control of the control of the control of the control of the control of the control of the control of the control of the control of the	
<u> </u>							
		0. UO	<b></b>			مورز نید. : بست می میسید. مراز	
	1 2	4 10 D		**************************************			
				ļ		198	
	·				The state of the state of the state of the state of the state of the state of the state of the state of the state of the state of the state of the state of the state of the state of the state of the state of the state of the state of the state of the state of the state of the state of the state of the state of the state of the state of the state of the state of the state of the state of the state of the state of the state of the state of the state of the state of the state of the state of the state of the state of the state of the state of the state of the state of the state of the state of the state of the state of the state of the state of the state of the state of the state of the state of the state of the state of the state of the state of the state of the state of the state of the state of the state of the state of the state of the state of the state of the state of the state of the state of the state of the state of the state of the state of the state of the state of the state of the state of the state of the state of the state of the state of the state of the state of the state of the state of the state of the state of the state of the state of the state of the state of the state of the state of the state of the state of the state of the state of the state of the state of the state of the state of the state of the state of the state of the state of the state of the state of the state of the state of the state of the state of the state of the state of the state of the state of the state of the state of the state of the state of the state of the state of the state of the state of the state of the state of the state of the s		
***************************************		<b></b> ₽ʒ		†			
a a a a grafit film and a second and a second and a second and a second and a second and a second and a second and a second and a second and a second and a second and a second and a second and a second and a second and a second and a second and a second and a second and a second and a second and a second and a second and a second and a second and a second and a second and a second and a second and a second and a second and a second and a second and a second and a second and a second and a second and a second and a second and a second and a second and a second and a second and a second and a second and a second and a second and a second and a second and a second and a second and a second and a second and a second and a second and a second and a second and a second and a second and a second and a second and a second and a second and a second and a second and a second and a second and a second and a second and a second and a second and a second and a second and a second and a second and a second and a second and a second and a second and a second and a second and a second and a second and a second and a second and a second and a second and a second and a second and a second and a second and a second and a second and a second and a second and a second and a second and a second and a second and a second and a second and a second and a second and a second and a second and a second and a second and a second and a second and a second and a second and a second and a second and a second and a second and a second and a second and a second and a second and a second and a second and a second and a second a second and a second and a second and a second and a second an							
eran marketing the second		17175	· ************************************				
<del></del>	1		57				<u> </u>
					and a superior control of the superior		<b>.</b>
	-			1		Anna	
		And the state of the state of the state of the state of the state of the state of the state of the state of the state of the state of the state of the state of the state of the state of the state of the state of the state of the state of the state of the state of the state of the state of the state of the state of the state of the state of the state of the state of the state of the state of the state of the state of the state of the state of the state of the state of the state of the state of the state of the state of the state of the state of the state of the state of the state of the state of the state of the state of the state of the state of the state of the state of the state of the state of the state of the state of the state of the state of the state of the state of the state of the state of the state of the state of the state of the state of the state of the state of the state of the state of the state of the state of the state of the state of the state of the state of the state of the state of the state of the state of the state of the state of the state of the state of the state of the state of the state of the state of the state of the state of the state of the state of the state of the state of the state of the state of the state of the state of the state of the state of the state of the state of the state of the state of the state of the state of the state of the state of the state of the state of the state of the state of the state of the state of the state of the state of the state of the state of the state of the state of the state of the state of the state of the state of the state of the state of the state of the state of the state of the state of the state of the state of the state of the state of t		. <b>≨</b> ,			·
	/					de la	1
	1			<b>I</b>	Į	Committee of the committee of the committee of the committee of the committee of the committee of the committee of the committee of the committee of the committee of the committee of the committee of the committee of the committee of the committee of the committee of the committee of the committee of the committee of the committee of the committee of the committee of the committee of the committee of the committee of the committee of the committee of the committee of the committee of the committee of the committee of the committee of the committee of the committee of the committee of the committee of the committee of the committee of the committee of the committee of the committee of the committee of the committee of the committee of the committee of the committee of the committee of the committee of the committee of the committee of the committee of the committee of the committee of the committee of the committee of the committee of the committee of the committee of the committee of the committee of the committee of the committee of the committee of the committee of the committee of the committee of the committee of the committee of the committee of the committee of the committee of the committee of the committee of the committee of the committee of the committee of the committee of the committee of the committee of the committee of the committee of the committee of the committee of the committee of the committee of the committee of the committee of the committee of the committee of the committee of the committee of the committee of the committee of the committee of the committee of the committee of the committee of the commit	the second of the second of the second
34: <sup>3</sup> Kanaa	4 - Winner	'ডি‡''	To the	· ·	1	14 10 10 di	1 — — — — — — — — — — — — — — — — — — —
	<b>5</b>	NA NA S D	10 20 0 90 0 0			10 va	
9 <b>6</b>	. <b>199</b>			4		<b>5</b>	the same of the same of the same of the same of the same of the same of the same of the same of the same of the same of the same of the same of the same of the same of the same of the same of the same of the same of the same of the same of the same of the same of the same of the same of the same of the same of the same of the same of the same of the same of the same of the same of the same of the same of the same of the same of the same of the same of the same of the same of the same of the same of the same of the same of the same of the same of the same of the same of the same of the same of the same of the same of the same of the same of the same of the same of the same of the same of the same of the same of the same of the same of the same of the same of the same of the same of the same of the same of the same of the same of the same of the same of the same of the same of the same of the same of the same of the same of the same of the same of the same of the same of the same of the same of the same of the same of the same of the same of the same of the same of the same of the same of the same of the same of the same of the same of the same of the same of the same of the same of the same of the same of the same of the same of the same of the same of the same of the same of the same of the same of the same of the same of the same of the same of the same of the same of the same of the same of the same of the same of the same of the same of the same of the same of the same of the same of the same of the same of the same of the same of the same of the same of the same of the same of the same of the same of the same of the sa
	1: '						1
Sound Supple 1997	L			4		- 122	
<b>秀</b>				1	1	- <del>-</del>	
<b>.</b>	1				<b>.</b>	ļ <del>"</del>	
± arminin	t	7161	· 1 · · · · · · · · · · · · · · · · · ·	<u> </u>	1	1	
						3 -	
97 K	<del> </del>	<u> </u>			1	· ************************************	1 · · · · · · · · · · · · · · ·
77.3	1			1	]	1 Table 1 Table 1	4
See a see	<b>-</b> }			·• - · · · · · · · · · · · · · · · · · ·		·	<del>                                      </del>
<u>.</u>		T. 1	<u> </u>	1	]	<b>1</b>	<b>1</b>
44		<b>₩ ©</b>	4	ļ .			1
1 (a) <b>juli</b>	<u> </u>	<del>2</del> 88	ριλ  + <sup>2</sup> 	1		1	
a. 40)	N	د السادل، الرحا	- N				
·	·	·	<b></b>	<b>†</b> - · · · · · · · · · · · · · · · · · ·	1	j	- S - 6
	4			ļ		1 i	ļ ļ
27 (A) 27 (A) 17 (A)	12.	·····································				<del> </del>	
का			.1	<b>,</b>	1 1 1	ខែល្ហ 🚆	
- ini				A	1	6 \$5 \$5 B	<u> </u>
743 ·	<b></b>						
	- <b> </b> · ·		4	1		1	<b>∮</b> • • • • • • • • • • • • • • • • • • •
••	1	1		<b>{</b>	1	· · -	1
	<b>!</b> ·	1		,	1	1	† †·
		a. t		-	,		1
(1.4) (1.4)	1 13	13 E	<u> </u>	+	•		1 Ex 1 12 -
ហ	i g	<u>or 1</u>	2150 2150	1		U	8 6 8 6
<u> </u>	1	<u> </u>	<u> </u>	.L		L	1 6 6
IA IA	P. 14 14 15 15 15 15 15 15 15 15 15 15 15 15 15	21 50 50	<u> </u>	1	<u> </u>	I	1 8 18

	2150		2159	54 54 59		5	2150	2,50	PALA PROGRAMMA SIAMAN R				- ]		0 10	/av
	21		તાં .	<u>र</u> च			ğ	8	Paris						22	
									iel iel ie. ie.			930	-:	<b>\\$</b> \\$\\$	105 (	
	1720	·	1720			9 7 	1720	60 CG			umumajaman umunna 7 pp	र्ग क क स			BC F	(2) (3)
					2	-			HATE		· ·	1				
	30		5				9.					DEG			6	
40-4	Ci H		(N)	Oi.		M .		1		4		100 1100 1100 1100 1100 1100 1100 1100			9	Cd H
	<b>9</b> 10		4				- 0	#					- 4 114		5	
alore as	860		99 99			X	<i>*/</i>								2	
		- 11 WARE - 12 WARE - 12 WARE - 12 WARE - 12 WARE - 12 WARE - 12 WARE - 12 WARE - 12 WARE - 12 WARE - 12 WARE - 12 WARE - 12 WARE - 12 WARE - 12 WARE - 12 WARE - 12 WARE - 12 WARE - 12 WARE - 12 WARE - 12 WARE - 12 WARE - 12 WARE - 12 WARE - 12 WARE - 12 WARE - 12 WARE - 12 WARE - 12 WARE - 12 WARE - 12 WARE - 12 WARE - 12 WARE - 12 WARE - 12 WARE - 12 WARE - 12 WARE - 12 WARE - 12 WARE - 12 WARE - 12 WARE - 12 WARE - 12 WARE - 12 WARE - 12 WARE - 12 WARE - 12 WARE - 12 WARE - 12 WARE - 12 WARE - 12 WARE - 12 WARE - 12 WARE - 12 WARE - 12 WARE - 12 WARE - 12 WARE - 12 WARE - 12 WARE - 12 WARE - 12 WARE - 12 WARE - 12 WARE - 12 WARE - 12 WARE - 12 WARE - 12 WARE - 12 WARE - 12 WARE - 12 WARE - 12 WARE - 12 WARE - 12 WARE - 12 WARE - 12 WARE - 12 WARE - 12 WARE - 12 WARE - 12 WARE - 12 WARE - 12 WARE - 12 WARE - 12 WARE - 12 WARE - 12 WARE - 12 WARE - 12 WARE - 12 WARE - 12 WARE - 12 WARE - 12 WARE - 12 WARE - 12 WARE - 12 WARE - 12 WARE - 12 WARE - 12 WARE - 12 WARE - 12 WARE - 12 WARE - 12 WARE - 12 WARE - 12 WARE - 12 WARE - 12 WARE - 12 WARE - 12 WARE - 12 WARE - 12 WARE - 12 WARE - 12 WARE - 12 WARE - 12 WARE - 12 WARE - 12 WARE - 12 WARE - 12 WARE - 12 WARE - 12 WARE - 12 WARE - 12 WARE - 12 WARE - 12 WARE - 12 WARE - 12 WARE - 12 WARE - 12 WARE - 12 WARE - 12 WARE - 12 WARE - 12 WARE - 12 WARE - 12 WARE - 12 WARE - 12 WARE - 12 WARE - 12 WARE - 12 WARE - 12 WARE - 12 WARE - 12 WARE - 12 WARE - 12 WARE - 12 WARE - 12 WARE - 12 WARE - 12 WARE - 12 WARE - 12 WARE - 12 WARE - 12 WARE - 12 WARE - 12 WARE - 12 WARE - 12 WARE - 12 WARE - 12 WARE - 12 WARE - 12 WARE - 12 WARE - 12 WARE - 12 WARE - 12 WARE - 12 WARE - 12 WARE - 12 WARE - 12 WARE - 12 WARE - 12 WARE - 12 WARE - 12 WARE - 12 WARE - 12 WARE - 12 WARE - 12 WARE - 12 WARE - 12 WARE - 12 WARE - 12 WARE - 12 WARE - 12 WARE - 12 WARE - 12 WARE - 12 WARE - 12 WARE - 12 WARE - 12 WARE - 12 WARE - 12 WARE - 12 WARE - 12 WARE - 12 WARE - 12 WARE - 12 WARE - 12 WARE - 12 WARE - 12 WARE - 12 WARE - 12 WARE - 12 WARE - 12 W	Tagles of			1						9 9 9 9 9 9 9 9 9 9 9 9 9 9 9 9 9 9 9				
	<u>ب</u>				1		<b>/</b> E	<u></u>				<b>V</b> C1			Y C	
	G M				1	(V)	<b>6</b>								***	
ا المراجعين المراجعين		A STATE OF THE STATE OF THE STATE OF THE STATE OF THE STATE OF THE STATE OF THE STATE OF THE STATE OF THE STATE OF THE STATE OF THE STATE OF THE STATE OF THE STATE OF THE STATE OF THE STATE OF THE STATE OF THE STATE OF THE STATE OF THE STATE OF THE STATE OF THE STATE OF THE STATE OF THE STATE OF THE STATE OF THE STATE OF THE STATE OF THE STATE OF THE STATE OF THE STATE OF THE STATE OF THE STATE OF THE STATE OF THE STATE OF THE STATE OF THE STATE OF THE STATE OF THE STATE OF THE STATE OF THE STATE OF THE STATE OF THE STATE OF THE STATE OF THE STATE OF THE STATE OF THE STATE OF THE STATE OF THE STATE OF THE STATE OF THE STATE OF THE STATE OF THE STATE OF THE STATE OF THE STATE OF THE STATE OF THE STATE OF THE STATE OF THE STATE OF THE STATE OF THE STATE OF THE STATE OF THE STATE OF THE STATE OF THE STATE OF THE STATE OF THE STATE OF THE STATE OF THE STATE OF THE STATE OF THE STATE OF THE STATE OF THE STATE OF THE STATE OF THE STATE OF THE STATE OF THE STATE OF THE STATE OF THE STATE OF THE STATE OF THE STATE OF THE STATE OF THE STATE OF THE STATE OF THE STATE OF THE STATE OF THE STATE OF THE STATE OF THE STATE OF THE STATE OF THE STATE OF THE STATE OF THE STATE OF THE STATE OF THE STATE OF THE STATE OF THE STATE OF THE STATE OF THE STATE OF THE STATE OF THE STATE OF THE STATE OF THE STATE OF THE STATE OF THE STATE OF THE STATE OF THE STATE OF THE STATE OF THE STATE OF THE STATE OF THE STATE OF THE STATE OF THE STATE OF THE STATE OF THE STATE OF THE STATE OF THE STATE OF THE STATE OF THE STATE OF THE STATE OF THE STATE OF THE STATE OF THE STATE OF THE STATE OF THE STATE OF THE STATE OF THE STATE OF THE STATE OF THE STATE OF THE STATE OF THE STATE OF THE STATE OF THE STATE OF THE STATE OF THE STATE OF THE STATE OF THE STATE OF THE STATE OF THE STATE OF THE STATE OF THE STATE OF THE STATE OF THE STATE OF THE STATE OF THE STATE OF THE STATE OF THE STATE OF THE STATE OF THE STATE OF THE STATE OF THE STATE OF THE STATE OF THE STATE OF THE STATE OF THE STATE OF THE STATE OF THE STATE OF THE STATE OF THE STATE OF THE STA					· · · · · · · · · · · · · · · · · · ·			-		2 2			9	



Page: 105 Date: 04/15/04 User ID: DURHAM

Quality Assurance Documentation for Part ID: SE121-001P-2 PANEL 5 - Item: 202

Workorder: 64880/1-0 Sub:18 Op:31

	D	rawing ID: SE121-001P Rev: 0	INSPECTION INS	TRUC	TIONS	F	RESULTS	INS	PECTED	BY	
SHEET	ZONE	CHARACTERISTIC	GAGE/EQUIP	BY	SAMPL	SER#	DATA/REMARKS	INSP	VERFD	AUDIT	]
*				QA			VISUAL	825			A
Ì	j	VERIFY HEAT TREAT CERTIFICATION			j j			İ	İ	İ	ĺ
		AND FURNACE CHART COMPLY WITH									
(10)		MTM PURCHASE ORDER REQUIREMEN						01-07-0			



Page: 106 Date: 04/15/04 User ID: DURHAM

Quality Assurance Documentation for Part ID: SE121-001P-2 PANEL 5 - Item: 203

Workorder: 64880/1-0 Sub:18 Op:35

	D	rawing ID: SE121-001P Rev: 0	INSPECTION INS	TRUC	TIONS	F	RESULTS	INS	PECTEL	) BY	]
SHEET	ZONE	CHARACTERISTIC	GAGE/EQUIP	BY	SAMPL	SER#	DATA/REMARKS	INSP	VERFD	AUDIT	
*				QA		J-1165	UNDER 1.01	085			A
		MAGNETIC PERMEABILITY OF ANNEAL							İ	İ	ĺ
(10)		1.01 MAX						01-16-0			



Page: 107 Date: 04/15/04 User ID: DURHAM

Quality Assurance Documentation for Part ID: SE121-001P-2 PANEL 5 - Item: 204

Workorder: 64880/1-0 Sub:18 Op:40

	D	rawing ID: SE121-001P Rev: 0	INSPECTION INS	STRUC	TIONS	F	RESULTS	INS	PECTED	BY	
SHEET	ZONE	CHARACTERISTIC	GAGE/EQUIP	BY	SAMPL	SER#	DATA/REMARKS	INSP	VERFD	AUDIT	
1*				MFG		J-642	.094" NOGO	407	363	1	A
(10)		.094" Max Gap (Part Surface To gauge)		QA				01-20-0	01-20-0		İ

64880 PF	PPL NCSX	PVVS INS	PECTION REC	CORD		Inspection	on Drawing	Number:	SE121-001	P-1MTM	Rev: OB
Inspection	n type: For	med Panel	interpass (	#)	After stru	uctural <del>weldi</del> ng	After w	elding Port	Final Inst	pection	
Part # / P	anel#: Sl	E121-00/ #5		Gage/Str	d S/N(s):	J-1009	J-11 <u>6</u> 5	J-1180	Date of Ins	pection:	02/10/2004
Point	Profile	Material	Magnetic	Surface	inspecto	r Point	Profile	Material	Magnetic	Surface	Inspector
Number	Deviation	Thickness	Permeability	Finish	Initials	Number	Deviation	Thickness	Permeabilit	t Finish	Initials
		0.424	<1.01	27				0.415	<1.01	18	
		0.424	<1.01	25				0.415	<1.01	16	
		0.425	<1.01	19			0.03	0.415		21	
		0.421	<1.01	20	7			0.410	<1.01	23	-4
		0.419	<1.01	21			0.02	0.415	<1.01	19	
		0.420	<1.01	18			0.078	0.424	<1.01	18	
7	<.010	0.422	<1.01	24			0.045	0.404	<1.01	27	
8	0.015	0.422	<1.01	21			0.078	0.419	<1.01	29	
	0.030	0.420	<1.01	20			0.015	0.419	<1.01	19	
10	0.040	0.420	<1.01	19		53	<.010	0.411	<1.01	28	1
	0.040	0.422	<1.01	18			0.03	0.403	<1.01	35 💥	, V
12	0.045	0.422	<1.01	18		55	0.063	0.415	<1.01	32	
13	0.055	0.423	<1.01	26			0.045	0.418	<1.01	28	(MFM)
14	0.062	0.423	<1.01	21		57	0.012	0.418	<1.01	27	
15	0.062	0.420	<1.01	27		58	><	> <		><	$\searrow$
16	0.062	0.420	<1.01	31		59	$\searrow$	$\overline{\mathbb{N}}$	$\searrow$	$\overline{N}$	V
17	0.062	0.419	<1.01	30		60	$\geq$	$\geq$	$\geq$	$\geq$	$\searrow$
18	0.062	0.418	<1.01	24		61	$\nearrow$	$\nearrow$	$\overline{\mathbb{N}}$	X	X
19	0.062	0.419	<1.01	19		62	$\overline{}$	$\overline{\mathbb{N}}$	$\nearrow$	X	$\searrow$
20	0.062	0.417	<1.01	21		63	$\searrow$	$\searrow$	$\nearrow$	X	$\rightarrow$
21	0.030	0.413	<1.01	20		64	$\overline{\mathbb{N}}$	$\supset <$	$\searrow$	X	$\overline{\mathbb{N}}$
22	0.040	0.414	<1.01	21		65	$>\!\!<$	$\overline{}$	$\overline{}$	X	$\rightarrow$
23	0.025	0.414	<1.01	18		66	$\sim$	$\overline{\mathbb{N}}$	$\supset \!\!\!\!\!\!\!\!\!\!\!\!\!\!\!\!\!\!\!\!\!\!\!\!\!\!\!\!\!\!\!\!\!\!\!\!$	X	$\searrow$
24	0.020	0.416	<1.01	19		67	$\bigvee$	$\overline{\ \ }$	$\searrow$	X	$\supset$
25	<.010	0.416	<1.01	19		68	$\geq$	$\geq$	$\overline{\mathbb{N}}$	X	
26	<.010	0.417	<1.01	18		69	$\supset$	$\supset \!\!\!\!\!\!\!\!\!\!\!\!\!\!\!\!\!\!\!\!\!\!\!\!\!\!\!\!\!\!\!\!\!\!\!\!$	$\mathbb{N}$	V	$\searrow$
27	<.010	0.419	<1.01	20		70		><	$\overline{}$	$\geq$	
28	<.010	0.418	<1.01	21		71		$>\!\!<$	$\overline{}$		
29	<.010	0.417	<1.01	37 🔻		72	>	> <	><	$\supset <$	$\supset \!\!\!\!\!\!\!\!\!\!\!\!\!\!\!\!\!\!\!\!\!\!\!\!\!\!\!\!\!\!\!\!\!\!\!\!$
30	<.010	0.416	<1.01	24		73	$\supset \!\!\!\!\!\!\!\!\!\!\!\!\!\!\!\!\!\!\!\!\!\!\!\!\!\!\!\!\!\!\!\!\!\!\!\!$	$\supset <$		ightharpoons	
31	<.010	0.417	<1.01	21		74	$\geq <$	$\geq <$	$\geq <$	$\geq$	
32	<.010	0.414	<1.01	28		75	$\overline{}$	$\supset$	$\supset$	$\supset <$	
33	<.010	0.422	<1.01	25		76	$\supset \subset$	><			
34	0.020	0.425	<1.01	32		77	$\geq$	$\supset <$		$\supset$	$\overline{}$
35	<.010	0.423	<1.01	32		78	$\supset \subset$	$\supset \subset$	$\supset \subset$		
36	<.010	0.419	<1.01	22		79		$\geq <$		$\supset <$	$\supset \subset$
37	<.010	0.413	<1.01	20		80	><		><	$\supset$	$\supset$
	0.040	0.413	<1.01	19	T	81	$\supset \subset$			$\square$	
	0.060	0.414	<1.01	23	T	82	$\supset \!\!\!\!\!\!\!\!\!\!\!\!\!\!\!\!\!\!\!\!\!\!\!\!\!\!\!\!\!\!\!\!\!\!\!\!$	$\supset <$		> <	$\supset \subset$
	0.016	0.426	<1.01	19		83		><		$\supset \subset$	
	0.040	0.424	<1.01	22		84		$\supset <$		$\supset \sim$	
	0.020	0.419	<1.01	26	(T)		><	$\supset <$			$\supset \subset$
43	<.010	0.412	<1.01	14	(6)	86				$\overline{}$	



Page: 108 Date: 04/15/04

Date: 04/15/04 User ID: DURHAM

Quality Assurance Documentation for Part ID: SE121-001P-2 PANEL 5 - Item: 206

Workorder: 64880/1-0 Sub:18 Op:70

	D	rawing ID: SE121-001P Rev: 0	INSPECTION INS	TRUC	TIONS	F	RESULTS	INS	PECTED	BY	]
SHEET	ZONE	CHARACTERISTIC	GAGE/EQUIP	BY	SAMPL	SER#	DATA/REMARKS	INSP	VERFD	AUDIT	]
*				QA		J-1165	<1.01	854			A
(10)		Magnetic Permeability 1.01 Max						02-09-0			Ĺ
*				QA		J-1180	CHECKS FROM WITHI	854			R
		32 MICRO-INCH SURFACE FINISH					TO 37 RA	j	j		ĺ
(20)		(INTERIOR (CONCAVE) SIDE)						02-09-0			
*		(g  .094")		QA		J-1149	.078	363			R
(30)		.094" Max Gap (Part Surface To gauge)				MTMFX2907		02-10-0			j



Page: 109 Date: 04/15/04

Date: 04/15/04 User ID: DURHAM

Quality Assurance Documentation for Part ID: SE121-001P-3 - Item: 207

Workorder: 64880/1-0 Sub:29 Op:10

	D	rawing ID: SE121-002P Rev:	INSPECTION INS	STRUC	TIONS		RESULTS	INS	PECTED	BY	
SHEET	ZONE	CHARACTERISTIC	GAGE/EQUIP	BY	SAMPL	SER#	DATA/REMARKS	INSP	VERFD	AUDIT	
*				QA		J-1143	MAX. RECORDING OF	581			A
							ERM. OF PLATE 1.002				
ĺ							, 12 PLCS. RANDOMLY				
(10)		MAGNETIC PERMEABILITY 1.01 MAX					CHECKED.	09-17-0			



Page: 110 Date: 04/15/04 User ID: DURHAM

Quality Assurance Documentation for Part ID: SE121-001P-3 - Item: 209

Workorder: 64880/1-0 Sub:29 Op:30

	D	rawing ID: SE121-002P Rev:	INSPECTION INS	TRUC	TIONS	]	RESULTS	INS	PECTED	BY	
SHEET	ZONE	CHARACTERISTIC	GAGE/EQUIP	BY	SAMPL	SER#	DATA/REMARKS	INSP	VERFD	AUDIT	
*				QA		J-1165	<1.01	363			A
ĺ	Ì	MAGNETIC PERMEABILITY 1.01 MAX						İ	İ		ĺ
(10)		(AFTER ROLLING / PRIOR TO WELDING)						02-11-0			

Page: 111 Date: 04/15/04 User ID: DURHAM

Quality Assurance Documentation for Part ID: SE121-001P-3 - Item: 210

Workorder: 64880/1-0 Sub:29 Op:40

CWI / TEAM LEADER   VERIFY SHIELDING GAS   AND PURGE GAS COMPLIANCE   PRIOR TO OPERATION START   AND THROUGH COMPLETION   QA   791	) BY	SPECTED	INS	RESULTS	J	TIONS	STRUC	INSPECTION INS	rawing ID: SE121-003P Rev: 0	D	
CWI / TEAM LEADER   VERIFY SHIELDING GAS   AND PURGE GAS COMPLIANCE   PRIOR TO OPERATION START   09-24-0	AUDIT	VERFD	INSP	DATA/REMARKS	SER#	SAMPL	BY	GAGE/EQUIP	CHARACTERISTIC	ZONE	SHEET
VERIFY SHIELDING GAS AND PURGE GAS COMPLIANCE PRIOR TO OPERATION START AND THROUGH COMPLETION  *  CWI / TEAM LEADER VERIFY WELD FILLER MATERIAL COMP PRIOR TO OPERATION START AND THROUGH COMPLETION  *  CWI / TEAM LEADER VERIFY PURGE DAM MATERIAL COMPL PRIOR TO OPERATION START AND THROUGH COMPLETION  *  CWI / TEAM LEADER VERIFY PURGE DAM MATERIAL COMPL PRIOR TO OPERATION START AND THROUGH COMPLETION  *  CWI / TEAM LEADER VERIFY WELDER QUALIFICATIONS CO PRIOR TO OPERATION START AND THROUGH COMPLETION  *  QA  CWI / TEAM LEADER VERIFY WELDER QUALIFICATIONS CO PRIOR TO OPERATION START AND THROUGH COMPLETION  *  QA  791  CWI / TEAM LEADER VERIFY WELDER QUALIFICATIONS CO PRIOR TO OPERATION START AND THROUGH COMPLETION  400  AND THROUGH COMPLETION  QA  791	A		791				QA				*
AND PURGE GAS COMPLIANCE   PRIOR TO OPERATION START   09-24-0	j j	j j	j			j j	İ		CWI / TEAM LEADER	j j	
PRIOR TO OPERATION START									VERIFY SHIELDING GAS		
CWI / TEAM LEADER   QA   791							ļ			!!	
CWI / TEAM LEADER   VERIFY WELD FILLER MATERIAL COMP   PRIOR TO OPERATION START   AND THROUGH COMPLETION   QA   791							ļ		!	!!	
CWI / TEAM LEADER VERIFY WELD FILLER MATERIAL COMP PRIOR TO OPERATION START AND THROUGH COMPLETION   QA  CWI / TEAM LEADER VERIFY PURGE DAM MATERIAL COMPL PRIOR TO OPERATION START AND THROUGH COMPLETION  QA  CWI / TEAM LEADER VERIFY PURGE DAM MATERIAL COMPL PRIOR TO OPERATION START AND THROUGH COMPLETION  QA  791  CWI / TEAM LEADER VERIFY WELDER QUALIFICATIONS CO PRIOR TO OPERATION START AND THROUGH COMPLETION  QA  791  QA  791  QA  791		!							AND THROUGH COMPLETION		(10)
VERIFY WELD FILLER MATERIAL COMP PRIOR TO OPERATION START AND THROUGH COMPLETION  QA  CWI / TEAM LEADER VERIFY PURGE DAM MATERIAL COMPL PRIOR TO OPERATION START AND THROUGH COMPLETION  QA  QA  791  CWI / TEAM LEADER VERIFY PURGE DAM MATERIAL COMPL PRIOR TO OPERATION START AND THROUGH COMPLETION  QA  791  CWI / TEAM LEADER VERIFY WELDER QUALIFICATIONS CO PRIOR TO OPERATION START AND THROUGH COMPLETION  QA  791  QA  791  QA  791  QA  791	A		791				QA				*
PRIOR TO OPERATION START AND THROUGH COMPLETION  *  CWI / TEAM LEADER VERIFY PURGE DAM MATERIAL COMPL PRIOR TO OPERATION START AND THROUGH COMPLETION  *  QA  791  CWI / TEAM LEADER VERIFY WELDER QUALIFICATIONS CO PRIOR TO OPERATION START AND THROUGH COMPLETION  QA  791  CWI / TEAM LEADER VERIFY WELDER QUALIFICATIONS CO PRIOR TO OPERATION START AND THROUGH COMPLETION  QA  791							ļ		ļ.	!!	
(20) AND THROUGH COMPLETION									· · · · · · · · · · · · · · · · · · ·	!!!	
* CWI / TEAM LEADER VERIFY PURGE DAM MATERIAL COMPL PRIOR TO OPERATION START (30) AND THROUGH COMPLETION  * QA  CWI / TEAM LEADER VERIFY WELDER QUALIFICATIONS CO PRIOR TO OPERATION START (40) AND THROUGH COMPLETION  * QA  791  (40) AND THROUGH COMPLETION  QA  791  791  791  791  791  791  791  79										!!!	
CWI / TEAM LEADER VERIFY PURGE DAM MATERIAL COMPL PRIOR TO OPERATION START (30) AND THROUGH COMPLETION  *  CWI / TEAM LEADER VERIFY WELDER QUALIFICATIONS CO PRIOR TO OPERATION START (40) AND THROUGH COMPLETION  QA  (40) AND THROUGH COMPLETION  QA  791  QA  791									AND THROUGH COMPLETION		
VERIFY PURGE DAM MATERIAL COMPL PRIOR TO OPERATION START (30) AND THROUGH COMPLETION  *  CWI / TEAM LEADER VERIFY WELDER QUALIFICATIONS CO PRIOR TO OPERATION START (40) AND THROUGH COMPLETION  *  QA  791  (40) AND THROUGH COMPLETION  QA  791			791				QA			ļļ	*
PRIOR TO OPERATION START AND THROUGH COMPLETION  *  QA  CWI / TEAM LEADER VERIFY WELDER QUALIFICATIONS CO PRIOR TO OPERATION START AND THROUGH COMPLETION  QA  O9-24-0  PQA  QA  791  QA  791	ļ ļ								!	: :	
(30)         AND THROUGH COMPLETION         09-24-0           *         QA         791           CWI / TEAM LEADER         VERIFY WELDER QUALIFICATIONS CO         9RIOR TO OPERATION START         99-24-0           (40)         AND THROUGH COMPLETION         09-24-0           *         QA         791									!	!!	
* QA 791  CWI / TEAM LEADER  VERIFY WELDER QUALIFICATIONS CO  PRIOR TO OPERATION START  (40) AND THROUGH COMPLETION  QA 791		.	00.24.0				}		!	!!!	(20)
CWI / TEAM LEADER VERIFY WELDER QUALIFICATIONS CO PRIOR TO OPERATION START (40) AND THROUGH COMPLETION  * QA 791	┼─┤,	+					-		AND THROUGH COMPLETION		, ,
VERIFY WELDER QUALIFICATIONS CO PRIOR TO OPERATION START (40) AND THROUGH COMPLETION  * QA 791	A		[/91				QA		CWW (FFEARM FARE)		*
PRIOR TO OPERATION START									!	!!	
(40)         AND THROUGH COMPLETION         09-24-0           *         QA         791									~	: :	
* QA 791		,}	00 24 0				}			!!!	(40)
	+	++					0.4		AND THROUGH COMPLETION		` ′
	A		/91				QA		CWI / TEAM LEADED		-1-
CWI / TEAM LEADER										!!!	
PRIOR TO OPERATION START							-			!!	
(50) AND THROUGH COMPLETION 09-24-0		,	09-24-0						:	!!!	(50)

Page: 112 Date: 04/15/04 User ID: LONAKER

**Quality Assurance Documentation for Part ID: SE121-001P-3 - Item: 211** 

Workorder: 64880/1-0 Sub:29 Op:50

	L	Prawing ID: SE121-001P Rev: 0	INSPECTION INS	TRUC	TIONS		RESULTS	INS	PECTEI	) BY	
SHEET	ZONE	CHARACTERISTIC	GAGE/EQUIP	BY	SAMPL	SER#	DATA/REMARKS	INSP	VERFD	AUDIT	
*				QA			ACCPET	712			A
	Ì	CWI / TEAM LEADER		j				ĺ	İ		
		VERIFY SHIELDING GAS		ļ							
	ļ	AND PURGE GAS COMPLIANCE		ļ					ļ		
(10)		PRIOR TO OPERATION START						02-06-0			╛
*				QA			INSPECTED WIRE TYP	712			A
	ļ	CWI / TEAM LEADER		ļ			TO WPS				ļ
	ļ	VERIFY WELD FILLER MATERIAL COMP									
(20)		PRIOR TO OPERATION START						02-06-0			_
*	ļ			QA			MATERIAL TYPE MAT	712			A
	ļ	CWI / TEAM LEADER		ļ			ES	ļ	ļ		
		VERIFY PURGE DAM MATERIAL COMPL		ļ							
(30)		PRIOR TO OPERATION START						02-06-0			4
*				QA			ACCEPT	712			A
	ļ	CWI / TEAM LEADER		ļ				ļ	ļ		
	ļ	VERIFY WELDER QUALIFICATIONS CO									
(40)		PRIOR TO OPERATION START						02-06-0			_
*	ļ			QA			ACCEPT PER WPS	712			A
	ļ	CWI / TEAM LEADER		ļ				ļ	ļ		
		VERIFY PARAMETER COMPLIANCE		ļ							
(50)		PRIOR TO OPERATION START						02-06-0			



1458 E. 19th Street, Indianapolis, In 46218 TEL:(317)636-6433 FAX:(317)634-9420

**Inspector:** 712-W.MILLER

# **Nondestructive Test** Certification for Visual Inspection Quality Assurance Documentation for Part ID: SE121-001P-3 - Item: 212

Date of Inspection:0	2/09/2004	Type o	of Material:625	INCONEL	-	ND	T#:7951
Stage of Inspection: [ ] Incoming Inspection [x] In-Process Inspection [ ] After Repair [ ] Final Inspection	Manufacturing [x] Weldment [ ] Bar Stock [ ] Forging	[ ] Casting	Surface Co [ ] Machi [ ] Rough [x] Other AS-WELD	ned 1		Test Being Run to:  [x] Router Instructions  [ ] Drawing  [ ] Test Plan  [ ] Technique Card	Heat Treated: [ ] Yes [x] No
MTM Job Number: Resource ID: Part ID:	205-PLASMA W SE121-001P-3 PORT EXTENS	VORKCENTER	Test R Quantity Inspec Quantity Accep Quantity Rejec Run Ho	ted: 1 ted: 1 ted: 0			
Customer Inspection Plan: Test Step: Revision: Material Test Number:				Number: N/A	1E SEĈT	oction Criteria: ION V ARTICAL 6 ION 6.29.1	
Inspection Magnification Used: Light Source Used:		:					
Pre-Weld Inspection  Base Material Certs Filler Material Certs PQR/WPS WPC Joint Preparation Fit-up Pre-Weld Cleaning Equip Condition/Calibr		[x] Preh [] Proper F [] Shieldi [x] Welder C [x] [] [x]	ocess Inspection leat/Interpass Temp: iller Material/Flux: ng Gas/Back Purge: Conforming to WPS: Root Pass: Fill Pass: Cover Pass: Interpass Cleaning: Distortion of Part:	Acc         Rej           [x]         []           [x]         []           [x]         []           [x]         []           [x]         []           [x]         []           [x]         []           [x]         []           [x]         []           [x]         []           [x]         []	N/A [] [] [] [] [x] [x] [x] [x] [x]	Post-Weld Inspection  Welds Properly Completed:     Weld Surfaces:     Weld Dimensions:     Weld Contours:     Post-Weld Cleaning:     Distortion of Part:	Acc         Rej         N/A           []         []         [x]           [x]         []         []           []         []         [x]           []         []         [x]           []         []         [x]
100 % of all acces	sible surfaces	[ ] Joint Preps	Inspection Require  [ ] Root Pass PLASMA WELD ON	[ ] Ba	ck Gouge	e [x] Cover Pass [	] Other
Notes: PERFORMED THE INISPEC PORT EXT. TUBE )	CTION PER THE	E ROUTER INSTRU	JCTIONS. WELD OPE	RATOR# 733	PERFOR	RMED THE WELDING OF THIS	COMPONENT. (
This is to certify that the piec shown.	es specified hav	ve been inspected	in accordance with th	e specification	าร	Wally Mily	MILES 701

NDT003 User ID: LONAKER Date: 04/15/04  $n:\ \ mtmapps\ \ mtndtlpi.qrp$ Page: 35

Date: 02/09/2004

Page: 113 Date: 04/15/04

User ID: LONAKER

Quality Assurance Documentation for Part ID: SE121-001P-3 - Item: 213

Workorder: 64880/1-0 Sub:29 Op:70

	D	rawing ID: SE121-001P Rev: 0	INSPECTION INS	STRUC	TIONS	Ī	RESULTS	INS	SPECTED	BY	]
SHEET	ZONE	CHARACTERISTIC	GAGE/EQUIP	BY	SAMPL	SER#	DATA/REMARKS	INSP	VERFD	AUDIT	]
*				QA		J-1152	20-32	522			A
Ì		32 MICRO-INCH RA SURFACE FINISH			j j						ĺ
(10)		(PORT EXTENSION TUBE)			j j			02-24-0			İ
*				QA		J-1165	LESS THAN 1.01	522			A
Ì		MAGNETIC PERMEABILITY 1.01 MAX		ĺ	j j			j			ĺ
(20)		(PORT EXTENSION TUBE)						02-24-0			
1*				QA		J-801	8.000 / 8.092	522			A
İ		8.0" Diameter +3/32" / -0		ĺ	j j						ĺ
(30)		(per ASTM B444)						02-24-0			

Page: 114 Date: 04/15/04 User ID: LONAKER

Quality Assurance Documentation for Part ID: SE121-003P - Item: 215

Workorder: 64880/1-0 Sub:39 Op:10

	D	rawing ID: SE121-002P Rev: 0	INSPECTION INS	STRUC	TIONS	]	RESULTS	INS	PECTED	BY	
SHEET	ZONE	CHARACTERISTIC	GAGE/EQUIP	BY	SAMPL	SER#	DATA/REMARKS	INSP	VERFD	AUDIT	]
*				QA			20 CFH ARGON PURGE GAS AND WELDER 40				A
		CWI / TEAM LEADER VERIFY SHIELDING GAS AND PURGE GAS COMPLIANCE					FH ARGON, PURGE GA USED AT TACK WELD ONLY				
(10)		PRIOR TO OPERATION START AND THROUGH COMPLETION						04-06-0			j 
*	j	CWI / TEAM LEADER VERIFY WELD FILLER MATERIAL COMP PRIOR TO OPERATION START		QA			.062 625 INCO HEAT LOT AV8128 .093 HE AT LOT CB 7996	791			A
(20)		AND THROUGH COMPLETION						04-06-0	i.		
*		CWI / TEAM LEADER VERIFY PURGE DAM MATERIAL COMPL PRIOR TO OPERATION START		QA			300 SERIES S.S. S. S. WOOL INSERT	791			<b>A</b>
(30)		AND THROUGH COMPLETION						03-31-0			
*		CWI / TEAM LEADER VERIFY WELDER QUALIFICATIONS CO		QA			709 / 683 QUALIFIE D TO WPS PER MTM W LDER QUALIFICATION CHECK SYSTEM	791			A
(40)	 	PRIOR TO OPERATION START AND THROUGH COMPLETION						04-06-0			
*				QA			ALL PARAMETERS WI HIN WPS REQUIREME				A
		CWI / TEAM LEADER VERIFY PARAMETER COMPLIANCE PRIOR TO OPERATION START					S   				



Page: 115 Date: 04/15/04 User ID: LONAKER

(50) AND THROUGH COMPLETION 04-06-0



1458 E. 19th Street, Indianapolis, In 46218 TEL:(317)636-6433 FAX:(317)634-9420

# **Nondestructive Test** Certification for Visual Inspection Quality Assurance Documentation for Part ID: SE121-003P - Item: 216

Stage of Inspection: [] Incoming Inspection [X] Weldment [] Casting [X] In-Process Inspection [] Bar Stock [] Plate [] Forging [] Other  Part Information:  MTM Job Number: 64880/1.0 -Sub:39 -Op:10 Resource ID: 230-FABRICATION - WEIDNER Part IN: Set:21-0.03P Part Name: NCSX PVVS COMPLETE Serial Number: N/A Customer Unit/Plant: N/A  Customer Inspection Plan: N/A Revision: N/A Revision: N/A Material Test Number: N/A  Customer Specification: ASME SECT. V, ARTICLE 6 MTM Spec Number: Material Test Number: N/A Acceptance Standard: AWS D1.6, PARA. 6.29.1
Part Information:
Test Step: N/A Customer Specification: ASME SECT. V, ARTICLE 6 Revision: N/A MTM Spec Number:
Magnification Used: 10X
Base Material Certs:         []         []         []         []         []         []         []         []         []         []         []         []         []         []         []         []         []         []         []         []         []         []         []         []         []         []         []         []         []         []         []         []         []         []         []         []         []         []         []         []         []         []         []         []         []         []         []         []         []         []         []         []         []         []         []         []         []         []         []         []         []         []         []         []         []         []         []         []         []         []         []         []         []         []         []         []         []         []         []         []         []         []         []         []         []         []         []         []         []         []         []         []         []         []         []         []         []         []         []         []
Inspection Requirements:
100 % of all accessible surfaces [ ] Joint Preps [x] Root Pass [ ] Back Gouge [x] Cover Pass [ ] Other
Notes:  Visual inspection performed on root pass and cover pass welds joining find no. 3 (Port Extension Tube) to itself and to find no. 4 (Weld Backing Ring).  Welds acceptable to customer drawing / specification requirements.

Page: 116 Date: 04/15/04 User ID: LONAKER

Quality Assurance Documentation for Part ID: SE121-003P - Item: 217

Workorder: 64880/1-0 Sub:39 Op:30

	D	rawing ID: SE121-003P Rev: 0	INSPECTION INS	TRUC	TIONS	I	RESULTS	INS	PECTED	) BY	
SHEET	ZONE	CHARACTERISTIC	GAGE/EQUIP	BY	SAMPL	SER#	DATA/REMARKS	INSP	VERFD	AUDIT	]
*				QA			20 CFH ARGON GAS A	791			A
							D WELDER 40 CFH AR				
	!!!	CWI / TEAM LEADER		ļ			ON		ļ	ļ	
	!!	VERIFY SHIELDING GAS							ļ	ļ	
		AND PURGE GAS COMPLIANCE PRIOR TO OPERATION START							ļ i	l i	
(10)		AND THROUGH COMPLETION						04-06-0	ļ Ī	l İ	
*		AND THROUGH COMILETION		QA			.062 INCO 625 HEAT	791			$\mathbf{A}$
	! !	CWI / TEAM LEADER		QA			LOT # AV8128	/ 71	ļ	l İ	A
	! 	VERIFY WELD FILLER MATERIAL COMP								! 	
İ	İ	PRIOR TO OPERATION START		İ	İ					İ	
(20)		AND THROUGH COMPLETION						04-06-0			Ĺ
*				QA			300 SERIES S.S.	791			A
	!!	CWI / TEAM LEADER					S.S. WOOL INSERT				
	!!	VERIFY PURGE DAM MATERIAL COMPL								ļ	
(20)	!!	PRIOR TO OPERATION START						04-06-0	 	 	
(30)		AND THROUGH COMPLETION		0.4			700 OLIALIEUED TO MT				$\frac{1}{4}$
	 			QA			709 QUALIFIED TO MT M WELDER QUALIFICA	!	]	 	A
	] ]	CWI / TEAM LEADER					IONS SYSTEM	N I		ļ	
	!!!	VERIFY WELDER QUALIFICATIONS CO								l I	
		PRIOR TO OPERATION START		<u> </u> 						İ	
(40)		AND THROUGH COMPLETION		İ	İ			04-06-0	ĺ	İ	İ
*				QA			ALL PARAMETERS WIT	791			A
İ	j	CWI / TEAM LEADER		j	j j		IN WPS GUIDLINES		ĺ	j	İ
	!!	VERIFY PARAMETER COMPLIANCE		ļ						ļ	
(70)	!!!	PRIOR TO OPERATION START									
(50)		AND THROUGH COMPLETION		<u> </u>				04-06-0			

Page: 117 Date: 04/15/04 User ID: LONAKER

Quality Assurance Documentation for Part ID: SE121-003P - Item: 224

Workorder: 64880/1-0 Sub:39 Op:40

	D	Drawing ID: SE121-003P Rev: 0	INSPECTION INS	TRUC	TIONS	·	RESULTS	INS	SPECTED	BY	
SHEET	ZONE	CHARACTERISTIC	GAGE/EQUIP	BY	SAMPL	SER#	DATA/REMARKS	INSP	VERFD	AUDIT	
*				QA		J-1165	LESS THAN 1.01	522			A
Ì		Magnetic Permeability of all Inconel 625		j							
(10)		Material And Weld Zones (1.01 Max)						04-08-0			
*				QA		J-1165	LESS THAN 1.02	522			A
Ì	ĺ	Magnetic Permeability of Conflat Flange						ĺ			ĺ
(20)		(1.02 Max)						04-08-0			
*				QA		J-1165	LESS THAN 1.2	522			A
		Magnetic Permeability of Weld / Heat Affecte									
ļ	ļ	ne									
(30)		(Flange to Tube) (1.2 Max)						04-08-0			_
*		△ .375		QA							
(40)		Finished part profile									
*		ф Ø.250"P48" A B C		QA							
		Port Extension position									
(50)		(after re-attachment)									

Date Rottered Date De Commune Bestelldetum 08/14/03  Isranschrift OL AND N I ST OLIS USA  Ison • Specifikation	MACHI	Customer F Reference Kundenbes P03-03	Reference : Client :tdBdaten	Ship To - Des	Re Ray Za 2003  Ethnetaure • B TOO 19TH NAPO	pport No. ppport No. ppport No. ppport No. ppport No. ppport No. ppport No. ppport No. ppport No. ppport No. ppport No. ppport No. ppport No. ppport No. ppport No. ppport No. ppport No. ppport No. ppport No. ppport No. ppport No. ppport No. ppport No. ppport No. ppport No. ppport No. ppport No. ppport No. ppport No. ppport No. ppport No. ppport No. ppport No. ppport No. ppport No. ppport No. ppport No. ppport No. ppport No. ppport No. ppport No. ppport No. ppport No. ppport No. ppport No. ppport No. ppport No. ppport No. ppport No. ppport No. ppport No. ppport No. ppport No. ppport No. ppport No. ppport No. ppport No. ppport No. ppport No. ppport No. ppport No. ppport No. ppport No. ppport No. ppport No. ppport No. ppport No. ppport No. ppport No. ppport No. ppport No. ppport No. ppport No. ppport No. ppport No. ppport No. ppport No. ppport No. ppport No. ppport No. ppport No. ppport No. ppport No. ppport No. ppport No. ppport No. ppport No. ppport No. ppport No. ppport No. ppport No. ppport No. ppport No. ppport No. ppport No. ppport No. ppport No. ppport No. ppport No. ppport No. ppport No. ppport No. ppport No. ppport No. ppport No. ppport No. ppport No. ppport No. ppport No. ppport No. ppport No. ppport No. ppport No. ppport No. ppport No. ppport No. ppport No. ppport No. ppport No. ppport No. ppport No. ppport No. ppport No. ppport No. ppport No. ppport No. ppport No. ppport No. ppport No. ppport No. ppport No. ppport No. ppport No. ppport No. ppport No. ppport No. ppport No. ppport No. ppport No. ppport No. ppport No. ppport No. ppport No. ppport No. ppport No. ppport No. ppport No. ppport No. ppport No. ppport No. ppport No. ppport No. ppport No. ppport No. ppport No. ppport No. ppport No. ppport No. ppport No. ppport No. ppport No. ppport No. ppport No. ppport No. ppport No. ppport No. ppport No. ppport No. ppport No. ppport No. ppport No. ppport No. ppport No. ppport No. ppport No. ppport No. ppport No. ppport No. ppport No. ppport No. ppport No. ppport No. ppport No. ppport No. ppport No. ppport No. p		Pages of Page di Anzahi d 1 O	of Pages le Pages der Solton Of 4	+	HAYN Internat	ional Product Des	¢ription • Desc	10 Ko	faynes interna 20 West Park PO Box 90 komo, Indiana it • Material Best	Avenue 113 a. 46902	
OL AND I I ST OLIS USA	, 1	NE INC		MAJOI 1458 E INDIAI	R TOO 19TH NAPO	estellarings LAND ST LIS	MACH		· · · · · · · · · · · · · · · · · · ·	+		Product Desc	tription • Desc	ripiion Produ	komo, Indiana	a. 46902	
OL AND I I ST OLIS USA	, 1	NE INC		MAJOI 1458 E INDIAI	R TOO 19TH NAPOI	L AND ST LIS	MACE	IINE IN	(C	0.1	25 (0.12)	Freduct Des	tription • Desc	ripiion Produ	ii - Material Best	rebung	
I ST OLIS USA (IOD + Specifikation	, 1			1458 E INDIAI	19TH NAPO	ST LIS	MACE	HNE IN	W.	1111	74 77 173						
OLIS USA (60) • Spezifikation				INDIA	NAPO!	LIS				0.1	22 (U.12/	0.13) x	36 x 12	<b>.</b> 0			
USA ion • Spezifikation				1													
ion • Spezifikation				IN 462	:18 (	JSA				HA	YNES(F	t) 625 A	LLOY	SHEET	Γ -		
•											DCAP ( 00E,\$100				BER 0089	ı	
		625 1					Quantity Orde untile Comma Bestellemeng	m ie	Quantity Shipped Quantitie Expedies Liefermens 1 PC		<i>502,</i> 5100	70D, DI	10204	J.1.D			
													_				
Al B	С	Co+Ta (No+Ta)	Co	Cr	Cu	Chemical Fe	Mn	Analyse Chi Mo	limique • Chem Ni	usche Ar	nalyse S	Si	Τi	V			
5	0.030	3.63	0.23	21.79	<del></del>						<del></del>			<del></del>	<del> </del>		
ìfic Par • Besc	O chelnigt Di		Se	La	CHECKS	Pb	08/22/03	Y	Ag	N	Ca	Al+Ti	Ni+Co				
<i>O.</i> ×	Y	uest											AUG 27	7 2003 7 4 <b>9</b> 7		,	l n
iii	<0.056  Par • Bessor/Technic	* Par * Bescheinigt Du sor/Technician	Par • Beschelnigt Durch: Paul Gustor/Technician	Par • Beschelnigt Durch: Paul Guest sor/Technician	Par • Bescheinigt Durch: Paul Guest sor/Technician	Ta Zr Bi Se La concess  O.050 Par • Bescheinigt Durch: Paul Guest Sor/Technician June March	Ta Zr Bi Se La CONCOS Pb  C Par • Bescheinigt Durch: Paul Guest  Sor/Techaician  A June A	Ta Zr Bi Se La CHRENT Ph Mg  CO.050  Par • Bescheinigt Durch: Paul Guest  Sor/Techaician  O8/22/03	Ta Zr Bi Se La concess Pb Mg Y  40.050 Par • Beachelnigt Durch: Paul Guest Sor/Technician OB/22/03	The Zr Bi Se La CHASTO Ph Mg Y Ag  40.050 Par • Beschelnigt Durch: Paul Guest Sor/Technician OB/22/03	Te Zr Bi Sc La CHESS Pb Mg Y Ag N  So.050 Par • Bescheinigt Durch: Paul Guest Sor/Technician OB/22/03	The Zr Bi Se La contest Pb Mg Y Ag N Ca  Ca Beschelnigt Durch: Paul Guest  OB/22/03  OB/22/03	The Zr Bi Se La conecus Pb Mg Y Ag N Ca Alt-Ti  CO.050  Par o Bescheinigt Durch: Paul Guest  ON/Techaician  ON/22/03	The Zr Bi Se La coness Pb Mg Y Ag N Ca Al+Ti Ni+Co co.050  The Par * Beachelnigt Durch: Paul Guest cor/Technician  On No. 27    Bi Se La coness Pb Mg Y Ag N Ca Al+Ti Ni+Co co.050  On No. 27    Aug 27    Aug 27    Aug 27    Aug 27    Aug 27    Aug 27    Aug 27    Aug 27    Aug 27    Aug 27    Aug 27    Aug 27    Aug 27    Aug 27    Aug 27    Aug 27    Aug 27    Aug 27    Aug 27    Aug 27    Aug 27    Aug 27    Aug 27    Aug 27    Aug 27    Aug 27    Aug 27    Aug 27    Aug 27    Aug 27    Aug 27    Aug 27    Aug 27    Aug 27    Aug 27    Aug 27    Aug 27    Aug 27    Aug 27    Aug 27    Aug 27    Aug 27    Aug 27    Aug 27    Aug 27    Aug 27    Aug 27    Aug 27    Aug 27    Aug 27    Aug 27    Aug 27    Aug 27    Aug 27    Aug 27    Aug 27    Aug 27    Aug 27    Aug 27    Aug 27    Aug 27    Aug 27    Aug 27    Aug 27    Aug 27    Aug 27    Aug 27    Aug 27    Aug 27    Aug 27    Aug 27    Aug 27    Aug 27    Aug 27    Aug 27    Aug 27    Aug 27    Aug 27    Aug 27    Aug 27    Aug 27    Aug 27    Aug 27    Aug 27    Aug 27    Aug 27    Aug 27    Aug 27    Aug 27    Aug 27    Aug 27    Aug 27    Aug 27    Aug 27    Aug 27    Aug 27    Aug 27    Aug 27    Aug 27    Aug 27    Aug 27    Aug 27    Aug 27    Aug 27    Aug 27    Aug 27    Aug 27    Aug 27    Aug 27    Aug 27    Aug 27    Aug 27    Aug 27    Aug 27    Aug 27    Aug 27    Aug 27    Aug 27    Aug 27    Aug 27    Aug 27    Aug 27    Aug 27    Aug 27    Aug 27    Aug 27    Aug 27    Aug 27    Aug 27    Aug 27    Aug 27    Aug 27    Aug 27    Aug 27    Aug 27    Aug 27    Aug 27    Aug 27    Aug 27    Aug 27    Aug 27    Aug 27    Aug 27    Aug 27    Aug 27    Aug 27    Aug 27    Aug 27    Aug 27    Aug 27    Aug 27    Aug 27    Aug 27    Aug 27    Aug 27    Aug 27    Aug 27    Aug 27    Aug 27    Aug 27    Aug 27    Aug 27    Aug 27    Aug 27    Aug 27    Aug 27    Aug 27    Aug 27    Aug 27    Aug 27    Aug 27    Aug 27    Aug 27    Aug 27    Aug 27    Aug 27    Aug 27    Aug 27    Aug 27    Aug 27    Aug 27    Aug 27    Aug 27    Aug 27    Aug 27    Aug	The Zr Bi St. La CHESS Pb Mg Y Ag N Ca Al+Ti Ni+Co  CO.050  Par - Bescheinigt Durch: Paul Guest  O8/22/03  AUG 2 7 2003	Far • Bescheinigt Durch: Paul Guest  OB/22/03  AUG 2 7 2003  The Zr Bi Se La concist Pb Mg Y Ag N Ca Al+Ti Ni+Co  AUG 2 7 2003	To Zr Bi Se La concist Pb Mg Y Ag N Ca Al+Ti Ni+Co Ca O8/22/03  Par o Bescheinigt Durch: Paul Guest O8/22/03  OM/22/03

	CER	TIFICATIO	N OF T			RT D'ES	SAIS CERT	<u> IFIE • WERI</u>	KSZEUGNIS						FILE CO	PY 2				
Invoice No No. De Facture Rechnungs Nr	Bestelld:	mmande stem		Referen Kundenb	r Reference ace Client sestdBdaten	<b>-</b>		Repert No. Rapport No Zeugnis Nr		Pages of Pag Page de Pag Inzahl der Se	ės	- 1	<u>HAYN</u>			Haynes 1020 Wes	Internatio I Park Av			
391282001-0	08/14	/03		PO3-4	03302		20	030822079	ĺ	2 Of 4			<u>Internati</u>	on <u>al</u>			3ox 9013	C007		
Said Tu • Client •						Ship To	• Destinataire •	Festellmenge						Todact Description	• Description Pr	Kokomo,				
MAJOR 7	TOOL AN	ND MAC	HINE	INC	)	MA	JOR TO	OL AND	MACHIN	E INC		0.12		).13) x 36 :						
1458 E 19	TH ST					145	8 E 19 <b>T</b> H	I ST				.		,						
INDIAN <i>A</i>	APOLIS					IND	IANAP(	DLIS				HA	YNES/R	625 ALL	OV SHE	ET .				
IN 46218							46218							ERTIFICA			ากจก			
						11.1	10210	0011						E, EN 102			1007			
Specification • Spe	ecification » Spezi	fika jipu						Quantity	Ordered	Quantity 5	hipped	-  <del>34</del> 0	00,51000	E, EN 102	204 3.1.E	•				
								Quantle Co Bestelle		Quantitie E Lieferm										
AMS 5599 Re	v F ASTM-B-	443 Rev 99	N06625	ı				1 PC	1 P(											
Tentile Test at	Raom Temperatu	re • Essai De Tr	netion A To	emp. Amb	oiamte =		Tensile Test s	t Elevated Temper	rature • Essai De Ti	raction A Hts	Temp.	J 1	Stress Ru	pture Temperature	e Ferei á Char	re De Ponture	Zailetandu		п	_
Ultimate	1% Yield	ch Bei Ruum Te 0.7% Yield	% Elong la	%RA		Tost	Ultimate	Warn 1% Yield	n Zugversoch 0.2% Yield	% Elong In	%ILA	<u>—</u> і	Test	Stress	Hours	% Elong la	% RA		Щ.	<u> </u>
Zuglestigkeit	Lim. Elast. A 1% 1% Strice byronze	Lim. Elast. A 0.2% 0.2% Strictkgrenze	% Allong	%RA		Estai Versach	Zugfenigkelt	List: Elect A 1% 1% Stricckgrenze	Linn. Elegt. A 0.2% 0.2% Stricelegrenze	% Alleng EN % Delmang	%RA		Essai Versuch	Constrainte Spanning	Houses Standen	% Allong	% RA		Ħ	
			Dehmang			Темр:							Temp:			% Delurang			!	
174000 DEL		73000 DCI	2.	<u> </u>	(1) (1)	<u> </u>									<u> </u>	<u> </u>		İ		<u></u>
134000 PSI		72000 PSI	46 %	1	(1) (A)	1														1
}						İ				ļ			<b> </b>			1				
Ì	İ															1 1				1
																				1
																				1
											i		]							(
																				1
						!														(
																		l		ĺ
											- 1				!					ı
													1			] ]			!	1
			[									İ						:		į
					ļ ļi								1							i
ertified Ry (	Certifie Par	• Reschelnis	ri Durch	: Paul (	<u> </u>			08/22	2/03 (1) 3	43830150	<u> </u>				<del>,</del>	<u> </u>				—
	Supervisor/To		,		38430				(,,,	-45050150	•									
		_																		
	l E	) Q	4		1_															
Yau	$V \cap I$	\ \L	111	2.5	<b>T</b>				Ī											
, 0000		, X		-	1															
_									'											

THE DATA CONTAINED MEASH WESS ORTAINED FROM SAMPLES CONSIDERED TO SE REPRESENTATIVE OF THE MODULE IS IN THE BURSELY SEPREST AND ASSESSMENT OF SEVERAL SERVICES OF THE CENTER OF THE CONTROL OF THE MODULE SERVICES OF THE CENTER OF THE CONTROL OF THE CONTROL OF THE CONTROL OF THE CONTROL OF THE CONTROL OF THE CONTROL OF THE CONTROL OF THE CONTROL OF THE CONTROL OF THE CONTROL OF THE CONTROL OF THE CONTROL OF THE CONTROL OF THE CONTROL OF THE CONTROL OF THE CONTROL OF THE CONTROL OF THE CONTROL OF THE CONTROL OF THE CONTROL OF THE CONTROL OF THE CONTROL OF THE CONTROL OF THE CONTROL OF THE CONTROL OF THE CONTROL OF THE CONTROL OF THE CONTROL OF THE CONTROL OF THE CONTROL OF THE CONTROL OF THE CONTROL OF THE CONTROL OF THE CONTROL OF THE CONTROL OF THE CONTROL OF THE CONTROL OF THE CONTROL OF THE CONTROL OF THE CONTROL OF THE CONTROL OF THE CONTROL OF THE CONTROL OF THE CONTROL OF THE CONTROL OF THE CONTROL OF THE CONTROL OF THE CONTROL OF THE CONTROL OF THE CONTROL OF THE CONTROL OF THE CONTROL OF THE CONTROL OF THE CONTROL OF THE CONTROL OF THE CONTROL OF THE CONTROL OF THE CONTROL OF THE CONTROL OF THE CONTROL OF THE CONTROL OF THE CONTROL OF THE CONTROL OF THE CONTROL OF THE CONTROL OF THE CONTROL OF THE CONTROL OF THE CONTROL OF THE CONTROL OF THE CONTROL OF THE CONTROL OF THE CONTROL OF THE CONTROL OF THE CONTROL OF THE CONTROL OF THE CONTROL OF THE CONTROL OF THE CONTROL OF THE CONTROL OF THE CONTROL OF THE CONTROL OF THE CONTROL OF THE CONTROL OF THE CONTROL OF THE CONTROL OF THE CONTROL OF THE CONTROL OF THE CONTROL OF THE CONTROL OF THE CONTROL OF THE CONTROL OF THE CONTROL OF THE CONTROL OF THE CONTROL OF THE CONTROL OF THE CONTROL OF THE CONTROL OF THE CONTROL OF THE CONTROL OF THE CONTROL OF THE CONTROL OF THE CONTROL OF THE CONTROL OF THE CONTROL OF THE CONTROL OF THE CONTROL OF THE CONTROL OF THE CONTROL OF THE CONTROL OF THE CONTROL OF THE CONTROL OF THE CONTROL OF THE CONTROL OF THE CONTROL OF THE CONTROL OF THE CONTROL OF THE CONTROL ON THE CONTROL OF THE CONTROL OF THE CONTROL OF THE CONTROL OF THE

Invoice No No. De Facture Rechnungs Nr 191282001-0	Date Enter								C - 41 Toniens	221111													
Rechaungs Nr	I Date De Comm			Cu	stomer Refe	brence		S CERTIFII Repo	rrt Na. ort No		rige	s of Page de Page	<b>5</b>	H	AYN	ES			Haynes 1020 We	Internati st Park A			
91282001-0	Bestelldatu	par		Kα	ndenbestd)	Maten		Zeur	nis Nr 822079	ļ	Auenb	dalar Salı Of 4	en							Box 901.			
	08/14/03	3			P03-0330	02		20030	822079		,	014		inț	ernati				Kokomo.	Indiana,	46902		_
ld To - Client - Be	esjellarunschrift						Ship To • De	etimatatre - Best	tellmenge					0.1057					redait - Mate	riai Beskre	dbusg		
AJOR TO	OOL ANI	D MA	CHI	INE I	NC			R TOOL		иACH	INE I	INC		0.125 (	0.12/0	J.13)	( 30 X	120					
<b>458</b> E 197	ΓH ST							19TH S															
NDIANA	POLIS						INDIA	NAPOL	IS					HAYN						-			
N 46218							IN 462	218 U	SA										MBER (	0089			
	• • •												<u>.</u>	S400E	,S100	0E, E	N 102	04 3.1.	В				
ecification - Speel	lfication • Spezifik	etion						Ī	Quantity O Quantic Con	rdered amusder		santity Sh santitle Ex											
								i	Bestellen 1 PC	enge		Lieferme											
MS 5599 Rev	F ASTM-B-4	43 Rev 9	9 NO	6625 1					1 PC		110	_						···					_
Annealed	Aged Hardnes	-			Grain Siz			IGA	Uniformity	Çot	rosten Ra	te	Ozidatien R	ate	Charpy i	mpact Test			Cre	ep Raștare	i.		
Durette Recult				un									Į										$\perp$
eglucht Haerte		Grad	n Size Pr	edominant	Recry. Grain	Unnecry.	ALA	Attack Depth		Cortos	rion	Test Method		Toughnese	Toughness	Taughsess 2	Toughness 3	Test Essai	Constrainte	Heures	% Flong in % Allong EN	% Ellong € 11 Hrs	1
}			"	FIALL SLEE															Sheemen	Stances	% Demand	,	
Annaled Bardones Devetts Veill Contact Heavest Devetts Veill Contact Heavest Devetts Veill Contact Heavest Devetts Veill Contact Heavest Devetts Veill Contact Heavest Devetts Veill Contact Heavest Devetts Veill Contact Heavest Devetts Veill Contact Heavest Devetts Veill Contact Heavest Devetts Veill Contact Heavest Devetts Veill Contact Heavest Devetts Veill Contact Heavest Devetts Devetts Veill Contact Heavest Devetts Veill Contact Heavest Devetts Veill Contact Heavest Devetts Devetts Devetts Devetts Devetts Devetts Devetts Devetts Devetts Devetts Devetts Devetts Devetts Devetts Devetts Devetts Devetts Devetts Devetts Devetts Devetts Devetts Devetts Devetts Devetts Devetts Devetts Devetts Devetts Devetts Devetts Devetts Devetts Devetts Devetts Devetts Devetts Devetts Devetts Devetts Devetts Devetts Devetts Devetts Devetts Devetts Devetts Devetts Devetts Devetts Devetts Devetts Devetts Devetts Devetts Devetts Devetts Devetts Devetts Devetts Devetts Devetts Devetts Devetts Devetts Devetts Devetts Devetts Devetts Devetts Devetts Devetts Devetts Devetts Devetts Devetts Devetts Devetts Devetts Devetts Devetts Devetts Devetts Devetts Devetts Devetts Devetts Devetts Devetts Devetts Devetts Devetts Devetts Devetts Devetts Devetts Devetts Devetts Devetts Devetts Devetts Devetts Devetts Devetts Devetts Devetts Devetts Devetts Devetts Devetts Devetts Devetts Devetts Devetts Devetts Devetts Devetts Devetts Devetts Devetts Devetts Devetts Devetts Devetts Devetts Devetts Devetts Devetts Devetts Devetts Devetts Devetts Devetts Devetts Devetts Devetts Devetts Devetts Devetts Devetts Devetts Devetts Devetts Devetts Devetts Devetts Devetts Devetts Devetts Devetts Devetts Devetts Devetts Devetts Devetts Devetts Devetts Devetts Devetts Devetts Devetts Devetts Devetts Devetts Devetts Devetts Devetts Devetts Devetts Devetts Devetts Devetts Devetts Devetts Devetts Devetts Devetts Devetts Devetts Devetts Devetts Devetts Devetts Devetts Devetts Devetts Devetts Devetts Devetts Devetts Devetts Devetts Devetts Devetts Devetts Devetts Dev																							
98 HKB		'	.					0.0000					:										ļ
						1													ļ				
			İ						ļ								i		İ	!			
				,							İ				1								
						1								1									
		•	1										]							İ		İ	
						ļ		ļ	1														
						1	1										į						
i					1											1			1				
ļ		-					İ	İ		Ì										ļ			ı
	ļ	1											ļ										ı
						ļ																	
					<u> </u>						1 (1 ) B (1	107015	<u></u>		1				L		<u></u>		上
Certified By •	Certibe Par	Besch	inigt l	Darch:	Paul Gu	est			08/22	./O3	(1) 343	5830150	)1										
Certification S	Supervisor/Te	chnicia	0								1												
Pau	10	, ×	91	us	<b>3</b>																		



		on of tests • rapport	D'ESSAIS CERTI	PIE • WERKSZEUGN	Contract to the Contract of the Contract of the Contract of the Contract of the Contract of the Contract of the Contract of the Contract of the Contract of the Contract of the Contract of the Contract of the Contract of the Contract of the Contract of the Contract of the Contract of the Contract of the Contract of the Contract of the Contract of the Contract of the Contract of the Contract of the Contract of the Contract of the Contract of the Contract of the Contract of the Contract of the Contract of the Contract of the Contract of the Contract of the Contract of the Contract of the Contract of the Contract of the Contract of the Contract of the Contract of the Contract of the Contract of the Contract of the Contract of the Contract of the Contract of the Contract of the Contract of the Contract of the Contract of the Contract of the Contract of the Contract of the Contract of the Contract of the Contract of the Contract of the Contract of the Contract of the Contract of the Contract of the Contract of the Contract of the Contract of the Contract of the Contract of the Contract of the Contract of the Contract of the Contract of the Contract of the Contract of the Contract of the Contract of the Contract of the Contract of the Contract of the Contract of the Contract of the Contract of the Contract of the Contract of the Contract of the Contract of the Contract of the Contract of the Contract of the Contract of the Contract of the Contract of the Contract of the Contract of the Contract of the Contract of the Contract of the Contract of the Contract of the Contract of the Contract of the Contract of the Contract of the Contract of the Contract of the Contract of the Contract of the Contract of the Contract of the Contract of the Contract of the Contract of the Contract of the Contract of the Contract of the Contract of the Contract of the Contract of the Contract of the Contract of the Contract of the Contract of the Contract of the Contract of the Contract of the Contract of the Contract of the Contract of th		FILE COPY 2		
invoice No No. De Pacture Rechausea Nr 391282001-0	Date Entered Fixed De Continuede Receilidateur  08/14/03	Costoner Reference Reference Chant Kondoshendildeten PO3-0:3302	2	Inperi No. Apport No Angole Nr 130822079	Pages of Pages Pages de Pages Apaphi der Seites 4 Of 6	HAYNES Haynes International 1020 West Park Avenue PO Box 9013 Kokomo, Indians, 46902			
Fold To a CBent - B.	patellar szeszentő:		Skip To a Distinctaire	- Bestellmange		Fruduet Description .	Description Produkt - Material Septrefoung		
MAJOR TOOL AND MACHINE INC MAJOR TOO 1458 E 19TH				IINE INC	0.125 (0.12/0.13) x 36 x 120				
NDIANAP	'OLIS		INDIANAPO	ILIS		[HAYNES(R) 625 ALLOY SHEET -			
N 46218	USA		IN 46218	USA		NADCAP CERTIFICAT S400E,S1000E, EN 1020			
Specification - Speci	flection - Specification			Quently Ordered Quantic Constander Restellerance	Questity Stipped Creatitie Expedies Liefermenge				
AMS 5599 Rev	P ASTM-B-443 Roy 9	9 N06625 1		1 PC	1 PC	<b>!</b>			

This material is free of mencury contamination.
This material has passed the bend test as specified in 'AMS 5599'
This material has been annealed and cooled in a protective atmosphere.
Mill Orders Used: 3438301501 (1 PC)
[A] 1750 °F to 1950 °F

Certified By + Certific Par + Basebolulgi Durch: Paul Guest Certification Supervisor/Technician 08/22/03

Paul O. Duest





1458 E. 19th Street, Indianapolis, In 46218 TEL:(317)636-6433 FAX:(317)634-9420

# **Nondestructive Test** Certification for Visual Inspection Quality Assurance Documentation for Part ID: SE121-003P-4 - Item: 227

Date of Inspection:0	3/31/2004	Type of	Material:625	NCONEL		NI	)T#:8545		
Stage of Inspection: [ ] Incoming Inspection [x] In-Process Inspection [ ] After Repair [ ] Final Inspection	[ ] Bar Stock [	s: ] Casting ] Plate ] Other	Surface Co [ ] Machin [ ] Rough [x] Other AS-WELD	ned		Test Being Run to:  [X] Router Instructions [X] Drawing  [ ] Test Plan  [ ] Technique Card	Heat Trea [ ] Yes [x] No	ited:	
MTM Job Number: Resource ID: Part ID: Part Name: Serial Number: Customer P.O.:	Part Information:  MTM Job Number: 64880/1.0 -Sub:25 -Op:20  Resource ID: 230-FABRICATION - WEIDNER Part ID: SE121-003P-4 Part Name: PORT EXTENSION WELD BACKI Serial Number: N/A Customer P.O.: S-04344-F Customer Unit/Plant: N/A  Customer Inspection Plan: N/A Test Step: N/A				Test Results: Quantity Inspected: 1 Quantity Accepted: 1 Quantity Rejected: 0  Run Hours: 0.0				
Customer Inspection Plan: Test Step: Revision: Material Test Number:	N/A N/A		Customer Specif MTM Spec N Acceptance St	umber:	ИЕ SECT.				
Magnification Used:	n Methods Used: 10X AMBIENT AND FLASHL	IGHT							
Pre-Weld Inspection  Base Material Certs Filler Material Certs PQR/WPS WPQ Joint Preparation Fit-up Pre-Weld Cleaning Equip Condition/Calibr	Prehea Proper Fill Shielding Welder Co	ess Inspection at/Interpass Temp: ler Material/Flux: g Gas/Back Purge: onforming to WPS: Root Pass: Fill Pass: Cover Pass: nterpass Cleaning: Distortion of Part:	Acc Rej [] [] [] [] [] [] [] [] [] [] [] [] [] [] [] [] [] [] [] [] [] [] [] [] [] []	N/A	Post-Weld Inspection  Welds Properly Completed:     Weld Surfaces:     Weld Dimensions:     Weld Contours:     Post-Weld Cleaning:     Distortion of Part:	[x] []	N/A [] [] [] [] [X]		
100 % of all access	nible curfeece. [1] lei		Inspection Require		ok Cougo	[v] Cover Peec	[ ] Othor		
	sible surfaces [ ] Joh	nt Preps	[x] Root Pass	[ ] Da	ck Gouge	[x] Cover Pass	Other		
Notes: Visual inspection performed requirements.	on the cover pass weld	joining find	no. 4 (Weld Backing	Ring) to itse	elf. Weld	acceptable to customer drawir	ng / specificati	on	
This is to certify that the piec shown.  Inspector:	es specified have been 933-D.LEAPLEY	inspected in		e specification	ns	Lain & Beagling Scill	UT		

Page: 118 Date: 04/15/04 User ID: LONAKER

Quality Assurance Documentation for Part ID: SE121-003P-4 - Item: 227

Workorder: 64880/1-0 Sub:25 Op:20

	D	Prawing ID: SE121-003P Rev: 0	INSPECTION INS	STRUC	TIONS		RESULTS	INS	PECTED	BY	
SHEET	ZONE	CHARACTERISTIC	GAGE/EQUIP	BY	SAMPL	SER#	DATA/REMARKS	INSP	VERFD	AUDIT	
*				QA			PURGE @ 20 CFH ARG	791			A
							N GAS AND WELDER@				
		CWI / TEAM LEADER					0 CFH ARGON GAS				ĺ
ļ	ļ	VERIFY SHIELDING GAS		ļ					ļ	ļ	
	!	AND PURGE GAS COMPLIANCE							ļ		
(10)	<u> </u>	PRIOR TO OPERATION START						02.21.0			
(10)		AND THROUGH COMPLETION		0.1			0.62.625 P.I.GO IVE I.E.	03-31-0			١.
*	ļ			QA			.062 625 INCO HEAT	791	ļ		A
	<u> </u>	CWI / TEAM LEADER					LOT AV8128		}		
	1	VERIFY WELD FILLER MATERIAL COMP PRIOR TO OPERATION START							}	 	
(20)	1	AND THROUGH COMPLETION						03-31-0		 	
*		THE THROUGH COM LETTOR		QA			300 SERIES S.S. S.	791			$\mathbf{A}$
	l İ	CWI / TEAM LEADER		\ \ \ \ \ \ \ \ \ \ \ \ \ \ \ \ \ \ \			S. WOOL INSERT			 	•
	İ	VERIFY PURGE DAM MATERIAL COMPL					b. WOOD INDERT				
İ	i	PRIOR TO OPERATION START									
(30)		AND THROUGH COMPLETION						03-31-0	İ		
*				QA			709 QUALIFIED TO WP	791			A
	Ì			İ			S PER MTM WELDER Q		İ		
İ	j			ĺ			ALIFICATION CHECK S		İ		ĺ
İ	j	CWI / TEAM LEADER		j	j j		YSTEM		İ	j	İ
		VERIFY WELDER QUALIFICATIONS CO									
	ļ	PRIOR TO OPERATION START									
(40)		AND THROUGH COMPLETION						03-31-0			-
*	ļ			QA			75-175 AMPS .062 FI	791			A
ļ	ļ			ļ			LLER, ALL PARAMETE	1	ļ		
ļ	ļ			ļ			RS WITHIN WPS REQUI		ļ	ļ	
		CWI / TEAM LEADER					REMENTS				
		VERIFY PARAMETER COMPLIANCE							}		
(50)	] 	PRIOR TO OPERATION START AND THROUGH COMPLETION						03-31-0		 	
(50)		AND INKOUGH COMPLETION		1				03-31-0			]



Page: 119 Date: 04/15/04

User ID: LONAKER

Quality Assurance Documentation for Part ID: SE121-003P-4 - Item: 228

Workorder: 64880/1-0 Sub:25 Op:40

	D	Prawing ID: SE121-003P Rev: 0	INSPECTION INS	STRUC	TIONS		INSPECTED BY			]	
SHEET	ZONE	CHARACTERISTIC	GAGE/EQUIP	BY	SAMPL	SER#	DATA/REMARKS	INSP	VERFD	AUDIT	
*				QA		J-1165	LESS THAN 1.01	085			A
(10)		MAGNETIC PERMEABILITY 1.01 MAX						03-05-0			ĺ
*				QA		VISUAL	OK	085			A
(20)		CLEANLINESS PER PP475						03-05-0			Ĺ



# Table of Contents Quality Assurance Documents For Workorder: 64880/1.0

Page: 8 Date: 04/15/04 User ID: DURHAM

 ${\bf Customer: 8780 - PRINCETON\ PLASMA\ PHYSICS\ LAB}$ 

Customer P.O.: S-04344-F

**Customer Part ID: SE121 - NSCX Vacuum Vessel Prototype** 

### SE212-003P-3 - PORT EXTENSION

Item#	Sub	Op_	Pc	Document Description / Material Description / File Name / Heat Lot
229	19	10		Inspection Data Checklist: 5 steps
230	19	10		Nondestructive Visual Test Certification #8102
231	19	20		Inspection Data Checklist: 2 steps

# THREADED LIFTING BOSS - THREADED LIFTING BOSS

Item#	Sub	Op	Pc	Document Description / Material Description / File Name / Heat Lot
232	58	10	10	Material Certification: TRACE ID: 69597 / 316_100 - BAR, ROUND, 316SST, .75 DIA MC086258.TIF / 13207

Page: 120 Date: 04/15/04 User ID: LONAKER

Quality Assurance Documentation for Part ID: SE212-003P-3 - Item: 229

Workorder: 64880/1-0 Sub:19 Op:10

	D	rawing ID: SE121-002P Rev: 0	INSPECTION INS	TRUC	TIONS	]	RESULTS	INS	PECTED	) BY	
SHEET	ZONE	CHARACTERISTIC	GAGE/EQUIP	BY	SAMPL	SER#	DATA/REMARKS	INSP	VERFD	AUDIT	ĺ
*				QA			SHIELDING 40 / PUR	791			A
	!!!	CWI / TEAM LEADER		]			GE @ 20 CFH		Ì		ŀ
		VERIFY SHIELDING GAS					ļ				
		AND PURGE GAS COMPLIANCE		ļ							1
(10)		PRIOR TO OPERATION START						02.25.0			ĺ
(10)		AND THROUGH COMPLETION		0.4			0.62 625 P.I.GO FW.I.F.	02-25-0			
*				QA			.062 625 INCO FILLE	791			A
	!!!	CWI / TEAM LEADER VERIFY WELD FILLER MATERIAL COMP		 			R HEAT # AV 8128		ļ i	 	i
		PRIOR TO OPERATION START		ļ 					ļ Ī	] 	i
(20)		AND THROUGH COMPLETION		<u> </u> 				02-25-0	! 	 	ĺ
*		THE THROUGH COM LETTOR		QA			300 SERIES S.S.	791			$\mathbf{A}$
		CWI / TEAM LEADER		Q/1			500 BERIES S.S.		! 	 	1
		VERIFY PURGE DAM MATERIAL COMPL		ļ 					Ì		1
		PRIOR TO OPERATION START		ĺ					ĺ	İ	1
(30)		AND THROUGH COMPLETION		Ì				02-25-0	İ		1
*				QA			709 / 728 ACCEPTA	791			A
							BLE TO MTM QUALIFI				1
		CWI / TEAM LEADER		j			ATIONS CHECK SYSTE		j		1
		VERIFY WELDER QUALIFICATIONS CO		ļ							!
		PRIOR TO OPERATION START									
(40)		AND THROUGH COMPLETION						02-25-0			
*				QA			.062 70-170 AMPS AL	791			A
							L PARAMETERS WITHI				
		CWI / TEAM LEADER					WPS RANGE				ł
		VERIFY PARAMETER COMPLIANCE									i
(50)		PRIOR TO OPERATION START		 				02.25.0			i
(50)		AND THROUGH COMPLETION						02-25-0			1



1458 E. 19th Street, Indianapolis, In 46218 TEL:(317)636-6433 FAX:(317)634-9420

# **Nondestructive Test** Certification for Visual Inspection Quality Assurance Documentation for Part ID: SE212-003P-3 - Item: 230

Date of Inspection:0	2/25/2004	Type of	Material:304L	. SST AN	ND 625	INCONEL N	EL NDT#:8102			
Stage of Inspection: [ ] Incoming Inspection [x] In-Process Inspection [ ] After Repair [ ] Final Inspection	[ ] Bar Stock [	ss: ] Casting ] Plate ] Other	Surface Co [ ] Machin [ ] Rough [x] Other AS-WELDI	ned	DED	Test Being Run to:  [x] Router Instructions  [x] Drawing  [ ] Test Plan  [ ] Technique Card	Heat 1 [ ] Y [x] N			
MTM Job Number: Resource ID: Part ID:	S-04344-F		Quantity Inspect Quantity Accept Quantity Reject	Test Results:  Quantity Inspected: 1  Quantity Accepted: 1  Quantity Rejected: 0  Run Hours: 0.0						
Customer Inspection Plan: Test Step: Revision: Material Test Number:	N/A N/A		MTM Spec N	Inspection Criteria: Customer Specification: ASME CODE ARTICLE 6, SECTION V MTM Spec Number: Acceptance Standard: AWS D1.6, SECT. 6.29.1						
Magnification Used:	n <b>Methods Used:</b> 10X AMBIENT / FLASHLIGH	łΤ								
Filler Material Certs PQR/WPS WPQ Joint Preparation Fit-up Pre-Weld Cleaning	Pre-Weld Inspection     Acc     Rej     N/A     In-Production       Base Material Certs:     []     []     [x]     Proper Fill       Filler Material Certs:     []     []     [x]     Proper Fill       PQR/WPS:     []     []     [x]     Shieldin       WPQ:     []     []     [x]     Welder Condition       Joint Preparation:     []     []     [x]       Fit-up:     []     []     [x]       Pre-Weld Cleaning:     []     []     [x]       Equip Condition/Calibr:     []     []     [x]     I					Post-Weld Inspection Welds Properly Completed Weld Surface Weld Dimension Weld Contour Post-Weld Cleaning Distortion of Par	d: [x] s: [x] s: [x] s: [x] s: [x]	Rej         N/A           []         []           []         []           []         []           []         [x]           []         [x]		
			Inspection Require	ments:						
100 % of all access	sible surfaces [ ] Jo	int Preps	[] Root Pass	[]B	ack Gouge	e [x] Cover Pass	[] Other			
Notes: Visual inspection performed drawing and specification re		Find no. 5 (P	ort extension tube) to	o Find no.6	(Conflat fla	ange) weld. Welds acceptabl	e per custo	mer		
This is to certify that the pieceshown.	es specified have been	inspected in		e specification	ons	Ching II Hengley	WS C 1 IN LEARTH OTOGOR			

Page: 121 Date: 04/15/04 User ID: LONAKER

Quality Assurance Documentation for Part ID: SE212-003P-3 - Item: 231

Workorder: 64880/1-0 Sub:19 Op:20

	D	rawing ID: SE121-002P Rev: 0	INSPECTION INSTRUCTIONS			I	INSPECTED BY				
SHEET	ZONE	CHARACTERISTIC	GAGE/EQUIP	BY	SAMPL	SER#	SER# DATA/REMARKS		VERFD	AUDIT	
*				QA		J-1152	20-30	522			A
		32 Micro Surface Finish							İ		ĺ
(10)		(Interior)						02-25-0			Ĺ
*				QA		J-1165	LESS THAN 1.2	522			A
İ	İ	1.2 Max Magnetic Permeability			j j				j	İ	İ
(20)		(Flange To Tube)						02-25-0			

VJRB0065

T,C.I. Corp.

Print on: 11/01/2001

E:WITR\VJRB\VJRB0065.BMP

Market Market Control of the Control of the Control of the Control of the Control of the Control of the Control of the Control of the Control of the Control of the Control of the Control of the Control of the Control of the Control of the Control of the Control of the Control of the Control of the Control of the Control of the Control of the Control of the Control of the Control of the Control of the Control of the Control of the Control of the Control of the Control of the Control of the Control of the Control of the Control of the Control of the Control of the Control of the Control of the Control of the Control of the Control of the Control of the Control of the Control of the Control of the Control of the Control of the Control of the Control of the Control of the Control of the Control of the Control of the Control of the Control of the Control of the Control of the Control of the Control of the Control of the Control of the Control of the Control of the Control of the Control of the Control of the Control of the Control of the Control of the Control of the Control of the Control of the Control of the Control of the Control of the Control of the Control of the Control of the Control of the Control of the Control of the Control of the Control of the Control of the Control of the Control of the Control of the Control of the Control of the Control of the Control of the Control of the Control of the Control of the Control of the Control of the Control of the Control of the Control of the Control of the Control of the Control of the Control of the Control of the Control of the Control of the Control of the Control of the Control of the Control of the Control of the Control of the Control of the Control of the Control of the Control of the Control of the Control of the Control of the Control of the Control of the Control of the Control of the Control of the Control of the Control of the Control of the Control of the Control of the Control of the Control of the Control of the Control of the Control of the Control

Page: 1

Heat#:13207

Control of the Control of the Control of the Control of the Control of the Control of the Control of the Control of the Control of the Control of the Control of the Control of the Control of the Control of the Control of the Control of the Control of the Control of the Control of the Control of the Control of the Control of the Control of the Control of the Control of the Control of the Control of the Control of the Control of the Control of the Control of the Control of the Control of the Control of the Control of the Control of the Control of the Control of the Control of the Control of the Control of the Control of the Control of the Control of the Control of the Control of the Control of the Control of the Control of the Control of the Control of the Control of the Control of the Control of the Control of the Control of the Control of the Control of the Control of the Control of the Control of the Control of the Control of the Control of the Control of the Control of the Control of the Control of the Control of the Control of the Control of the Control of the Control of the Control of the Control of the Control of the Control of the Control of the Control of the Control of the Control of the Control of the Control of the Control of the Control of the Control of the Control of the Control of the Control of the Control of the Control of the Control of the Control of the Control of the Control of the Control of the Control of the Control of the Control of the Control of the Control of the Control of the Control of the Control of the Control of the Control of the Control of the Control of the Contro

Coil#:BO8501008

VIRALI IMPOEXPOLITO.

10, IMPERIAL CHAMBERS, 1 ST FLOOR. WILSON ROAD, BALLARD ESTATE, MERNISAL, 400 058. (INDIA)

#### TEST CERTIFICATE

CUSTOMER

.

FIDELITY STAINLESS LTD. 7075 FIR TREE DRIVE, MISSISSAUGA. ONTARIO, LSS 157, CANADA.

ORDER NO. P00248

PACKING LIST NO. MP/10143A

INSPECTION NO. DATED IMP/10143/3

08/08/2001

BUNDLE NO.

42422,42832,43037,43039.

GRADE:

316/316L

DESCRIPTION STAINLESS STEEL BRIGHT GARS

62962 RB

SIZE (NCHES)			SHAPE	TÇ	X ZRANCE	LEN	GTH .		PIECE	8	WEIGHT (LBS)	
34,			MORNO	AS	FITM AHB4	12° R	Æ.		32	1	6489	
:		·			CHEMI	CAL ANAL	,YSIA		<u> </u>			
HEAT NO.	1320	17				·			•			
c	<b>M</b> C1	5i.	ė	2	W4	CF	Ko	Cit	M	Ço		4
0.025	1.330	0.400	0.020	0.038	10.220	16.870	2.060	0.480	0.046	0.200		

THEFT	RESULT
1601	LESAL!

YELD FORT PROOF STRESS	TENSILE STRENGTH	ELONGATION	REDUCTION OF AREA	HARCNESS
(KSI)	(KSI)	%		BHN
60	. 95	- 41	. 71	194

#### Specification :

MATERIAL CONFIRMS TO ASTM A278-BIA, ASTM A478-BTA, ASTM A484-BB, ASTM A262-BSA PRACTICE S. RMS 50. ASTM A193-67A, BOM CL1, ASTM A348-68 ASTM A163-66, AMS 5848J, AMS 5853E, ASME SA152-66ED, ASME SA476-66ED. QQ-9-783F, MIL-9-7730A AMZ, NACE MR-01-75-06 UNISH \$51600/831603, GRAW SIZE, 5 A9 PER ASTM E112-65.



#### Remarks:

MATERIAL IS FREE FROM MERCURY CONTAMINATION, MICROSTRUCTURE: FREE FROM CONTINUOUS CARBIDE NETWORK. MACROSTRUCTURE ; GOOD MINIMUM SOLUTION ANNEALING TEMPERATURE 1080C WATER QUENCHIED, FREE FROM WELD OR WELD REPAIR.

We harby certify that the insterial described above has been tested and complies with the terms of order/contract.

ORDER DATE 9

SPANCH INIPAS

WORKS INSPECTOR

RT03515644